

Content




In this section we define Naql platform and its objectives as well as an explanation of the different concepts and services offered by the platform.

Naql platform has several service categories: Vehicle Operating Card (VOC) services, Permits services, Transport Mean Services, Individual license services and fines & violations. In this section, the steps to obtain each service are explained in detail.

This section presents a series of frequently asked questions (FAQ) and answers about Naql platform and its services.





Naql Platform

Is a digital platform for the services of issuing VOCs, permits and licenses for all individuals and companies working in land transport activities, and it is one of the foundations of implementing the executive regulations of the new Land Transport Law to regulate the land transport sector in the Sultanate. To increase the efficiency of the platform, it has been linked to the systems of both Royal Oman Police and Invest Easy in the Ministry of Commerce and Industry to track and regulate the land transport details, drivers and the activities authorized for the companies.

Platform Objectives

Issuance of Vehicle Operating Cards (VOCs) for land transport means

Fast provision of services for users, and transitioning to a digital system in the issuance of permits and licenses



Preparing a database for institutes, trucks, buses, taxis and land transport users working in this sector

Following up on Land Transport Law compliance

Platform Services



Activity Permit/Vehicle Permit



The Ministry grants permits and renewal of land transport activities through Invest Easy

Naql platform does not grant land transport activities permits or driving licenses to any means of land transports other than taxi driving licenses.



Vehicle Operating Card (VOC)

Vehicle Details Activity Owner

VOC contains all the details related to the vehicle including owner of vehicle, plate number, chassis number and the activity authorized for that specific vehicle.

December 1st, 2019, the VOC will be implemented and all commercial vehicle owners, whether individuals or companies, will be required to obtain a VOC from Naql platform.





Land Transport Vehicles

Cargo Transportation Means

Chemical and hazardous materials transport trucks

Oil and gas transportation trucks

Ambulance Transport (Commercial Ambulance)

Vehicles for transporting and selling of water resources

Trucking of waste

Trucking of goods and equipment (Scheduled - non-scheduled)

Sewage transportation tankers

Vehicles for goods transportation (Rented with or without driver)

Vehicles for towing vehicles

Vehicles for transporting and selling of drinkable and nonpotable water

Vehicles for transporting and shipping of vehicles

Trucking of scrap

Trucking of cooking gas cylinders



Land Transport Vehicles

Passenger Transportation Means

Taxis

Scheduled transportation of passengers by bus (Tourism Transportation)

Scheduled transportation of passengers by bus (International)

Scheduled transportation of passengers by bus (intercity)

Scheduled transportation of passengers by bus (within cities)

Unscheduled transportation of passengers

Rental of transportation means without driver

Students' transportation (Schools – Colleges – Universities)

Transportation of pilgrims and Umra pilgrims

Guided transportation means using smart applications

Permits

Permits for Exceptional Loads

Temporary permit to allow heavy vehicles to transport exceptional loads after confirming vehicle readiness and axial dimensions, type of goods transported, and the route used to transport the goods, the application is verified by the Ministry of Commerce and the Royal Oman Police.

Foreign vehicle permits to transport goods between two cities

■ Temporary permit to allow foreign vehicles to transport cargo within the Sultanate for a specified period.

Postpone of Exceptional Load Transportation Permit

After obtaining the special cargo permit, the user can modify the date of the cargo transport by requesting the amendment of the permit date, and it is approved by the Royal Oman Police.

Foreign vehicle permits to stay more than 7 days in the Sultanate

 Temporary permit to allow foreign vehicles to extend their stay in the Sultanate for more than seven (7) days.



Taxi License

A license issued by the Ministry of Transport to practice the taxi activity. Individuals can obtain an activity license from Naql platform and the license is issued only after verifying the application:

- Request to register a taxi plate number
- Request to transfer a taxi plate number

Taxi License

Request to register a taxi plate number

Approval for registering a taxi plate is an electronic approval granted by the Ministry of Transport through the platform to complete the procedures for registering a taxi in the vehicle registration system of the Royal Oman Police. This service allows individuals who have not previously practiced the taxi activity to obtain the taxi license by attaching the required documents and hence verifying whether they fulfill the conditions stated in the executive regulations of the Land Transport Law. The Ministry will verify as well through the records attached the vehicle fitness for practicing taxi activity, like the vehicle's model and the engine capacity.

The Vehicle Operating Card that will be issued to the applicant after the successful registration of the taxi vehicle in ROP Vehicle Registration System is considered as a license for the individual to practice the taxi activity. Individuals wishing to engage in the activity will have to attach the following documents:

- A salary certificate that does not exceed three months from the date of its issuance from the individual
 workplace for the workers in the government sector, or the registration statement at the General
 Authority for Social Insurance for the workers in the private sector, or status of a job seeker issued
 from the Ministry of Labour.
- Copy of Vehicle ownership or customs card, or the vehicle registration papers from a vehicle agency.
- A copy of a non-sentenced certificate from ROP.
- A copy of the contract with taxi services operator (MWASALAT or Marhaba), if the vehicle is not orange and white type of taxi.

Integrated with ROP system, Naql Platform will verify that the applicant meets the age requirements as well to grant the taxi license.

Request to transfer a taxi plate number

Request to transfer taxi plate number is an electronic approval granted by the Ministry of Transport through the platform to complete the procedures for registering a taxi in the vehicle registration system of the Royal Oman Police. This service allows individuals to transfer the benefit number or an existing taxi plate number or a taxi vehicle operating card to a new beneficiary. The Owner will be requested to attach the required documents to verify whether the new beneficiary fulfills the conditions stated in the executive regulations of the Land Transport Law. The Ministry will verify as well through the records attached the vehicle fitness for practicing taxi activity, like the vehicle's model and the engine capacity.

The Vehicle Operating Card that will be issued to the new beneficiary after the successful registration of the taxi vehicle in ROP Vehicle Registration System is considered as a license for the individual to practice the taxi activity. The following document will be requested from the applicants about the new beneficiary:

- A salary certificate that does not exceed three months from the date of its issuance from the
 individual workplace for the workers in the government sector, or the registration statement at the
 General Authority for Social Insurance for the workers in the private sector, or status of a job seeker
 issued from the Ministry of Labour.
- Vehicle ownership or customs card, or the vehicle registration papers from a vehicle agency.
- A copy of a non-sentenced certificate from ROP. A copy of the contract with taxi services operator (MWASALAT or Marhaba), if the vehicle is not orange and white type of taxi.

Integrated with ROP system, Naql Platform will verify that the applicant meets the age requirements as well to grant the taxi license.

Naql Services Providers

Naql Platform Website www.naql.om



Sanad Service Centers





Oman Post Offices

Payment of service fees will be done electronically through the electronic payment gateway by entering the beneficiary's bank account details; however, the user will have to pay an additional fee for obtaining the service from Sanad Service Centers or from Oman Post offices. Service fees range from (1) one to (3.5) three and a half Rials.



Platform Services



Issuing New VOC

Re-issue VOC

Modify VOC

Renew VOC

Naql Platform

Vehicle Operating Card

Withdraw VOC

Remove Withdrawal

Cancel VOC

Remove Suspension

Transfer Ownership

Issue Transport Permit

Permits

Foreign

Issue Permit for

for Exceptional Load Load Transport Permit Postpone Exceptional

Taxi Licenses

Transport Mean Services

Violations Fines &

Processes Followed on Nagl Platform

Validation

The user enters his / her vehicle data and validates it before proceeding to the next step.



Send Request

After checking the data entered, the user shall submit the service request.

3





Some services require prior approval, and some are automatically approved.





Some services require a fee in order to complete the application and get the service.





The user can upload the payment receipt and confirm the completion of the order.

Browsing

Site Main Menu

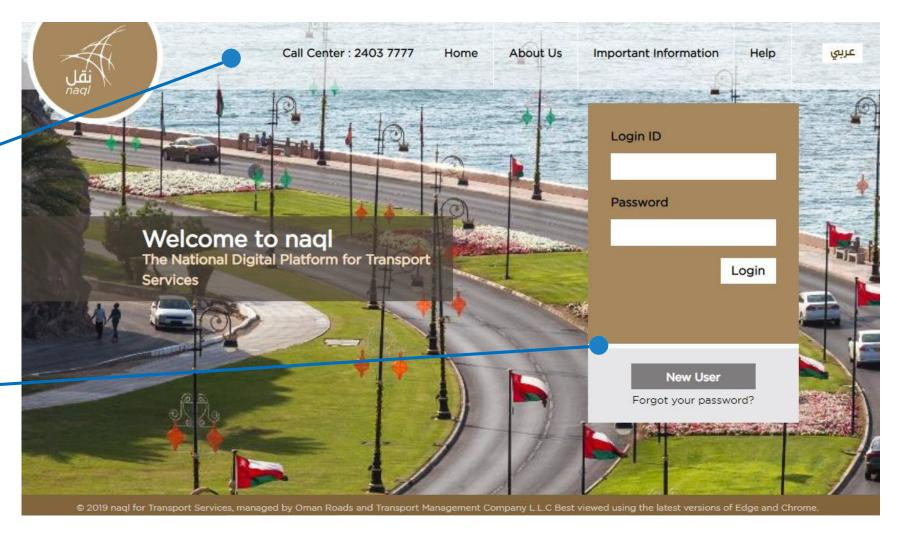
Login ID/ New User

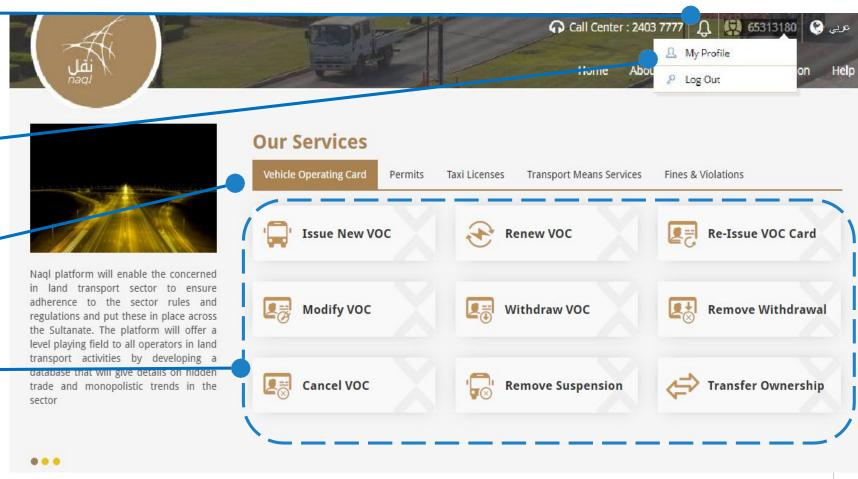
Notifications

User Profile

Service Tab

Services

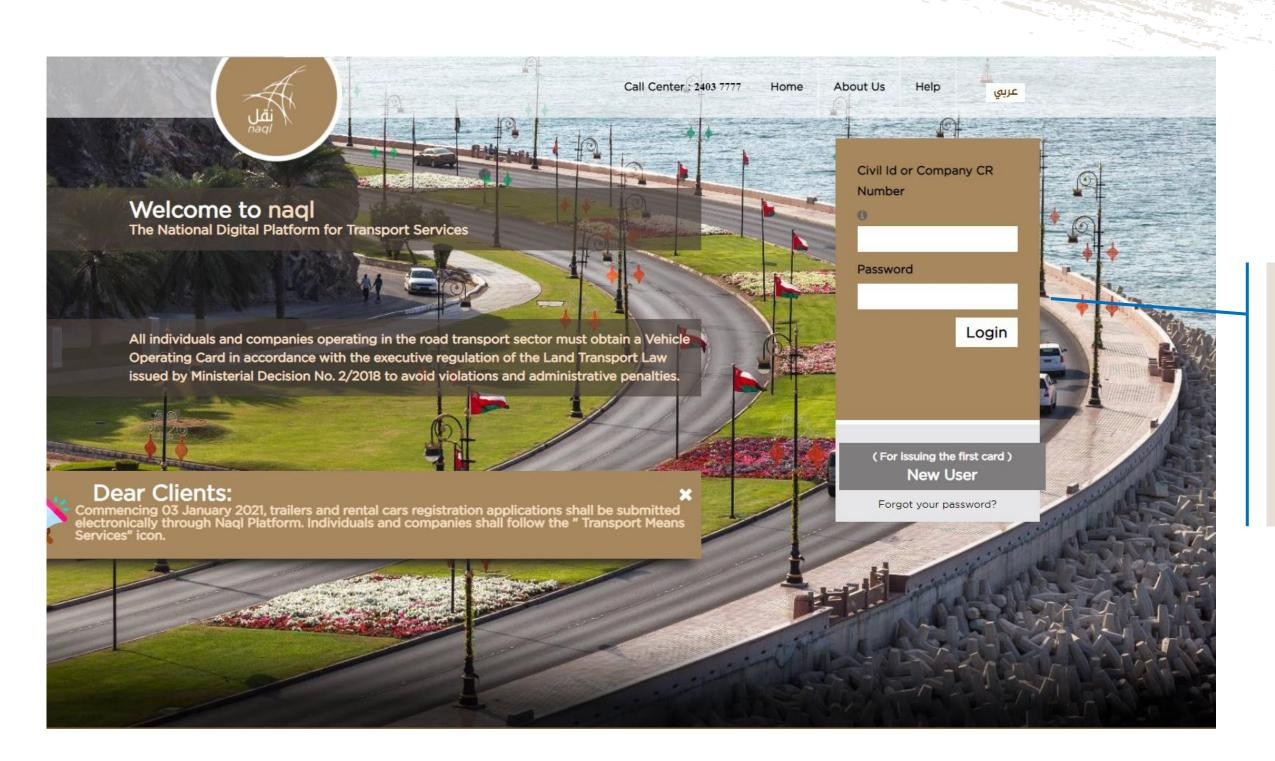




Issue New VOC

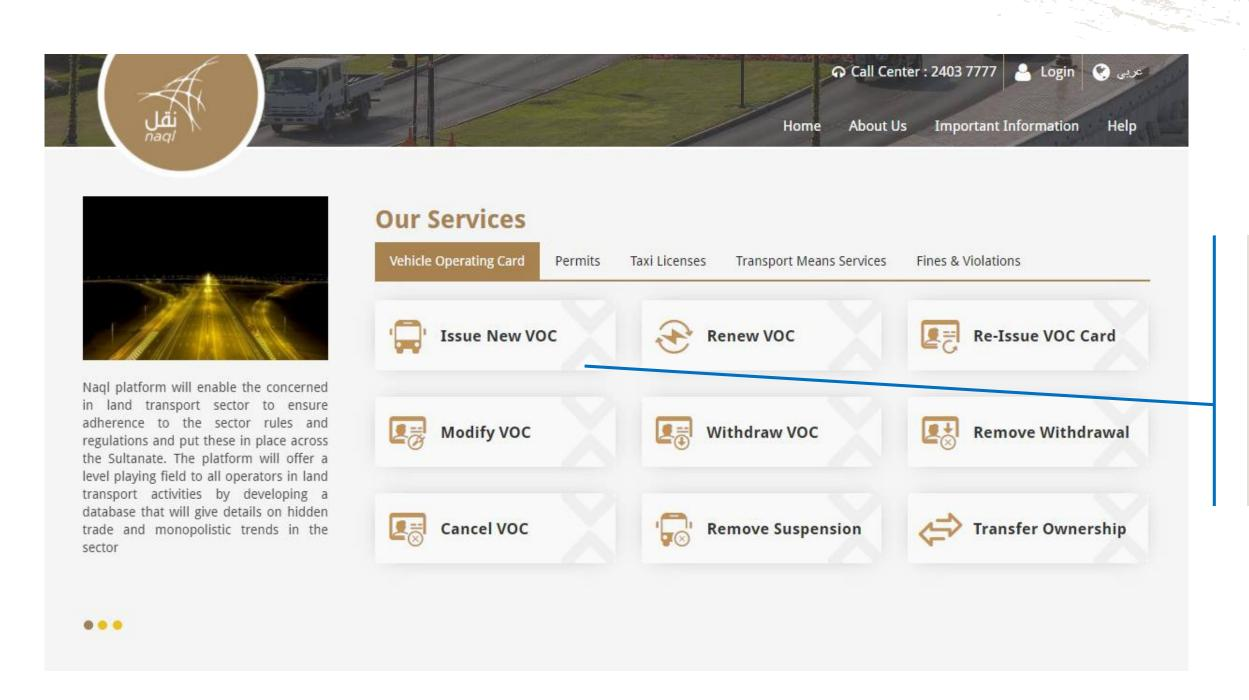
■ Issue a Vehicle Operating Card (VOC) to practice commercial activity for both individuals and companies.

(1) Issue New VOC



- When issuing a VOC, you must enter the login ID (Civil / CR number) if you are already registered in the platform.
- If you are a new user, you must click on the "New User" button

(2) Issue New VOC



- Card issuance process will be through "Vehicle Operating Card" service tab.
- Click on "Issue New VOC" to start the process of creating a new account and issuing a new VOC.

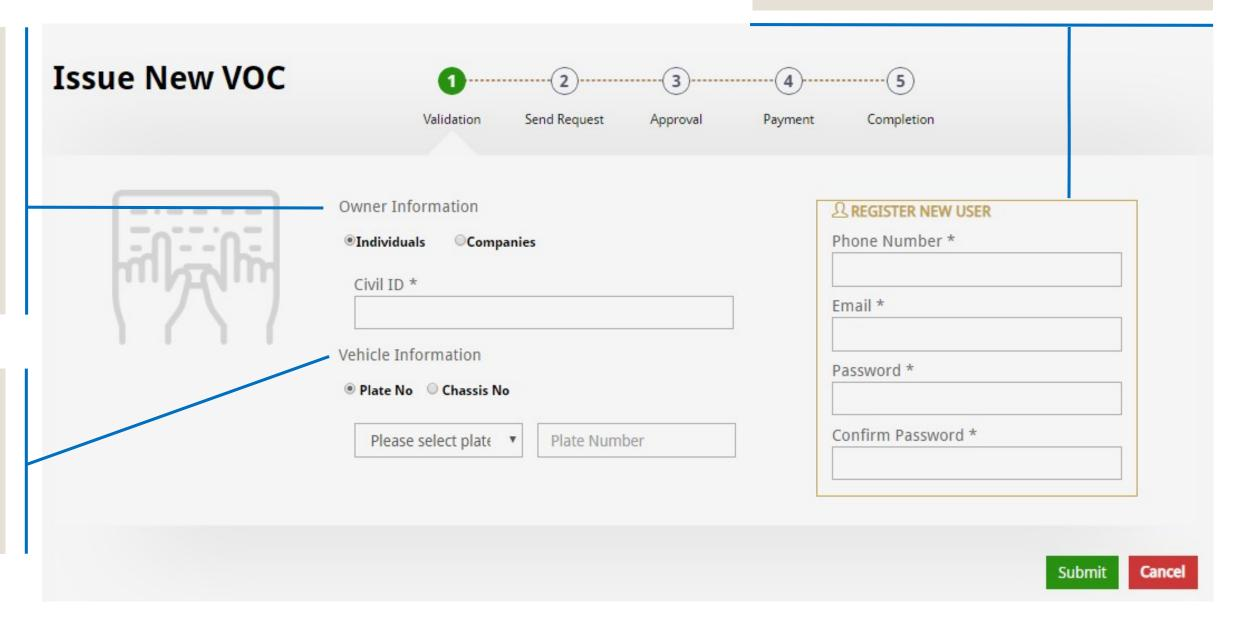
(3) Issue New VOC

Here the user's personal information is entered in order to create a new account on the platform

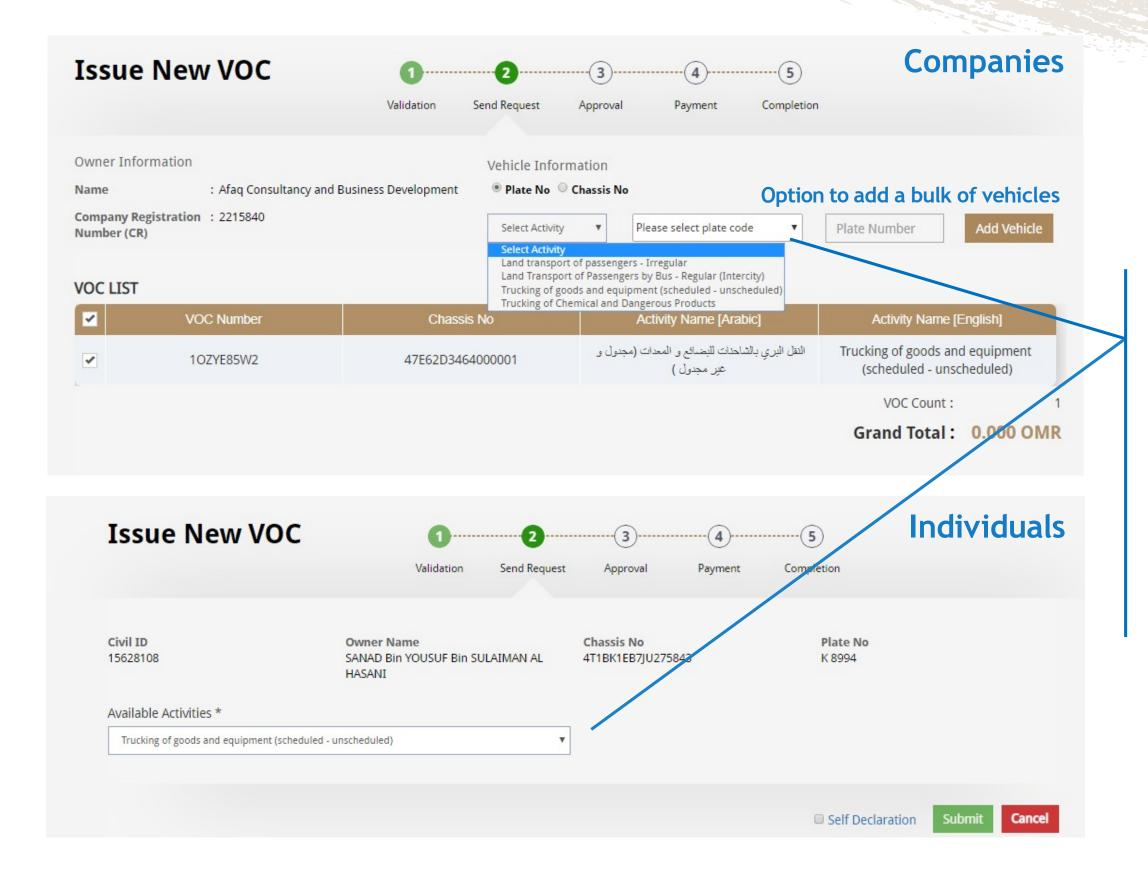
When entering owner's information:

- If an individual, choose "Individuals" option and enter your civil ID
- If it is for a company/institute account, choose "Companies" option and enter the CR number

When entering vehicle information, the user is required to enter either the plate number and code or the chassis number.

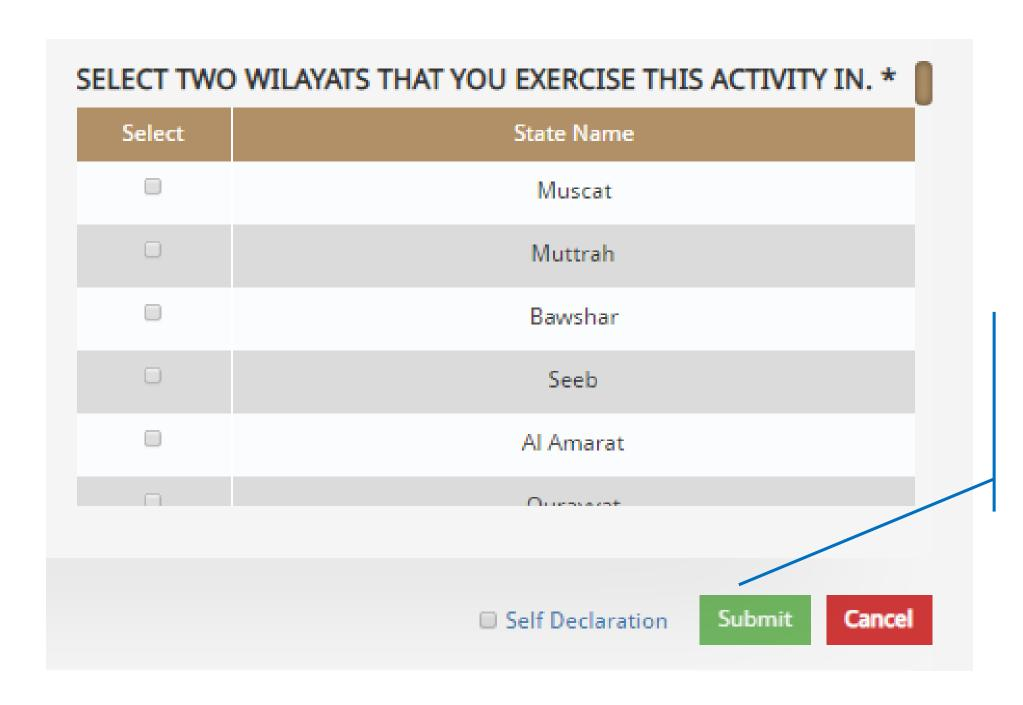


(4) Issue New VOC



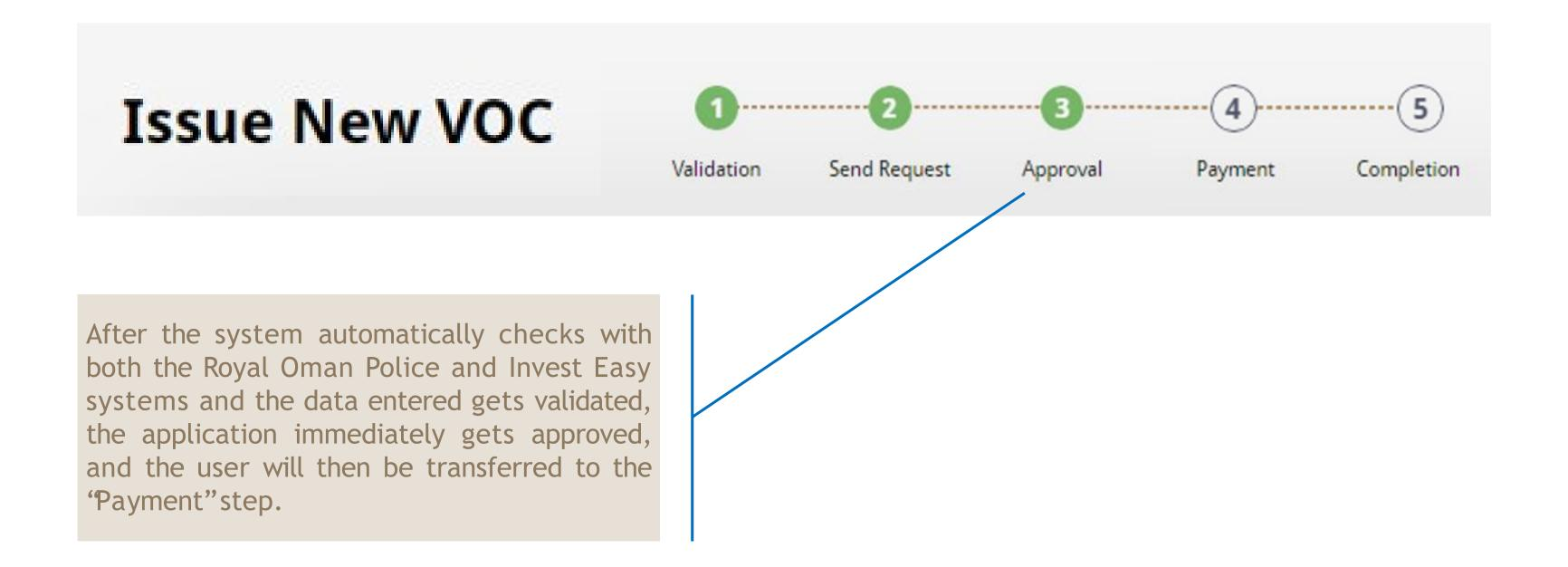
- Before submitting a service application, the user must select from the activities available depending on the type of his vehicle, and the Wilayat that the user wishes to exercise his activity in.
- Available activities differ for the company owners to those of the individuals. Companies have several activities to choose from depending on the type of vehicle and the activity authorized for it, and it is checked and verified through the integration with "Invest Easy" systems

(5) Issue New VOC



Once the activity and Wilayat are selected, and the information entered is checked, the user must click on the "Submit" button after reading and agreeing to the "Self Declaration"

(6) Issue New VOC



(7) Issue New VOC



To pay for the card issuance, the "Payment gateway" screen will appear to the user and it is required to enter his credit card details, and an OTP number will be sent to his mobile device. The user must type the OTP code sent to him in the payment gateway screen and press the "Proceed" button

(8) Issue New VOC

After paying the fees, the process of issuing a new VOC is now completed, and this screen appears summarizing all the information associated with the user and his vehicle and the process of issuing the card.

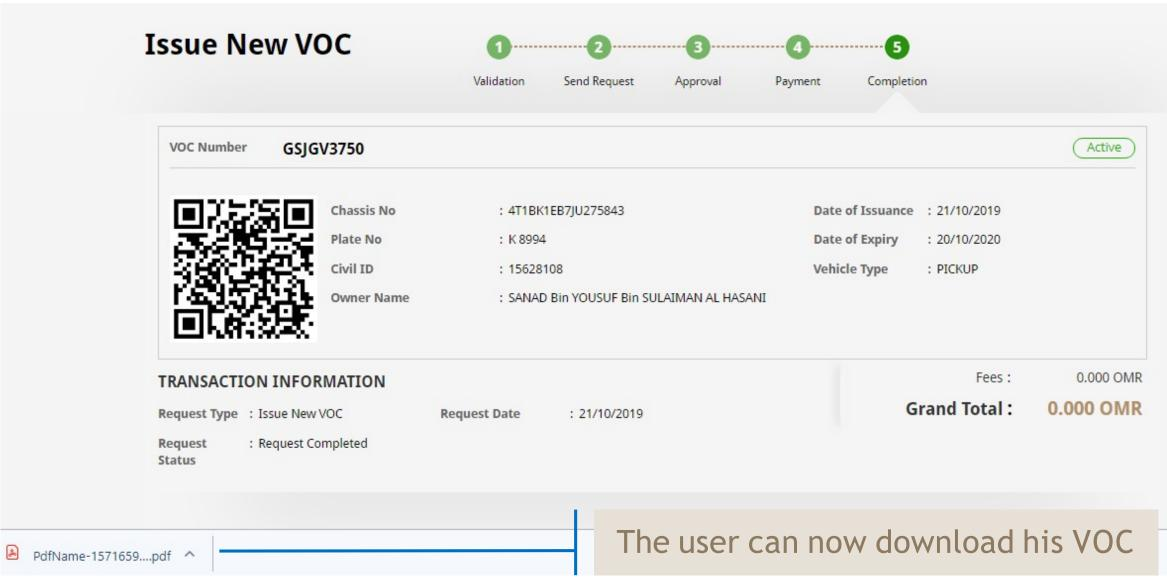




Plate No :	3335	رقم اللوحة :
Chassis No :	FCC7F640E4000000	رقم القاعدة / الشاصي :
		2,000
axi operation	4 لحصول على ترخيص للتشاط قي	عدد الركاب : يارات الاجرة



(9) Issue New VOC



سلطنة عمان وَزارَةِ النَقَّكُكُ دائرة النقل البري

FQR9R2PJ8:

رقم الطلب

رقم إذن الدفع

: تم الدفع

إذن الدفع

21/10/2019:

التاريخ

15628108:

رقم السجل

: إصدار بطاقة جديدة

نوع المعاملة

: سند بن يوسف بن سليمان الحسني

اسم المنشأة

21/10/2019:

تاريخ احتساب الرسوم

المبلغ المستحق ر.ع	غرامات التاخير ر.ع	الرسوم ر.ع	رقم البطاقة	الإجراء
0.000	0.000	0.000	GSJGV3750	إصدار بطاقة جديدة

المبلغ الإجمالي 0.000 ر.ع

ملاحظات

في حالة العدول أو إلغاء الطلب بعد إتمام عم<mark>ل</mark>ية دفع الرسوم، فلن يتم استرجاع مبلغ الرسوم

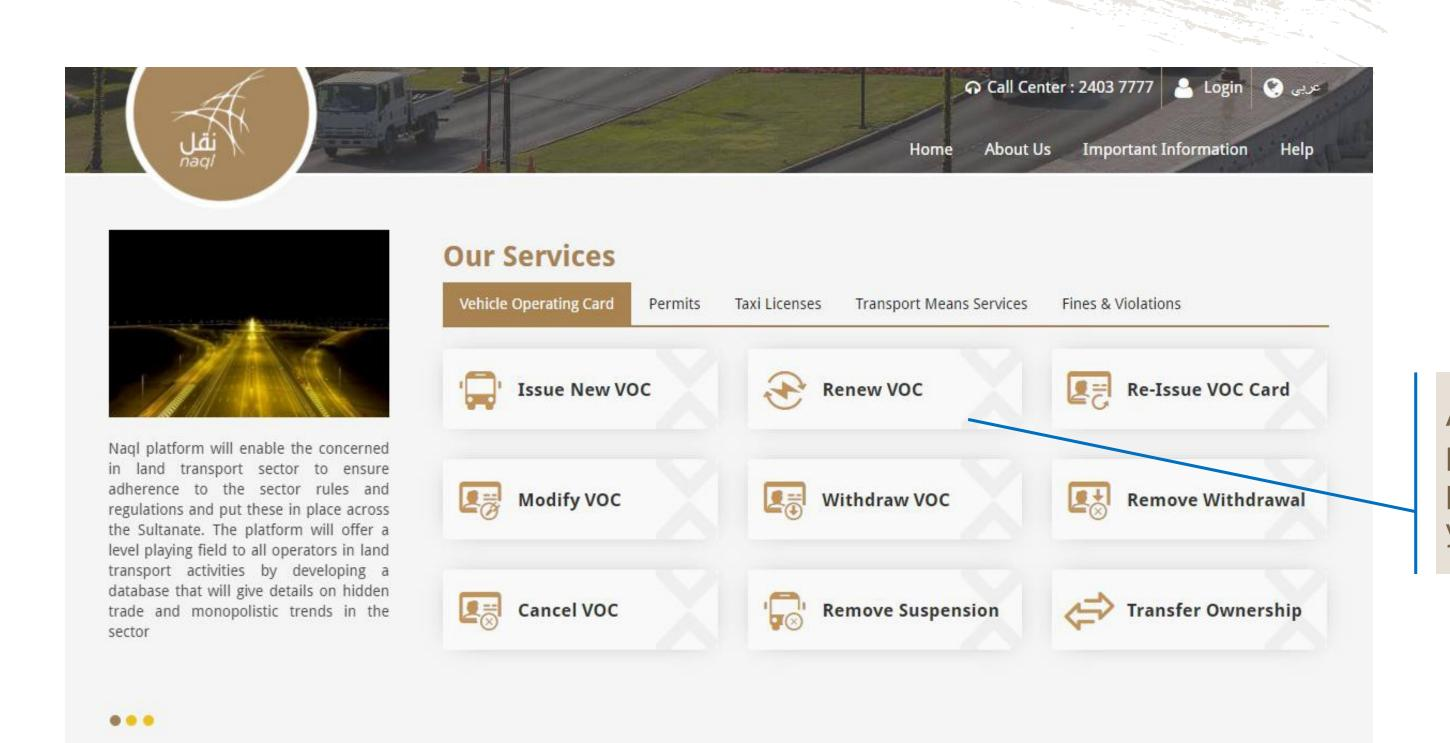
طباعة

The user can also print the payment receipt

Renew VOC

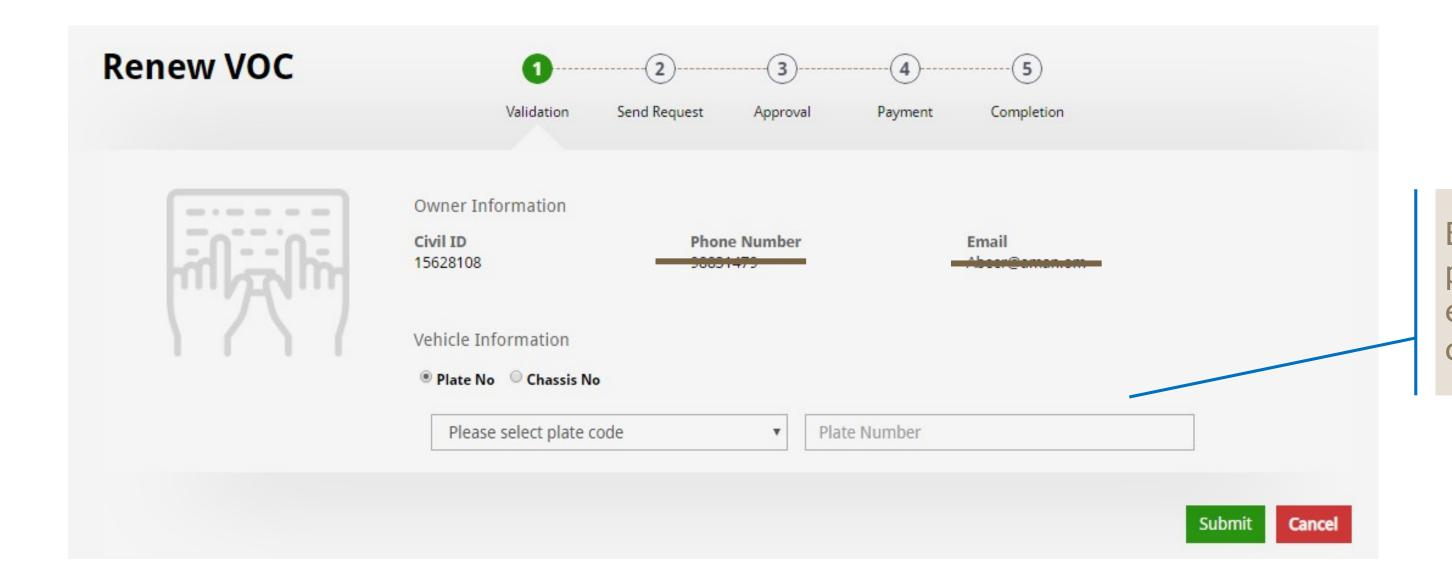
■ This service allows users to renew the VOC in order to maintain their vehicle's activity active. It is available only 30 days prior to expiry date.

(1) Renew VOC



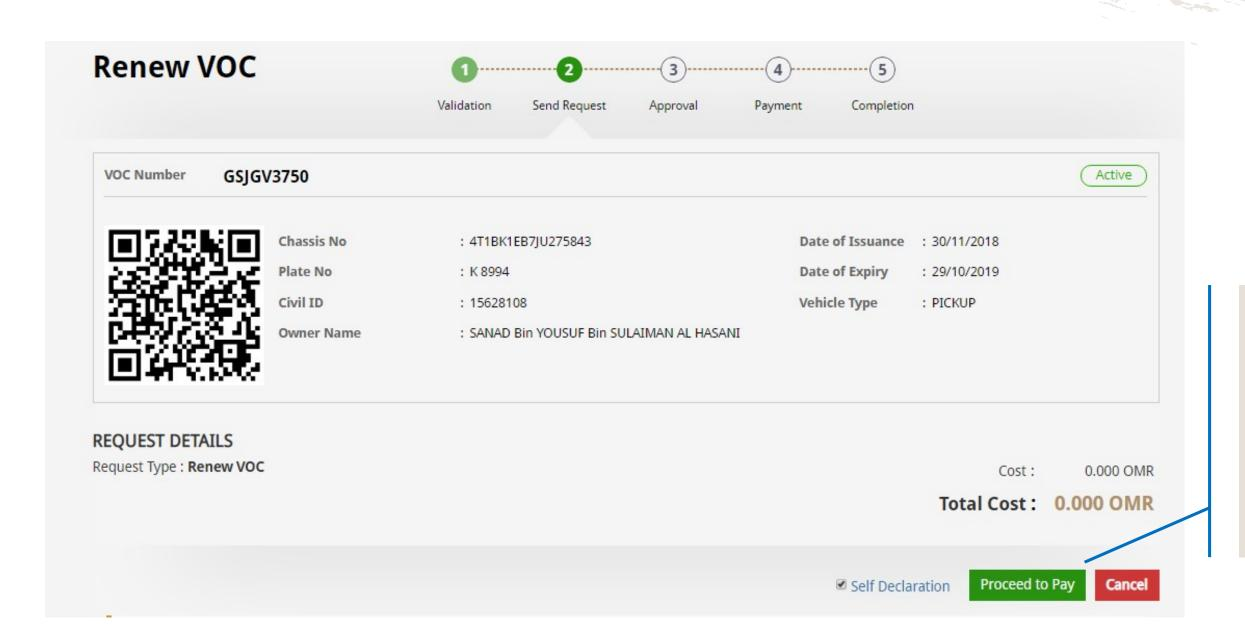
After logging in to the platform by your login ID and password, click here to renew your VOC.

(2) Renew VOC



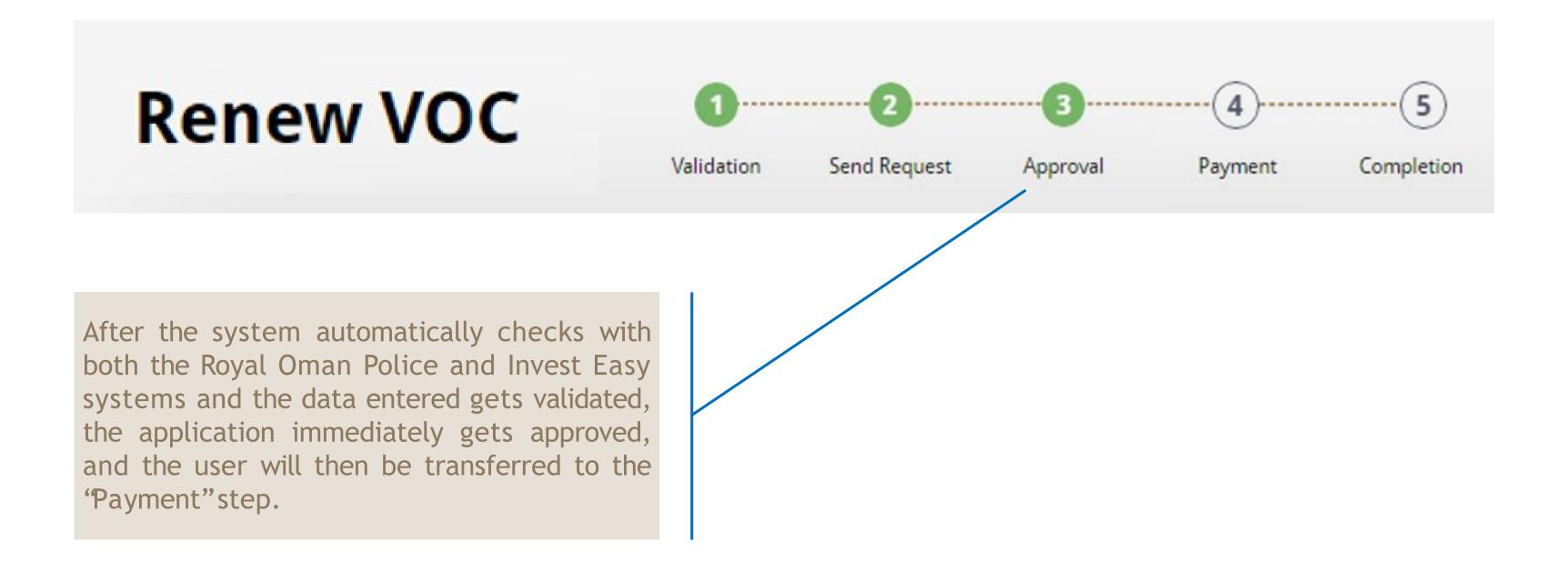
Before proceeding with any process, the user must first enter the plate number and code/ chassis number

(3) Renew VOC



- Before moving to the payment step, the user should first check the information in the shown screen.
- To continue, click on "Proceed to Pay" button after you have read and agreed to the "Self Declaration"

(4) Renew VOC

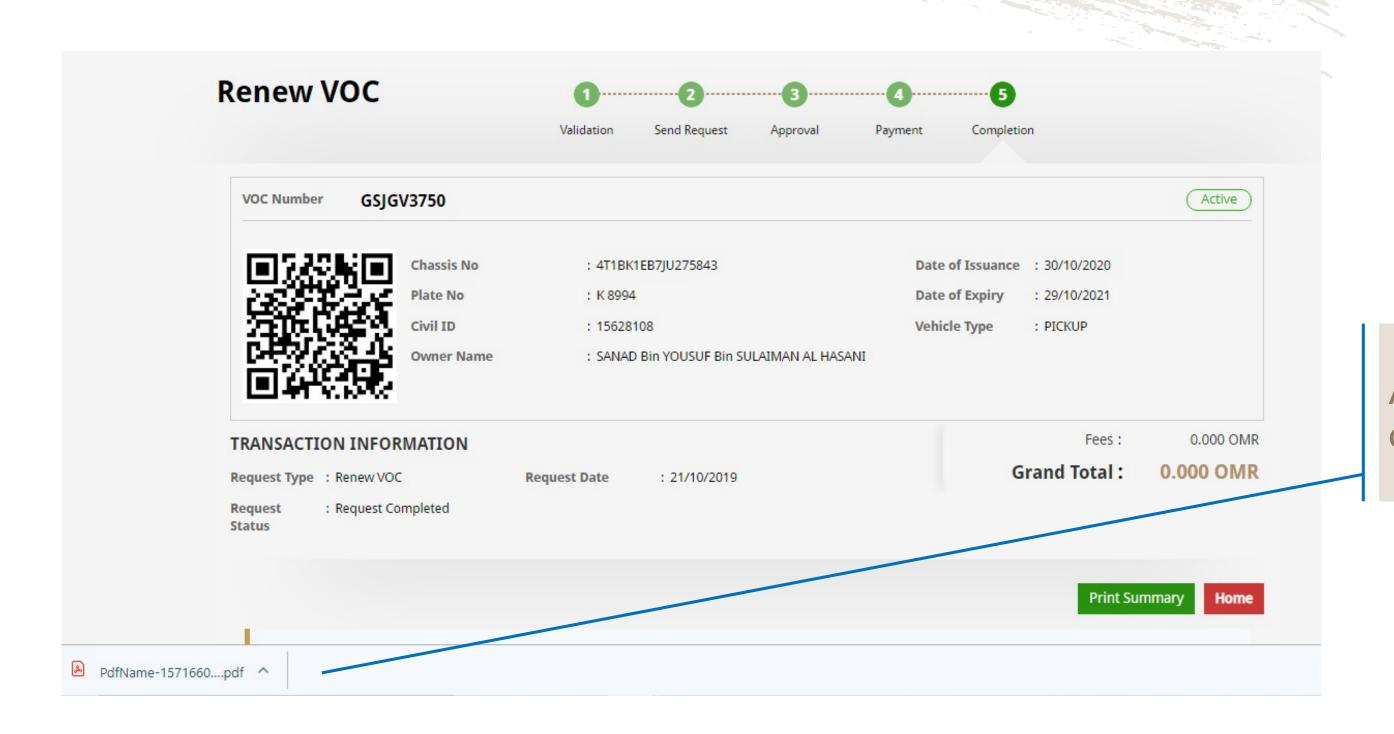


(5) Renew VOC

nstitution/ Merchant التاجر/المؤسسة	MINISTRY OF TRANSPO
Website الموقع الالكتروز	https://naql.om
- Amount - Omani Riyals المبلغ - ريال عماؤ	OMR 30.000
Track ID رقم التعقب	637072729037028881
Payment Card Info	ormation بيانات بطاقة الدفع
Debit Card Number رقم البطاقة	
Valid Thru - Expiry Date صالحة لغاية / تاريخ انتهاء الصلاحية	MM ▼ YYYY ▼
Cardholder Name اسم حامل البطاقة	
Card Secure Code (CVV/CVC) الرمز الأمني للبطاقة	
Proceed - ~	لغاء - Cancel

To pay for card renewal, the "Payment gateway" screen will appear to the user and it is required to enter his credit card details, and an OTP number will be sent to his mobile device. The user must type the OTP code sent to him in the payment gateway screen and press the 'Proceed" button

(6) Renew VOC



After payment, the user can download his renewed VOC

(7) Renew VOC



سلطنة عمان فَرْارَةِ النَقَــُــُـٰنُ دائـرة النقل البـري

YGX3Q91M9:

رقم الطلب

رقم إذن الدفع

: تم الدفع

إذن الدفع

21/10/2019:

التاريخ

15628108:

رقم السجل

: تجديد بطاقة تشغيل

نوع المعاملة

: سند بن يوسف بن سليمان الحسنى

اسم المنشأة

21/10/2019:

تاريخ احتساب الرسوم

المبلغ المستحق ر.ع	غرامات التاخير ر.ع	الرسوم ر.ع	رقم البطاقة	الإجراء
0.000	0.000	0.000	GSJGV3750	تجديد بطاقة تشغيل

e.J 0.000

المبلغ الإجمالي

ملاحظات

في حالة العدول أو إلغاء الطلب بعد إتمام عملية دفع الرسوم، فلن يتم استرجاع مبلغ الرسوم

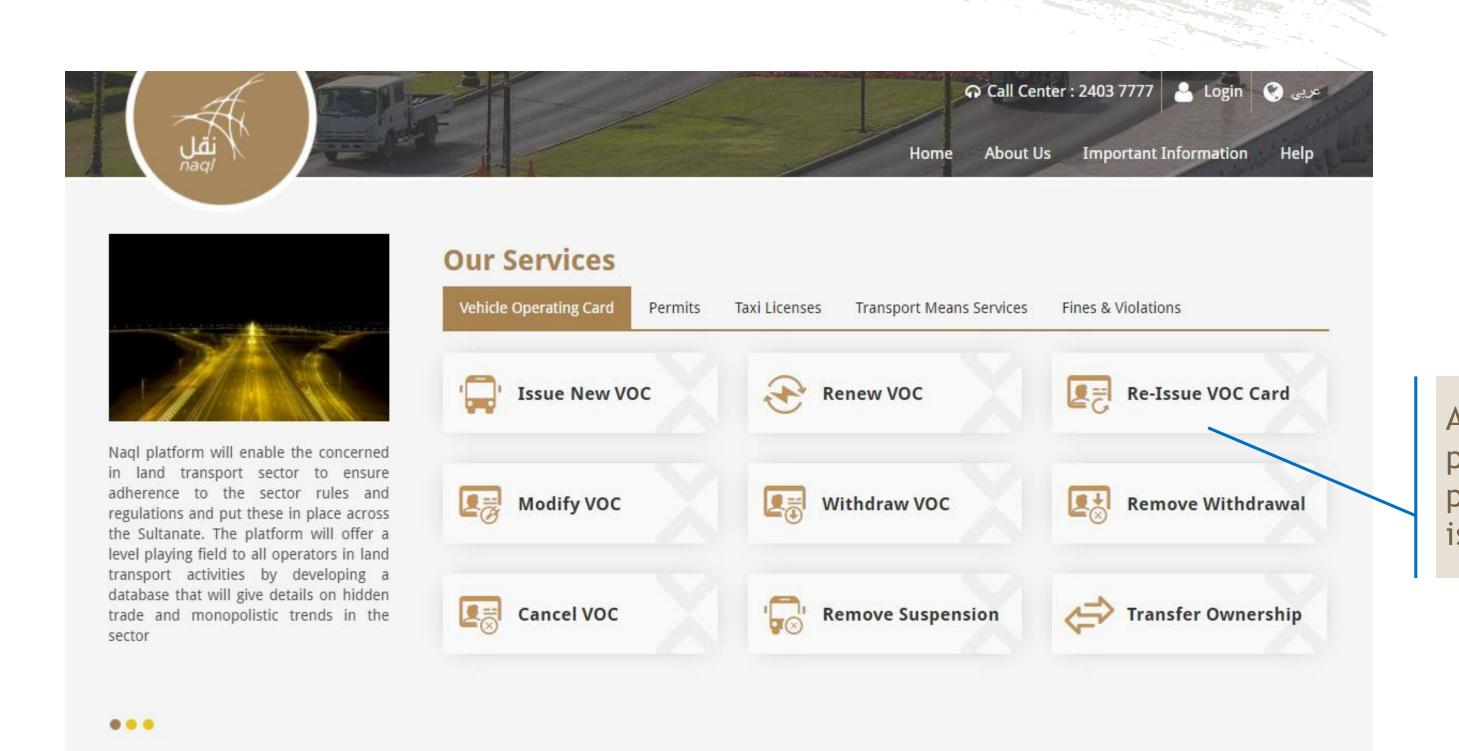
PRINT

The user can also print the payment receipt

Re-Issue VOC Card

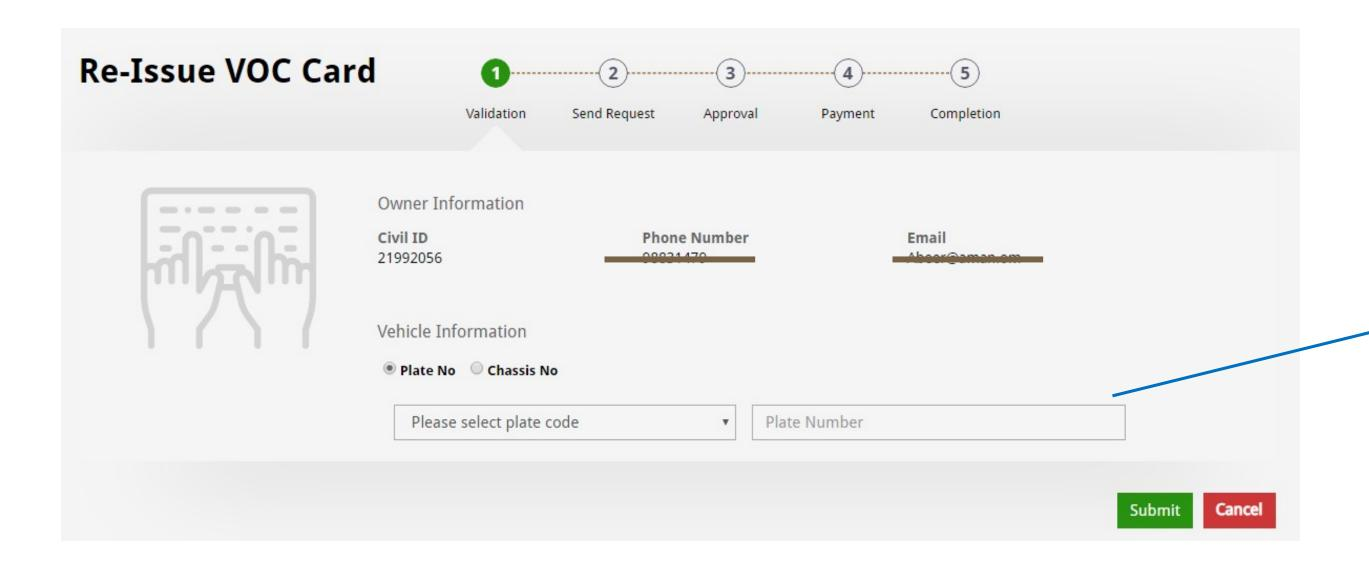
■ This service allow users to issue a new copy of their VOC card incase of losing or misplacing their current VOC.

(1) Re-Issue VOC Card



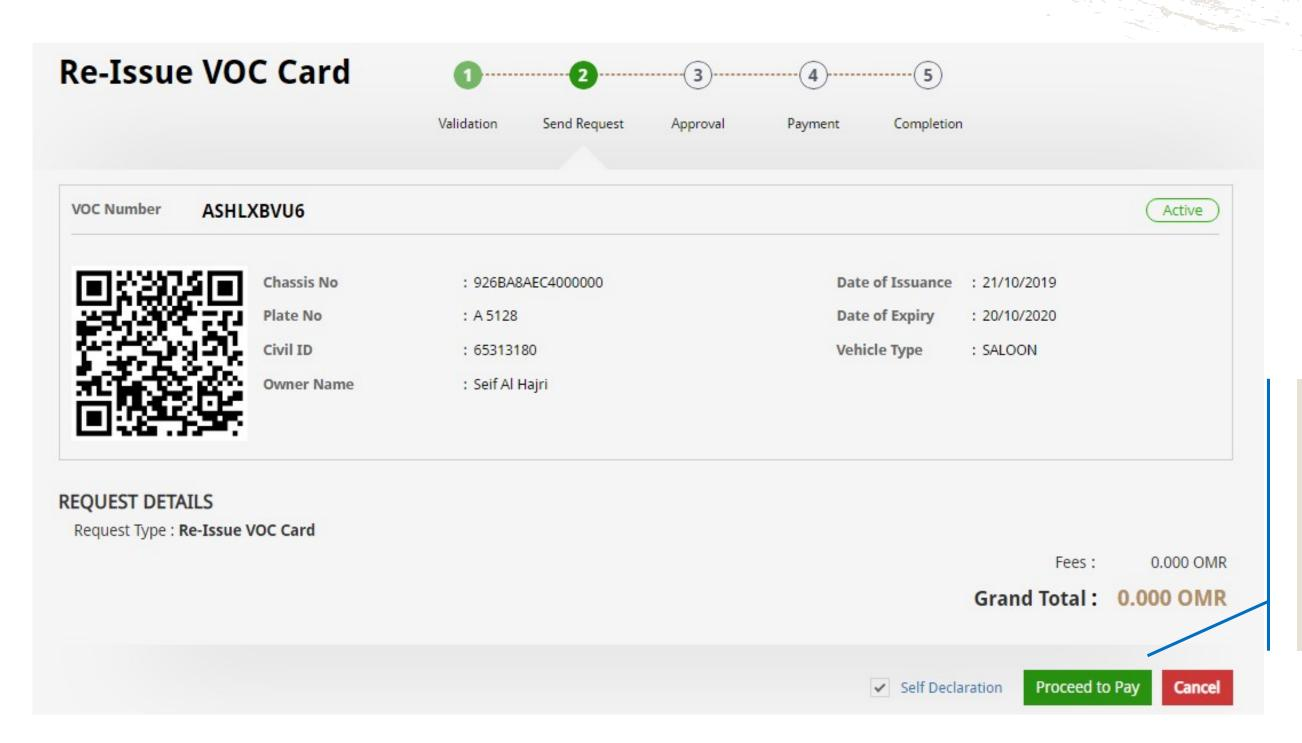
After logging in to the platform by your login ID and password, click here to Reissue VOC card

(2) Re-Issue VOC Card



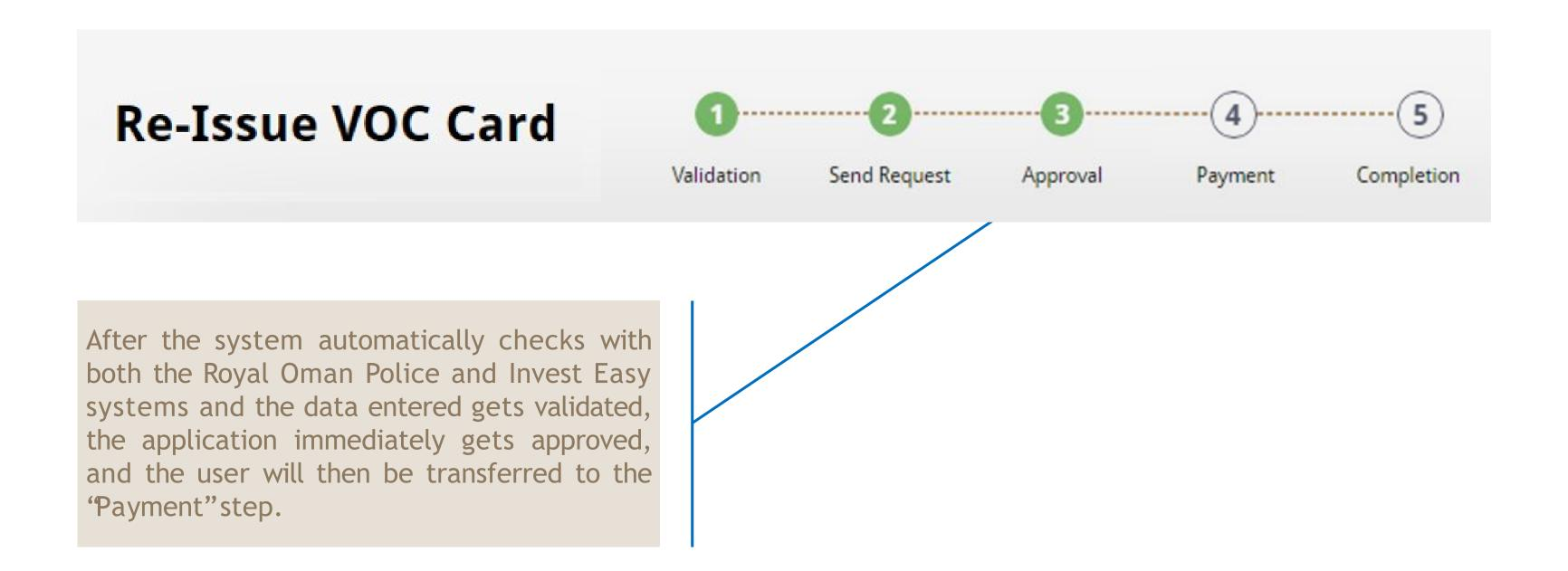
Before proceeding with any process, the user must first enter the plate number and code/ chassis number

(3) Re-Issue VOC Card



- Before moving to the payment step, the user should first check the information in the shown screen.
- To continue, click on "Proceed to Pay" button after you have read and agreed to the "Self Declaration"

(4) Re-Issue VOC Card

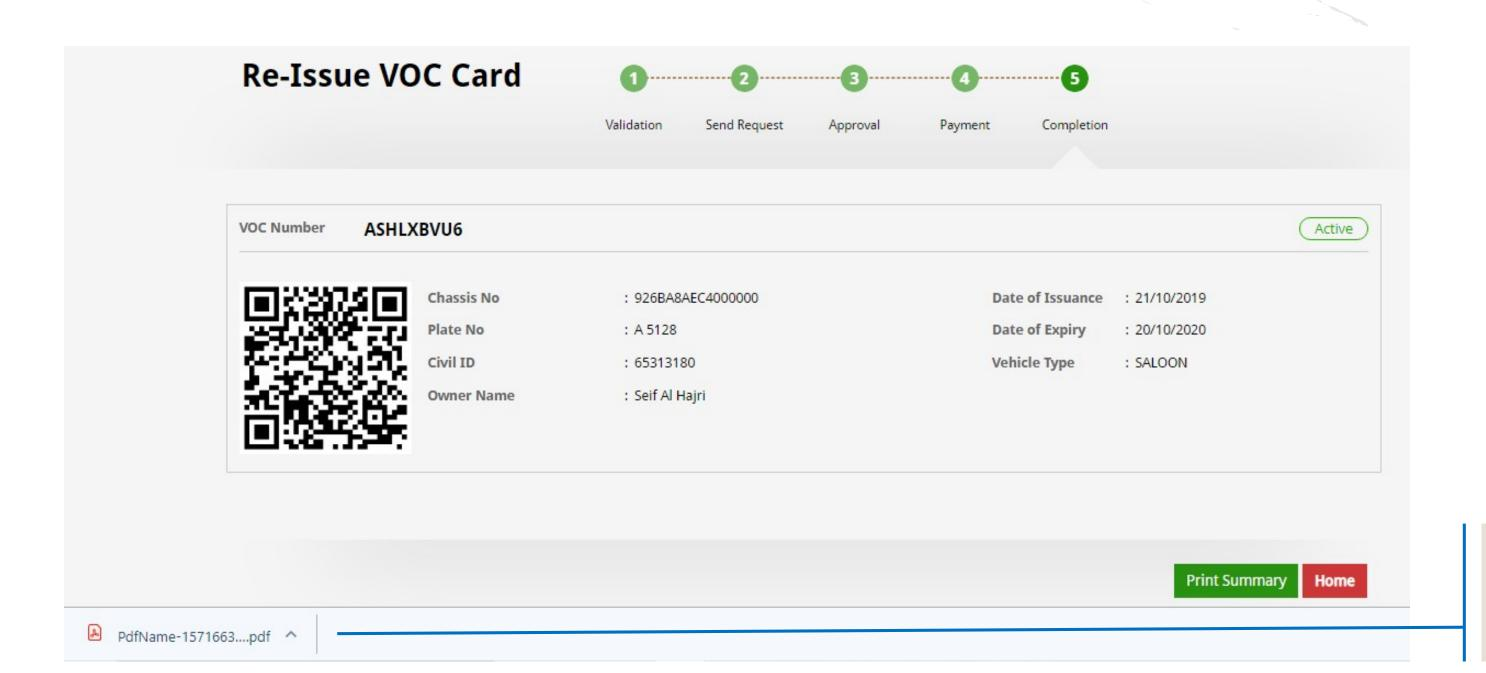


(5) Re-Issue VOC Card



To pay for re-issuance of VOC card, the "Payment gateway" screen will appear to the user and it is required to enter his credit card details, and an OTP number will be sent to his mobile device. The user must type the OTP code sent to him in the payment gateway screen and press the "Proceed" button

(6) Re-Issue VOC Card



After payment, the user can download his VOC

(7) Re-Issue VOC Card



سلطنة عمان وَزارَةِ النَّمَّ عَالَيُّ دائرة النقل البري

JILTSHODT :

رقم الطلب

:

رقم إذن الدفع

: تم الدفع

إذن الدفع

21/10/2019:

التاريخ

65313180 :

رقم السجل

اسم المنشأة

: طباعة بدل فاقد

نوع المعاملة

: سيف الهاجري

21/10/2019:

تاريخ احتساب الرسوم

المبلغ المستحق ر.ع	غرامات التاخير ر.ع	الرسوم ر.ع	رقم البطاقة	الإجراء
0.000	0.000	0.000	ASHLXBVU6	طباعة بدل فاقد

0.000 ر.ع

المبلغ الإجمالي

ملاحظات

في حالة العدول أو إلغاء الطلب بعد إتمام عم<mark>ل</mark>ية دفع الرسوم، فلن يتم استرجاع مبلغ الرسوم

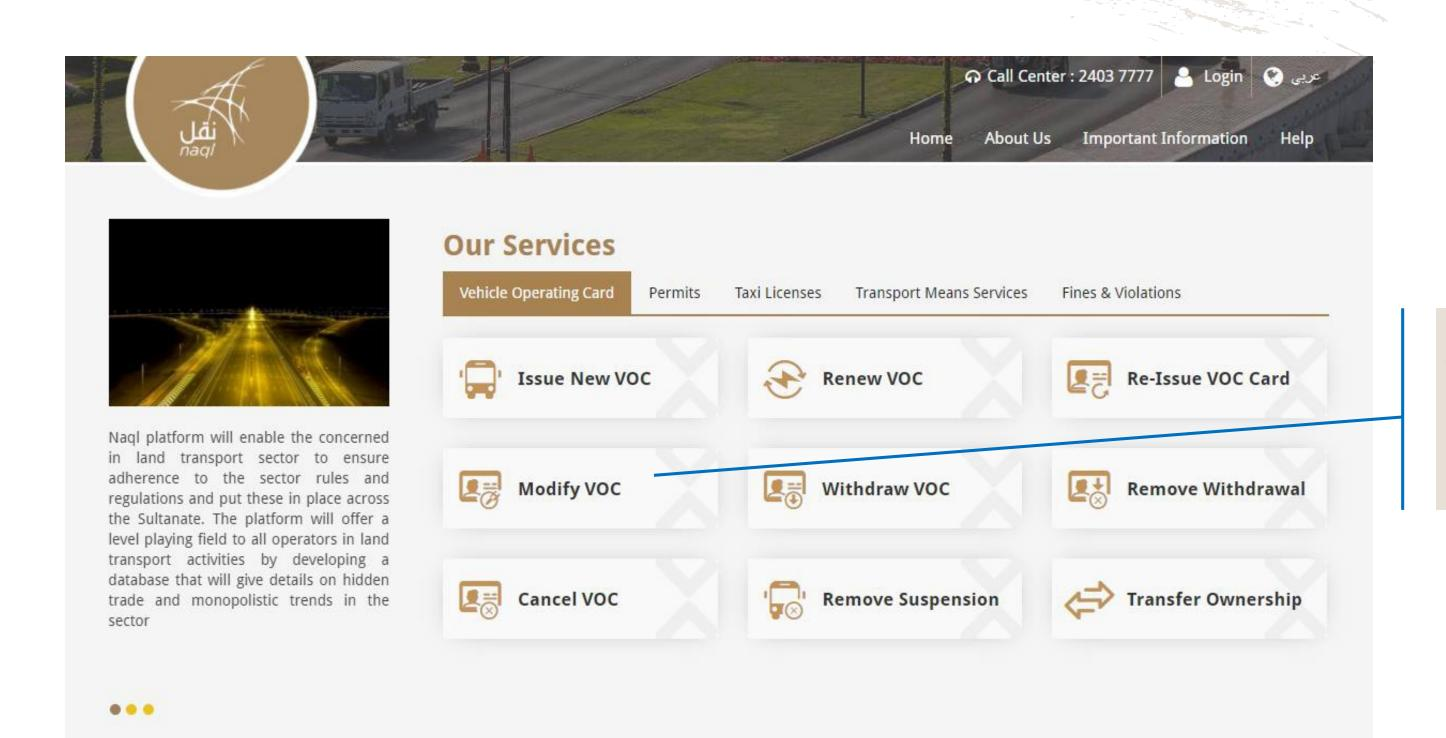
PRINT

The user can also print the payment receipt

Modify VOC

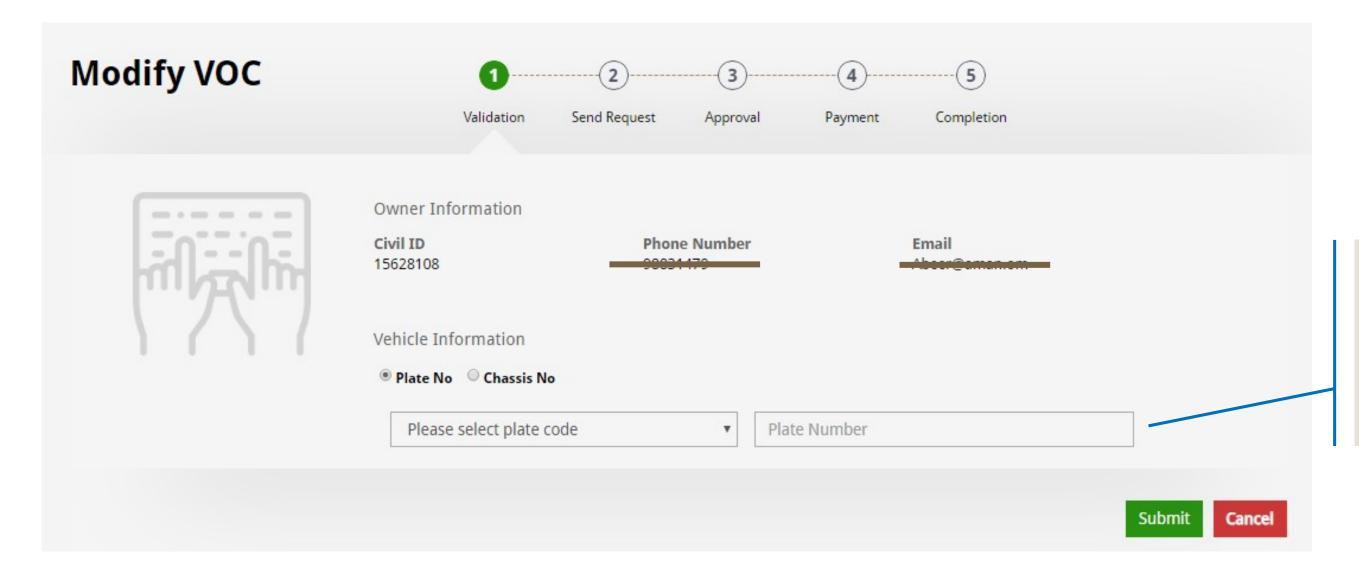
Users can modify and update VOC details, the authorized activities and the vehicle details.

(1) Modify VOC



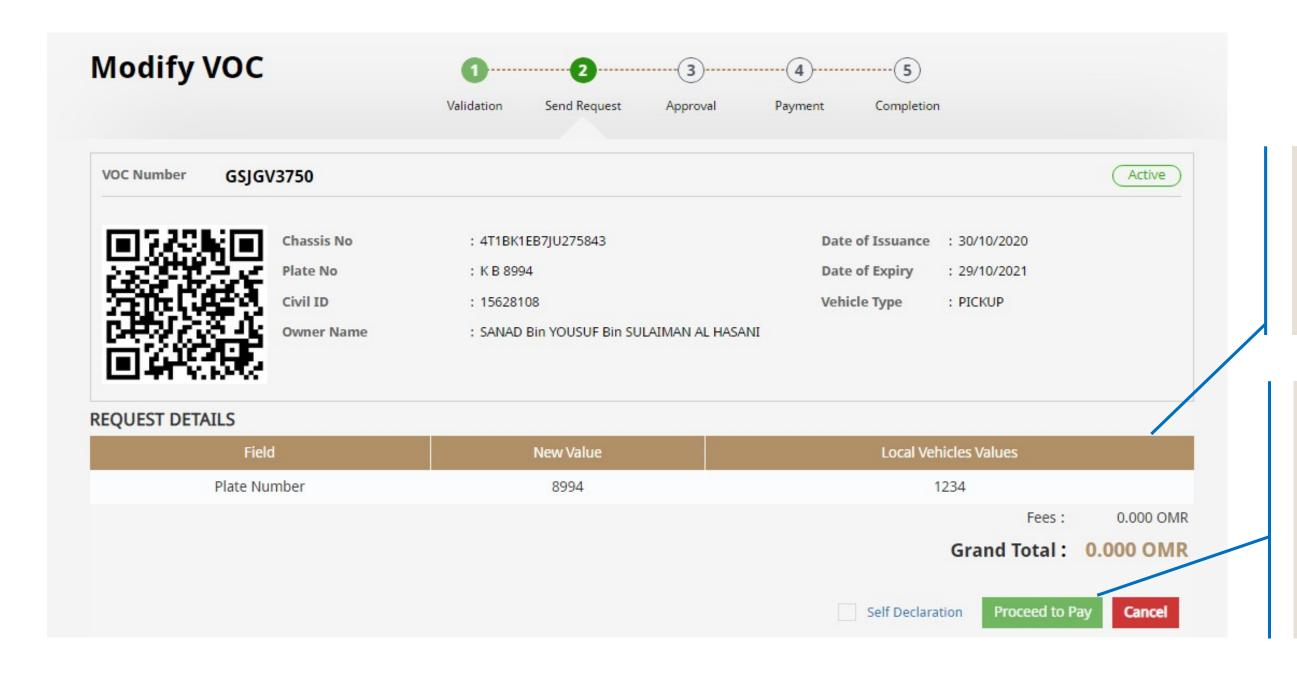
After logging in to the platform by your login ID and password, click here to modify VOC

(2) Modify VOC



Before proceeding with any process, the user must first enter the plate number and code/ chassis number

(3) Modify VOC



The user will be able to see the vehicle's old details, and the new (updated) data that was entered in the previous step.

Before moving to the payment step, the user should first check the information in the shown screen. To continue, click on "Proceed to Pay" button after you have read and agreed to the 'Self Declaration'

(4) Modify VOC





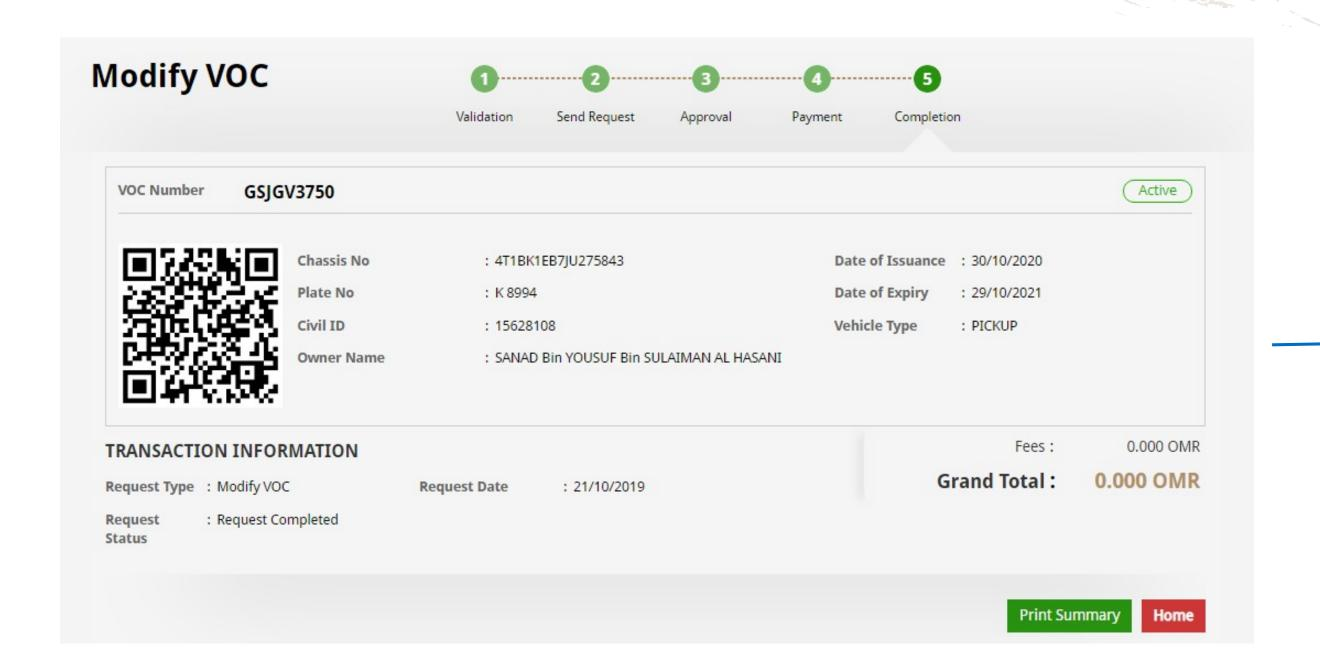
After the system automatically checks with both the Royal Oman Police and Invest Easy systems and the data entered gets validated, the application immediately gets approved, and the user will then be transferred to the "Payment" step.

(5) Modify VOC

Institution/ Merchant التاجر/المؤسسة	MINISTRY OF TRANSPO
Website الموقع الالكتروني	https://naql.om
Amount - Omani Riyals المبلغ - ريال عماني	OMR 30.000
Track ID رقم التعقب	637072729037028881
Payment Card Infor	mation بيانات بطاقة الدفع
Debit Card Number رقم البطاقة	
Valid Thru - Expiry Date صالحة لغاية / تاريخ انتهاء الصلاحية	MM ▼ YYYY ▼
Cardholder Name اسم حامل البطاقة	
Card Secure Code (CVV/CVC) الرمز الأمني للبطاقة	1101 ED (2)
العر - Proceed	Cancel - إلغاء

To pay for modifying VOC card, the "Payment gateway" screen will appear to the user and it is required to enter his credit card details, and an OTP number will be sent to his mobile device. The user must type the OTP code sent to him in the payment gateway screen and press the "Proceed" button

(6) Modify VOC



After payment is done, modifying VOC card process is completed and the user can check his new data on the shown screen.

711VIodify VOC



سلطنة عمان وَذَارَلَا النَقَــُــُــُنُ دائرة النقل البري

NRFQRMT67:

رقم الطلب

.

رقم إذن الدفع

: تم الدفع

إذن الدفع

21/10/2019 :

التاريخ

نوع المعاملة

15628108 :

رقم السجل

: تعديل بيانات بطاقة

: سند بن يوسف بن سليمان الحسنى

اسم المنشأة

21/10/2019:

تاريخ احتساب الرسوم

المبلغ المستحق ر.ع	غرامات التاخير ر.ع	الرسوم ر.ع	رقم البطاقة	الإجراء
0.000	0.000	0.000	GSJGV3750	تعديل بيانات بطاقة

E.J 0.000

المبلغ الإجمالي

ملاحظات

في حالة العدول أو إلغاء الطلب بعد إتمام عملية دفع الرسوم، فلن يتم استرجاع مبلغ الرسوم

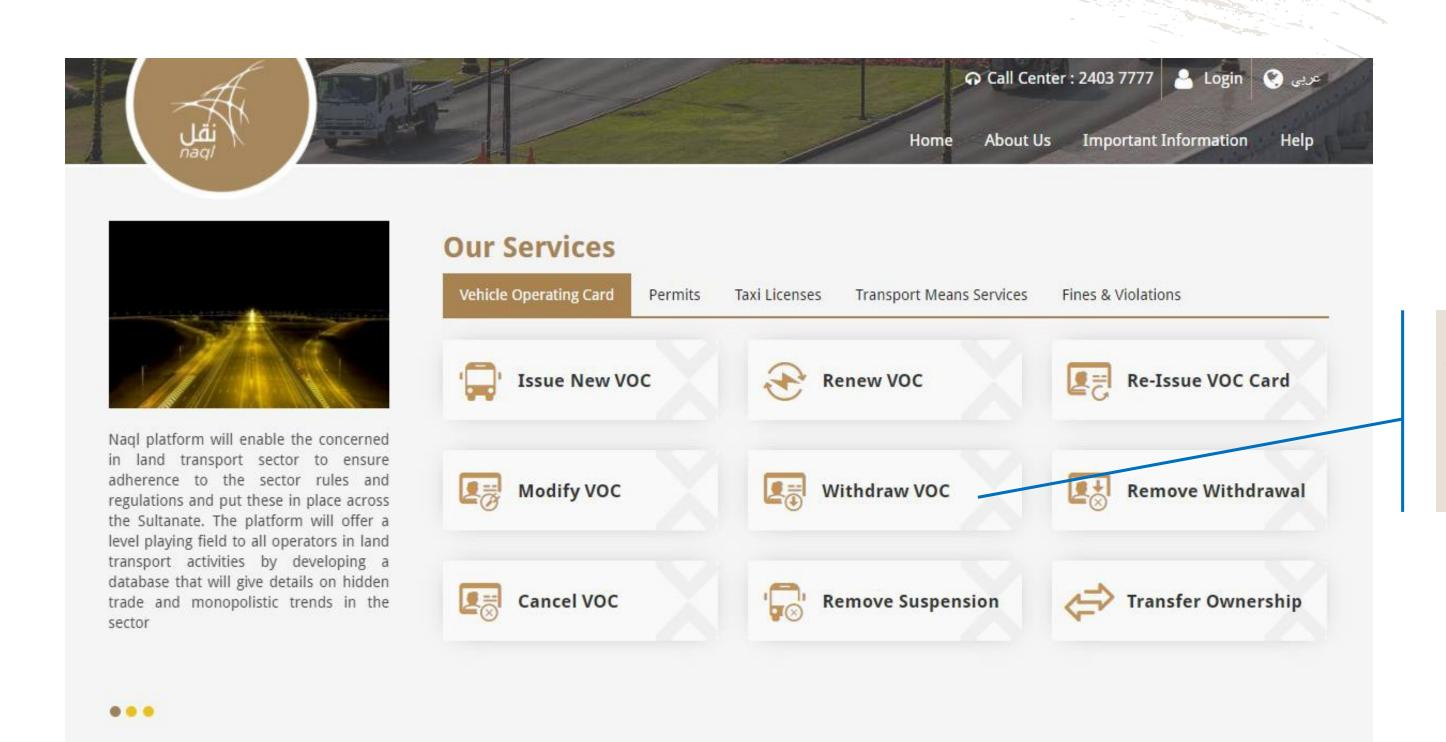
طباعة

The user can also print the payment receipt

Withdraw VOC

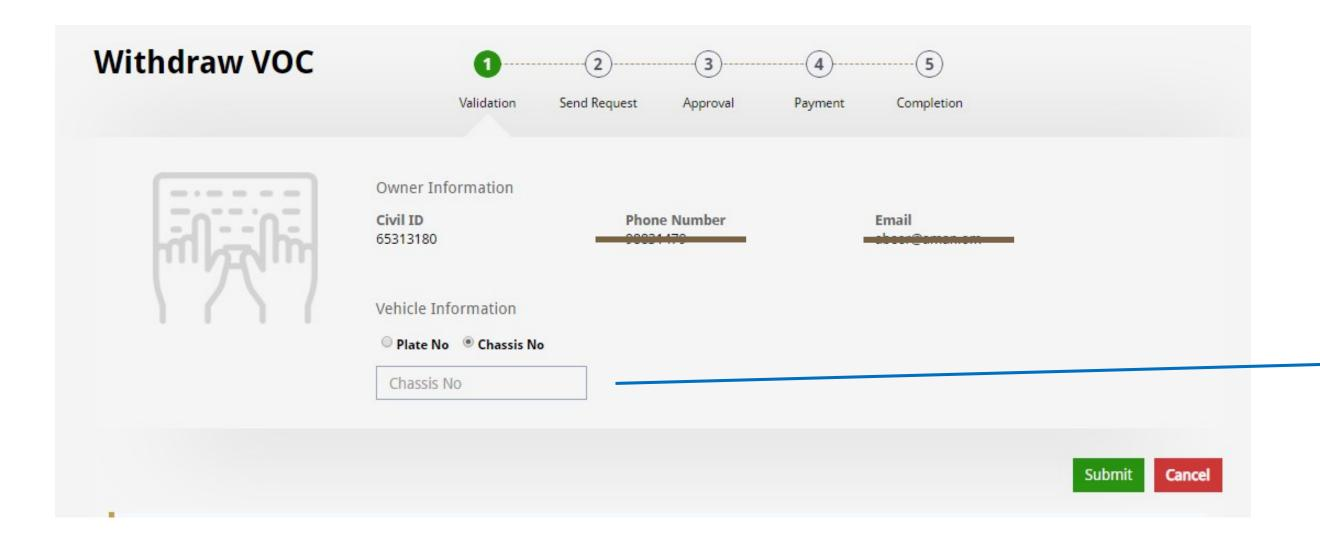
Users can suspend a VOC activity for a designated period of time.

(1) Withdraw V.C.E.



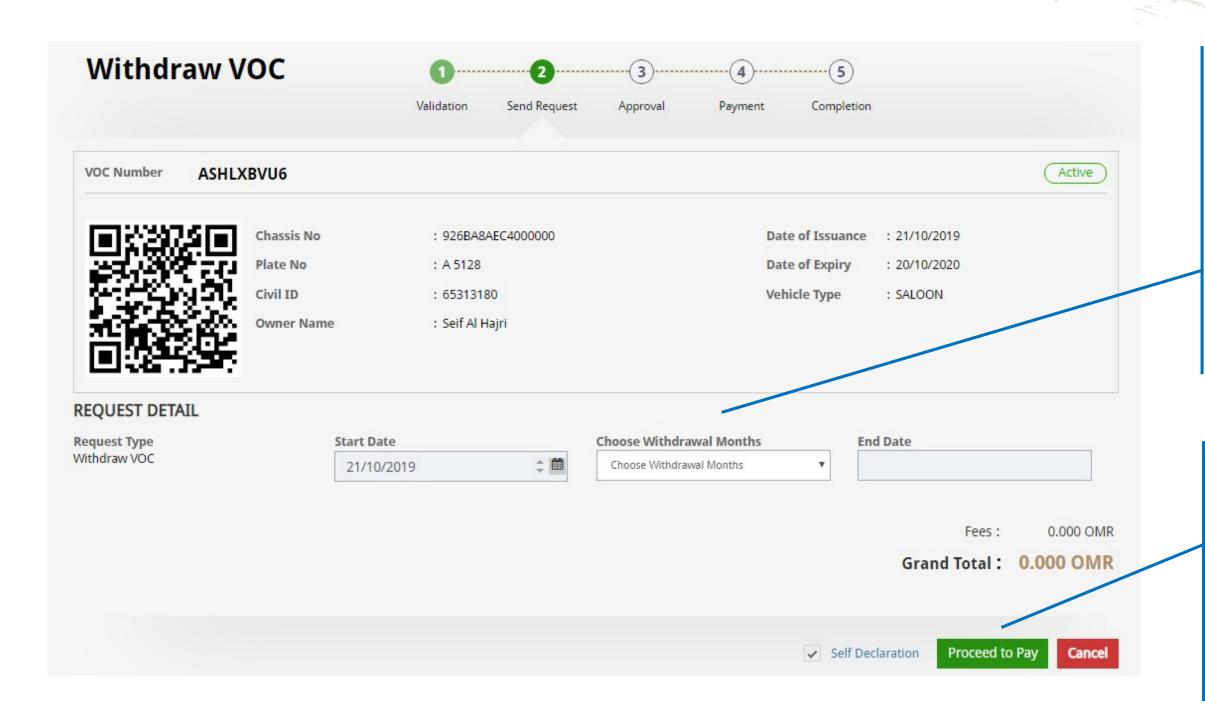
After logging in to the platform by your login ID and password, click here to withdraw VOC

(2) Withdraw VCC



Before proceeding with any process, the user must first enter the plate number and code/ chassis number

(3) Withdraw VCC



- The user must enter the start date of when the card to be suspended.
- Then user must select the months (duration) to suspend the card for.
- Automatically, the date of when the card will be activated again is shown to the user.

Before moving to the payment step, the user should first check the information in the shown screen.

To continue, click on "Proceed to Pay" button after you have read and agreed to the 'Self Declaration"

(4) Withdraw VOC

Withdraw VOC



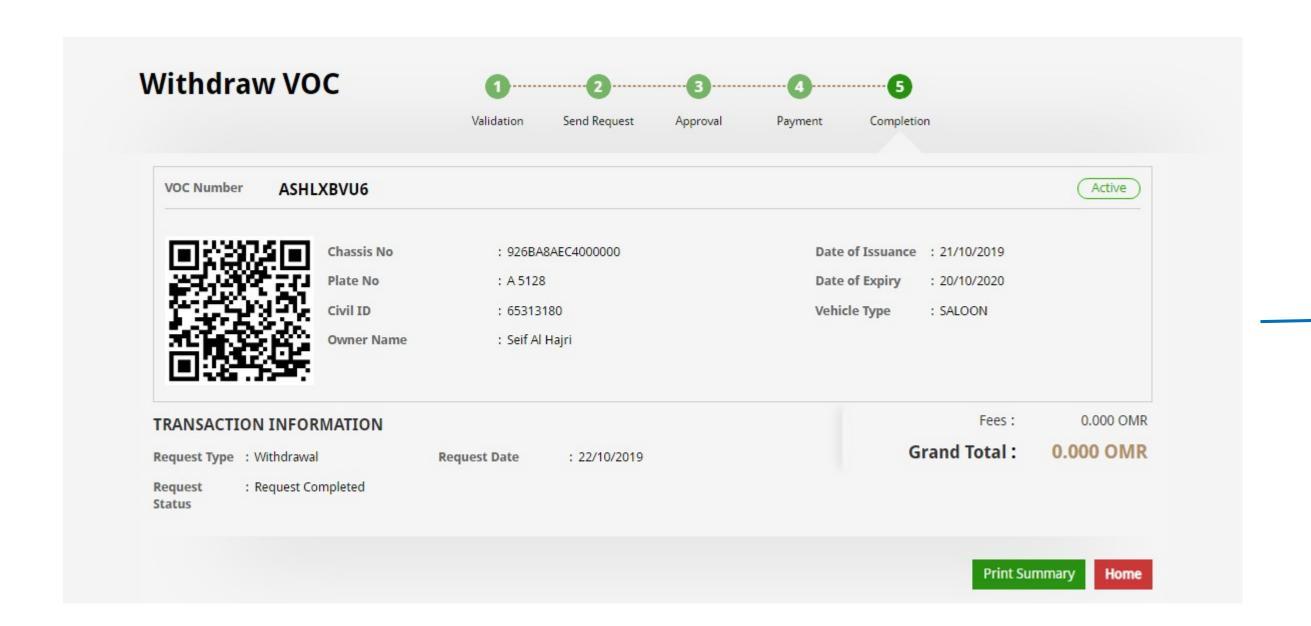
After the system automatically checks with both the Royal Oman Police and Invest Easy systems and the data entered gets validated, the application immediately gets approved, and the user will then be transferred to the 'Payment'step.

(5) Withdraw VCC

Institution/ Merchant التاجر/المؤسسة	MINISTRY OF TRANSPO
Website الموقع الالكتروني	https://naql.om
Amount - Omani Riyals المبلغ - ريال عماني	OMR 30.000
Track ID رقم التعقب	637072729037028881
Payment Car	d Information بيانات بطاقة الدفع
Debit Card Number رقم البطاقة	
Valid Thru - Expiry Date صالحة لغاية / تاريخ انتهاء الصلاحية	MM ▼ YYYY ▼
Cardholder Name اسم حامل البطاقة	
Card Secure Code (CVV/CVC) الرمز الأمني للبطاقة	100 E3 (P)
Procee	الغاء - Cancel

To pay for VOC withdrawal, the "Payment gateway" screen will appear to the user and it is required to enter his credit card details, and an OTP number will be sent to his mobile device. The user must type the OTP code sent to him in the payment gateway screen and press the "Proceed" button

(6) Withdraw V.C.C.



After payment is done, withdraw VOC card process is completed and the user can check the status of his card in the shown screen.

(6) Withdraw V.C.C.





سلطنة عمان وَذَارَةِ النَقَّ عَالَيُّ دائرة النقل البري

20VA3DZNS:

رقم الطلب

637073320643810446 :

رقم إذن الدفع

: تم الدفع

إذن الدفع

30/10/2019:

التاريخ

65313180 :

رقم السجل

: إيقاف مؤقت

نوع المعاملة

: سيف الهاجري

اسم المنشأة

30/10/2019:

تاريخ احتساب الرسوم

المبلغ المستحق ر.ع	غرامات التاخير ر.ع	الرسوم ر.ع	رقم البطاقة	الإجراء
0.000	0.000	0.000	ASHLXBVU6	إيقاف مؤقت

0.000 ر.ع

المبلغ الإجمالي

ملاحظات

في حالة العدول أو إلغاء الطلب بعد إتمام عملية دفع الرسوم، فلن يتم استرجاع مبلغ الرسوم

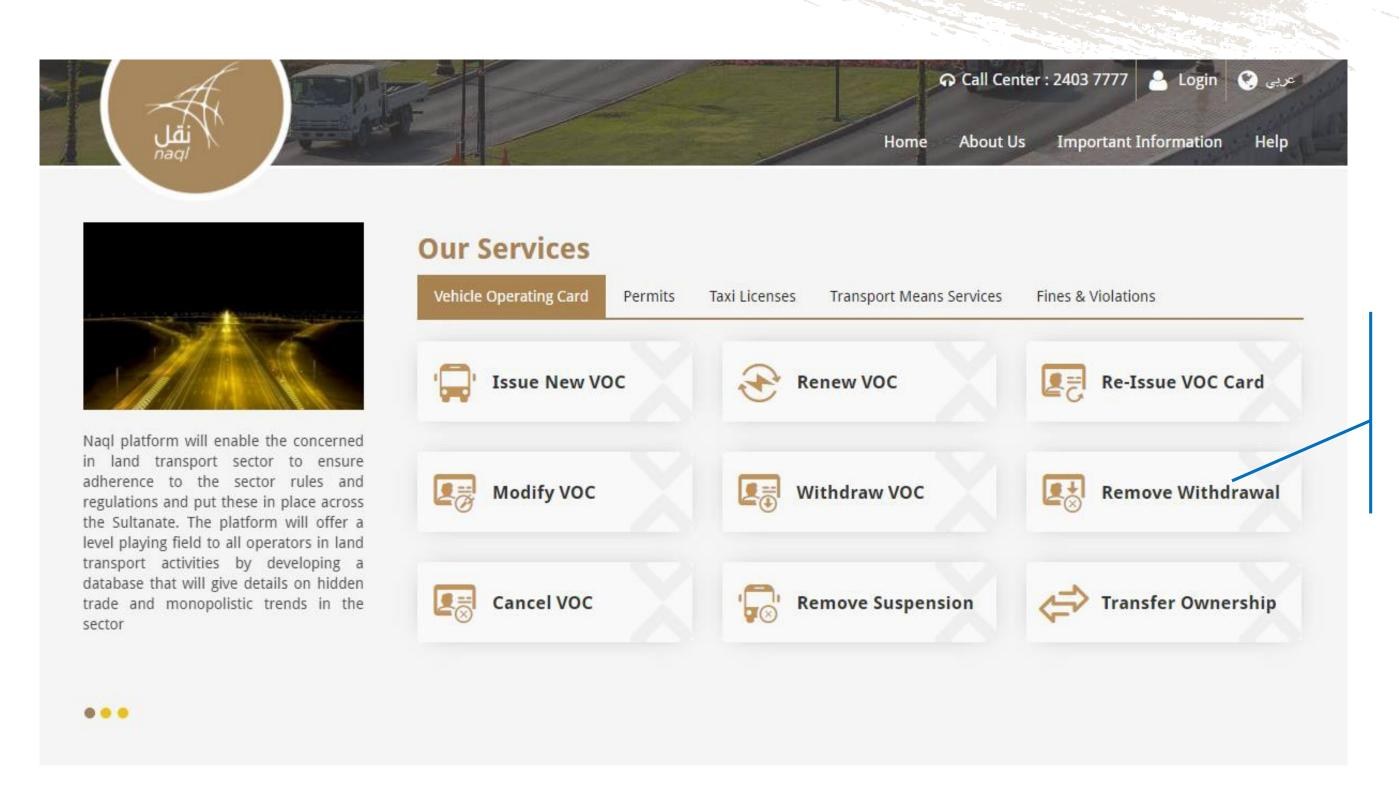
طباعة

The user can also print the payment receipt

Remove Withdrawal

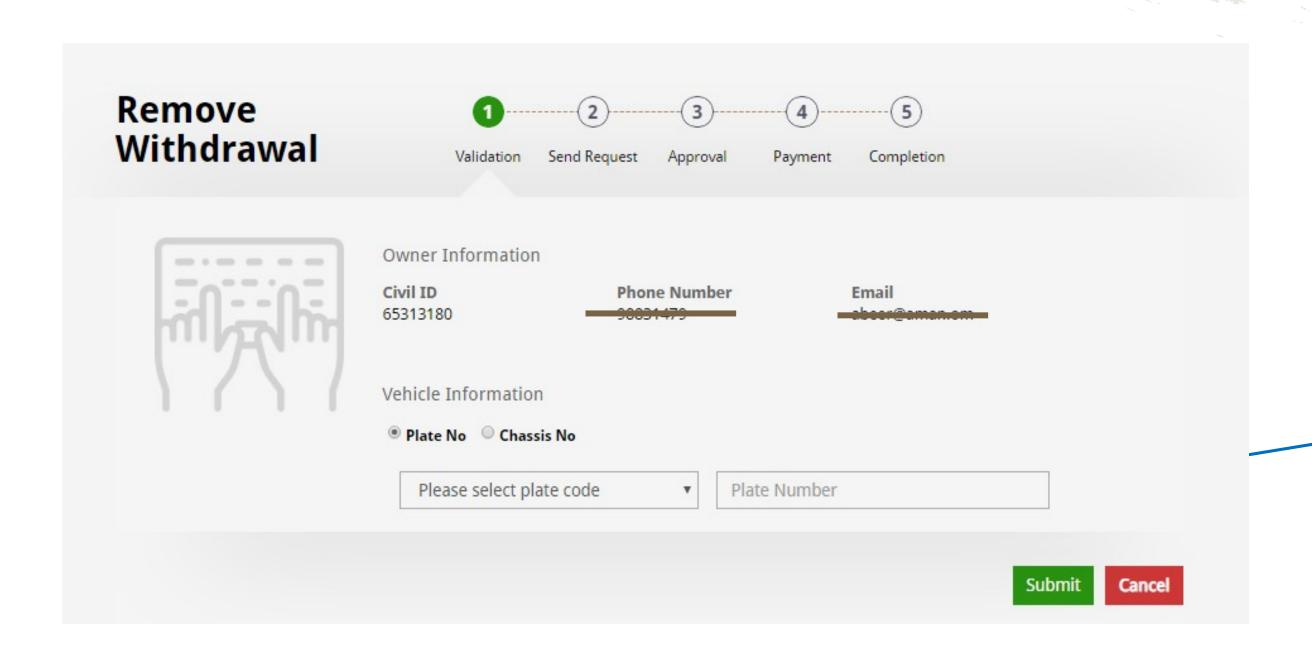
■ Through this service, the user can remove the withdrawal off his VOC and reactivate it again

(1) Remove Withdrawal



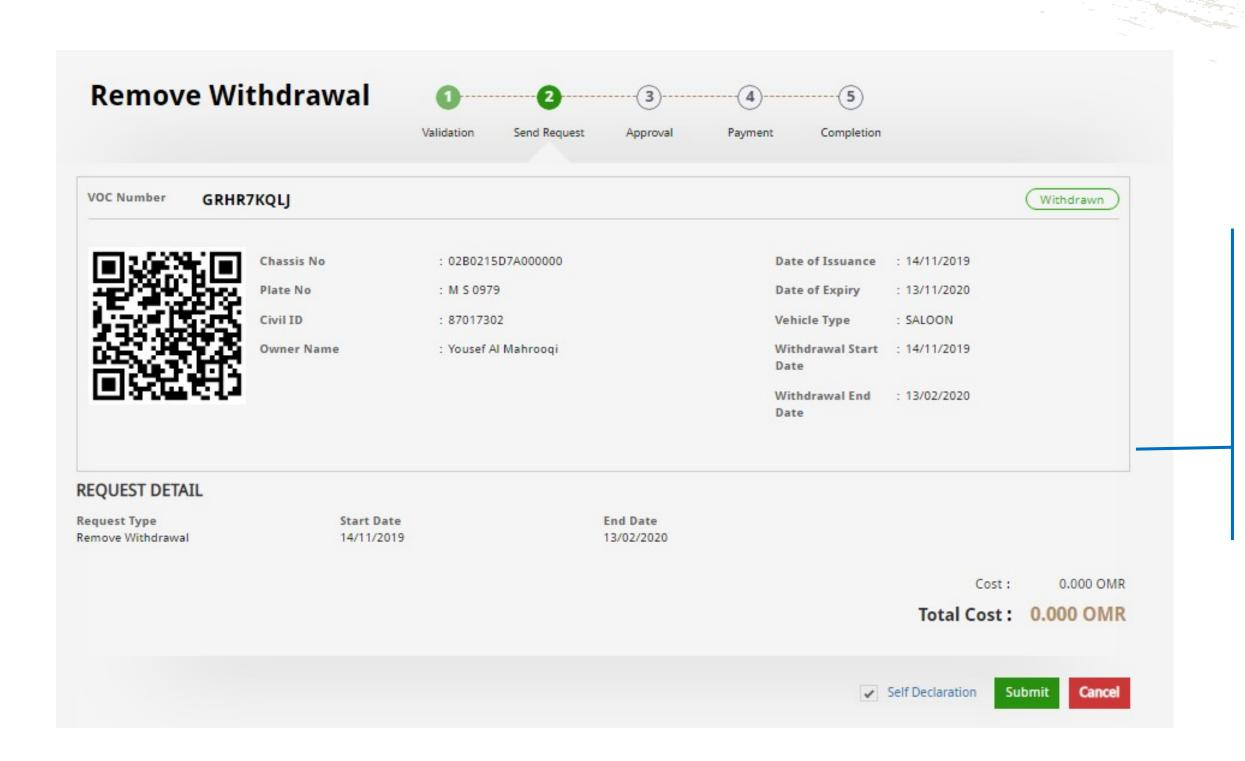
After logging in to the platform by your login ID and password, click here to remove withdrawal on VOC

(2) Remove Withdrawal



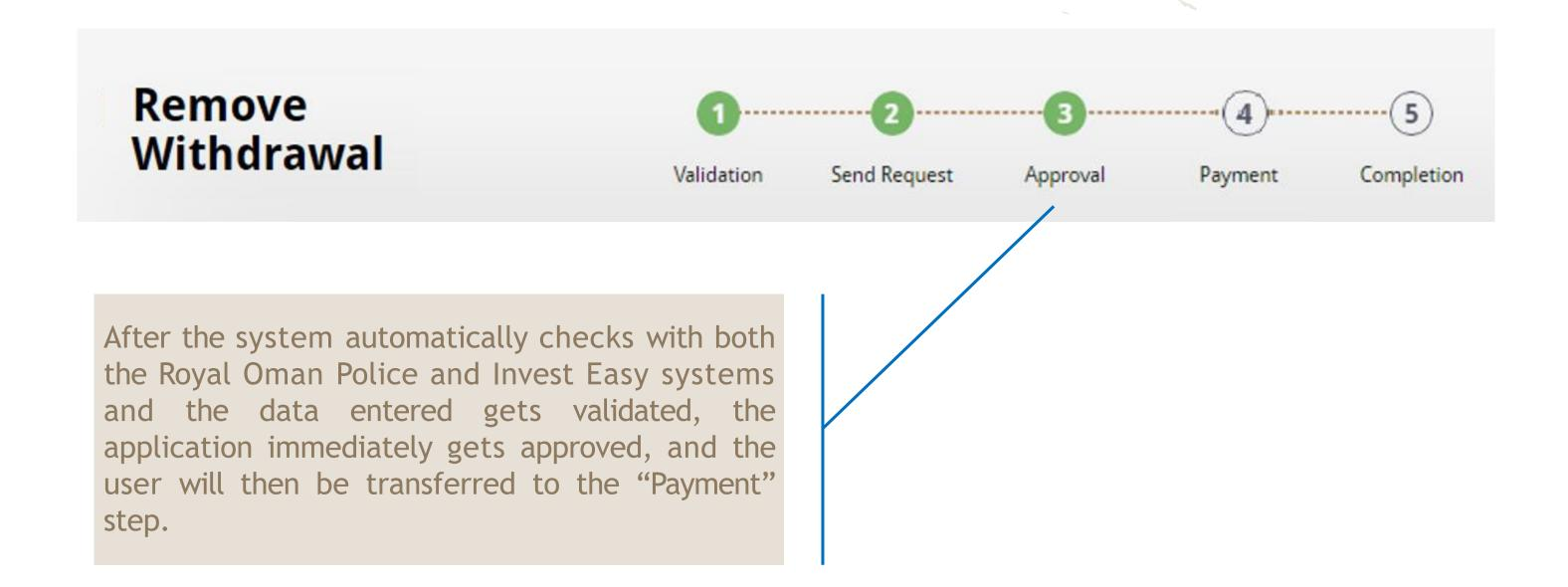
Before proceeding with any process, the user must first enter the plate number and code/ chassis number

(3) Remove Withdrawal



- Before moving to the payment step, the user should first check the information in the shown screen.
- To continue, click on "Submit" button after you have read and agreed to the "Self Declaration"

(4) Remove Withdrawal

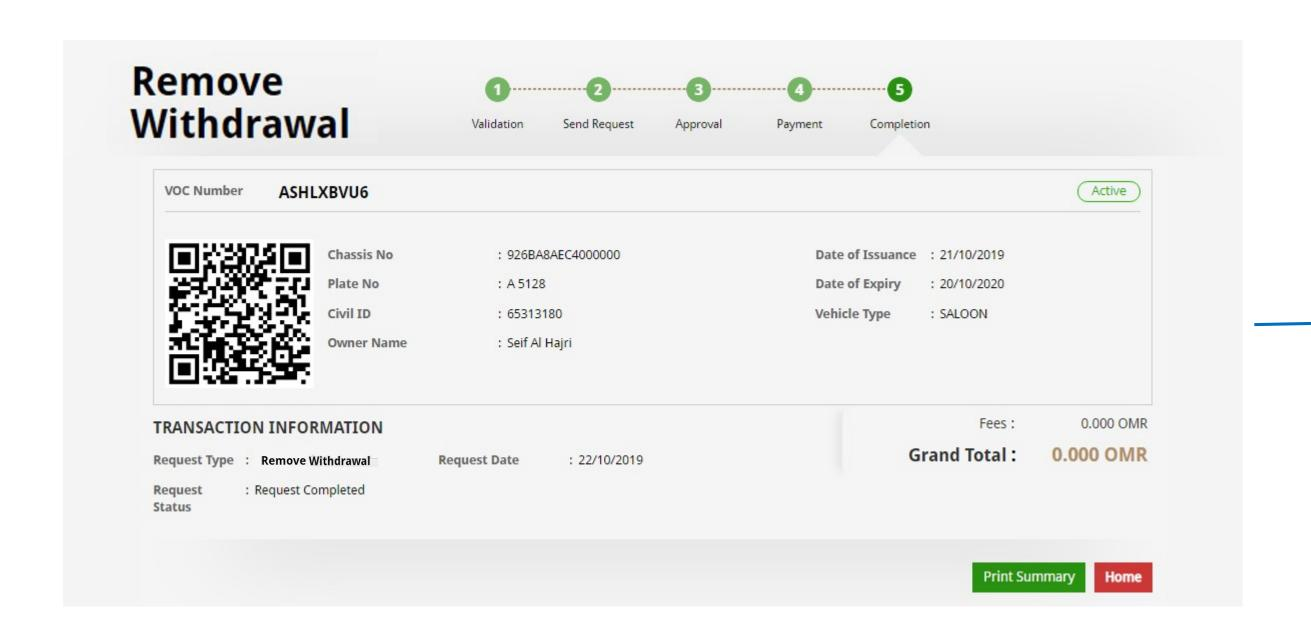


(5) Remove Withdrawal



To pay for VOC withdrawal removal, the "Payment gateway" screen will appear to the user and it is required to enter his credit card details, and an OTP number will be sent to his mobile device. The user must type the OTP code sent to him in the payment gateway screen and press the "Proceed" button

(6) Remove Withdrawal



After payment, withdrawal removal process is completed, and the user can check the status of his card in the shown screen.

(7) Remove Withdrawal





سلطنة عمان فَرْارَةِ النَقَالِيُّ دائرة النقل البري

20VA3DZNS:

رقم الطلب

637073320643810446:

رقم إذن الدفع

: تم الدفع

إذن الدفع

30/10/2019:

التاريخ

65313180 :

رقم السجل

ة قاطبلا ليعفت قداعا

نوع المعاملة

اسم المنشأة : سيف الهاجري

30/10/2019:

تاريخ احتساب الرسوم

المبلغ المستحق ر.ع	غرامات التاخير ر.ع	الرسوم ر.ع	رقم البطاقة	الإجراء
0.000	0.000	0.000	ASHLXBVU6	ةقاطبلالغت ةداعإ

F.J 0.000

المبلغ الإجمالي

ملاحظات

في حالة العدول أو إلغاء الطلب بعد إتمام عملية دفع الرسوم، فلن يتم استرجاع مبلغ الرسوم

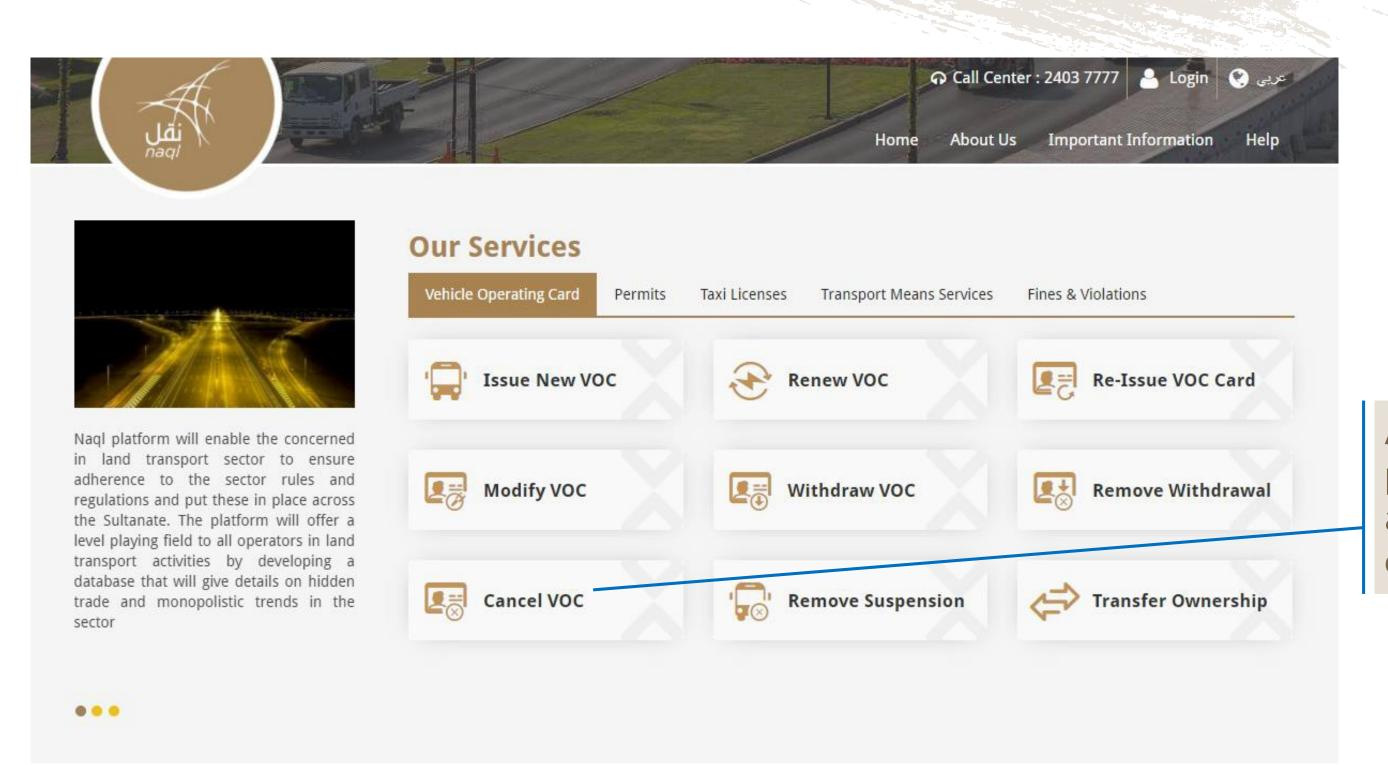
طباعة

The user can also print the payment receipt

Cancel VOC

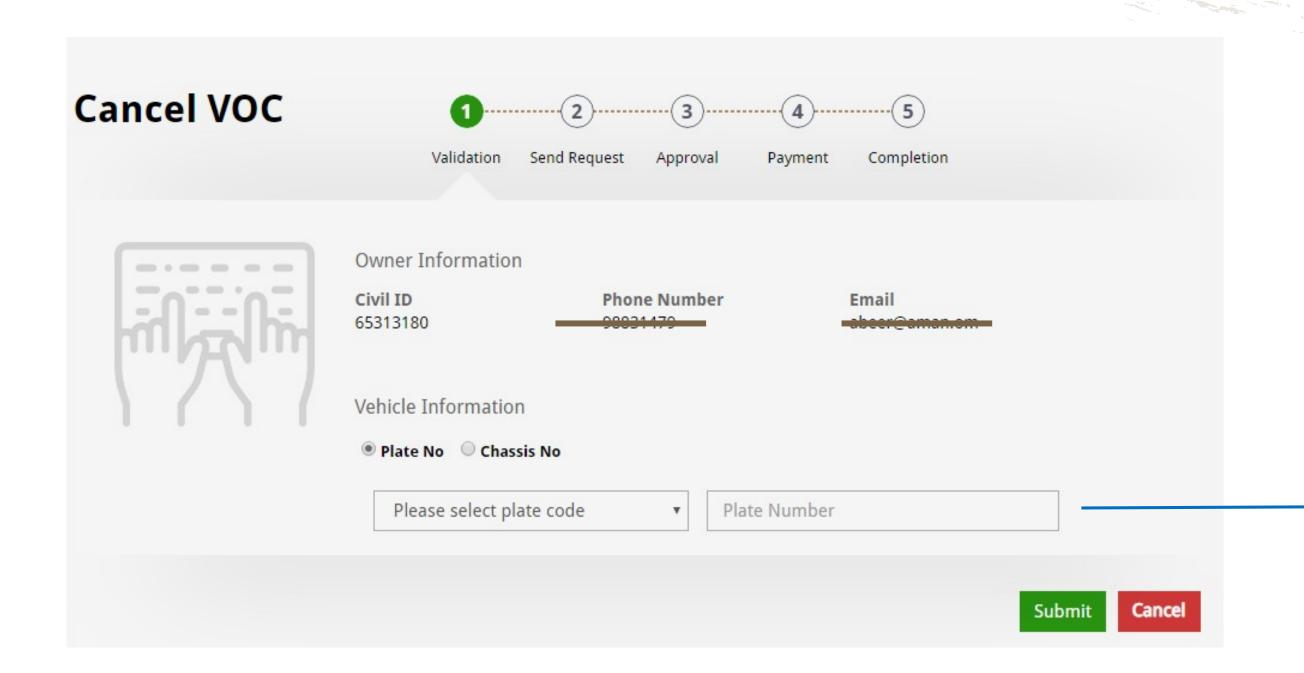
■ Users can cancel their VOCs, knowing that when they cancel the card, they no longer can carry out land transportation activity and cannot issue another VOC for the same vehicle.

(1) Cancel VOC



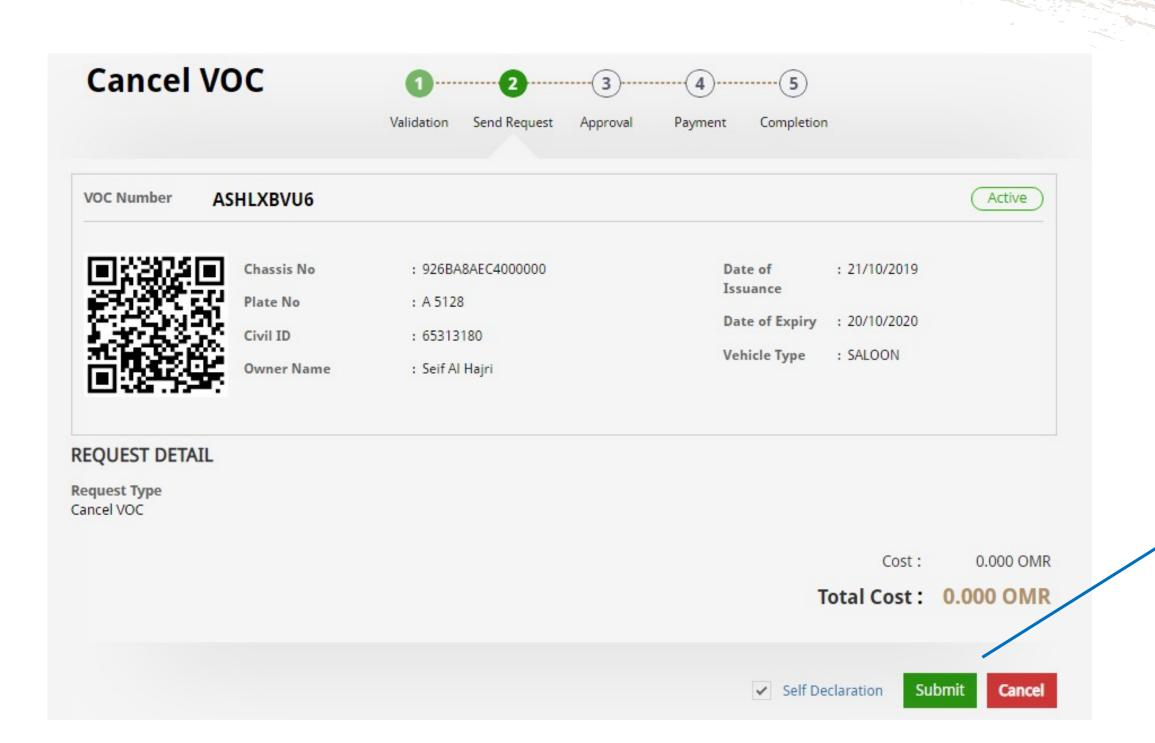
After logging in to the platform by your login ID and password, click here to cancel VOC

(2) Cancel VOC



Before proceeding with any process, the user must first enter the plate number and code/ chassis number

3) Cancel VOC



- Before moving to the payment step, the user should first check the information in the shown screen.
- To continue, click on "Submit" button after you have read and agreed to the "Self Declaration"

(4) Cancel VOC

Users will receive approval notifications through

Platform Notification Center

E-mail

SMS



1 3 4 5 Validation Send Request Approval Payment Completion

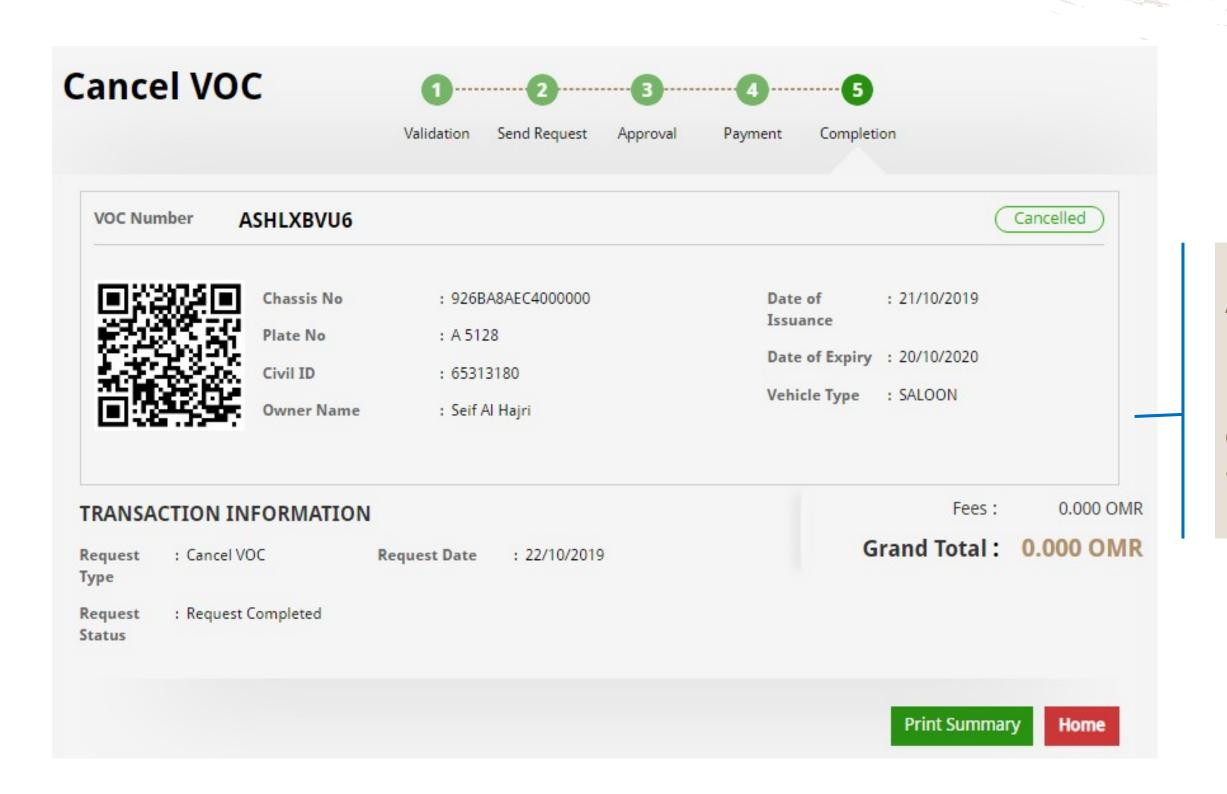
After the system automatically checks with both the Royal Oman Police and Invest Easy systems and the data entered gets validated, the ministry approves the request of the suspension on the VOC, and the user will then be transferred to the 'Payment'step.

(5) Cancel VOC



To pay for VOC cancelation, the 'Payment gateway' screen will appear to the user and it is required to enter his credit card details, and an OTP number will be sent to his mobile device. The user must type the OTP code sent to him in the payment gateway screen and press the "Proceed" button

(6) Cancel VOC



After payment, VOC cancelation process is completed, and the user can check the status of his card on the shown screen, or though his profile page.

(7) Cancel VOC



سلطنة عمان وَزارَةِ النَقَـــُّالِيُّ دائرة النقل البري

...........

رقم الطلب

6W8H1C8E1:

.

رقم إذن الدفع

: تم الدفع

إذن الدفع

22/10/2019:

التاريخ

65313180 :

رقم السجل

: إلغاء بطاقة تشغيل

نوع المعاملة

: سيف الهاجري

اسم المنشأة

22/10/2019:

تاريخ احتساب الرسوم

المبلغ المستحق ر.ع	غرامات التاخير ر.ع	الرسوم ر.ع	رقم البطاقة	الإجراء
0.000	0.000	0.000	ASHLXBVU6	إلغاء بطاقة تشغيل

المبلغ الإجمالي 0.000 ر.ع

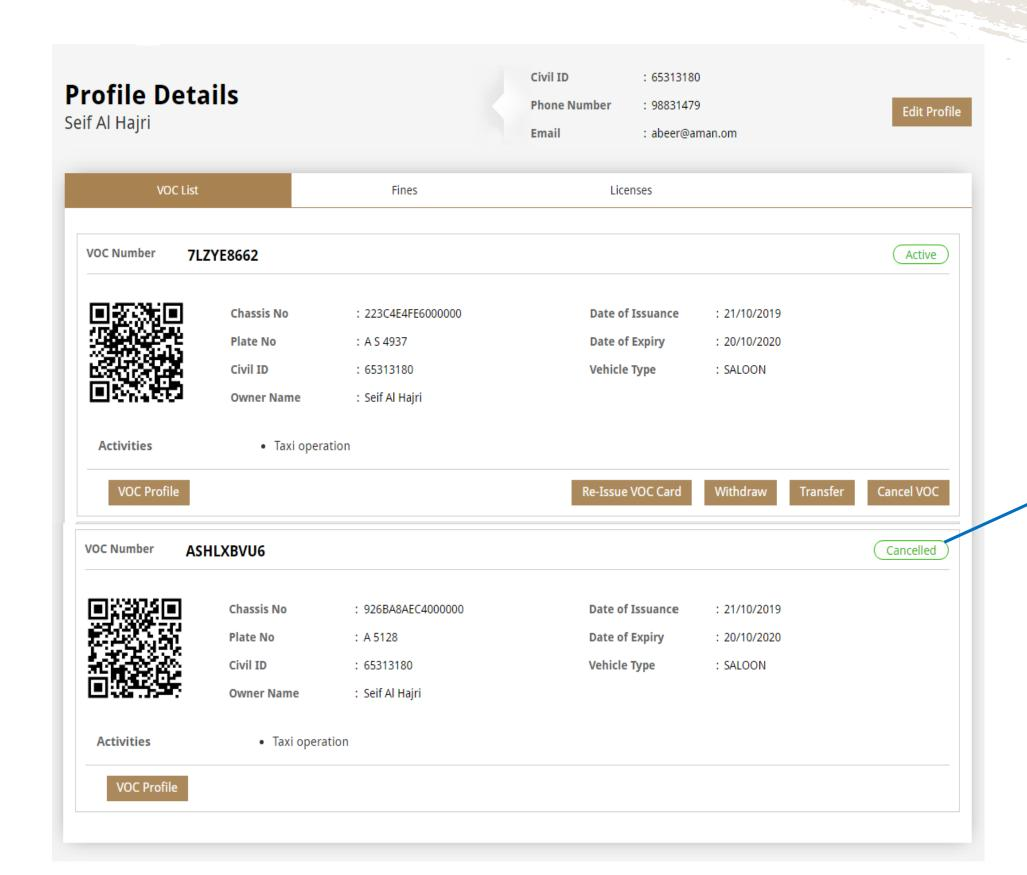
ملاحظات

في حالة العدول أو إلغاء الطلب بعد إتمام عملية دفع الرسوم، فلن يتم استرجاع مبلغ الرسوم

طباعة

The user can also print the payment receipt

(8) Cancel VOC



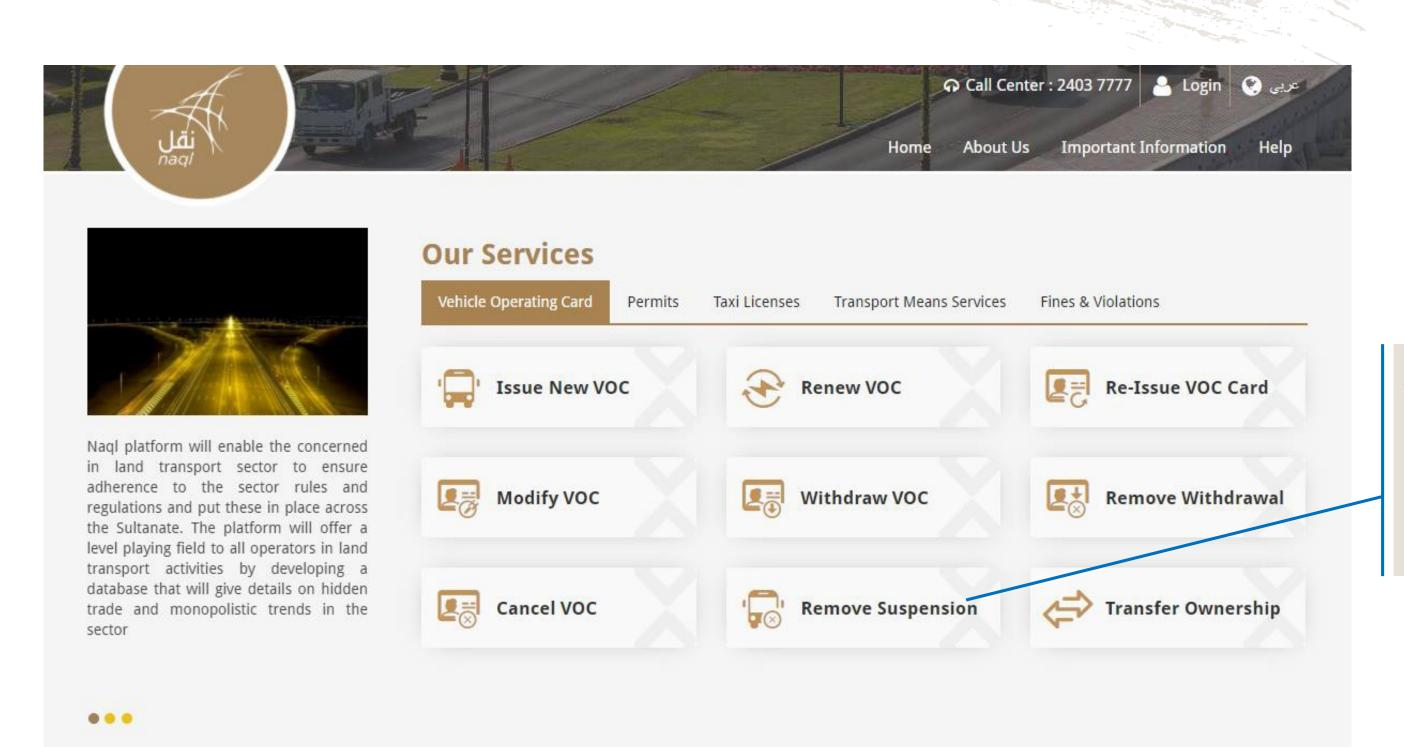
The canceled card details will appear on the User's profile page.

After cancelation, a new VOC for the same vehicle cannot be issued.

Remove Suspension

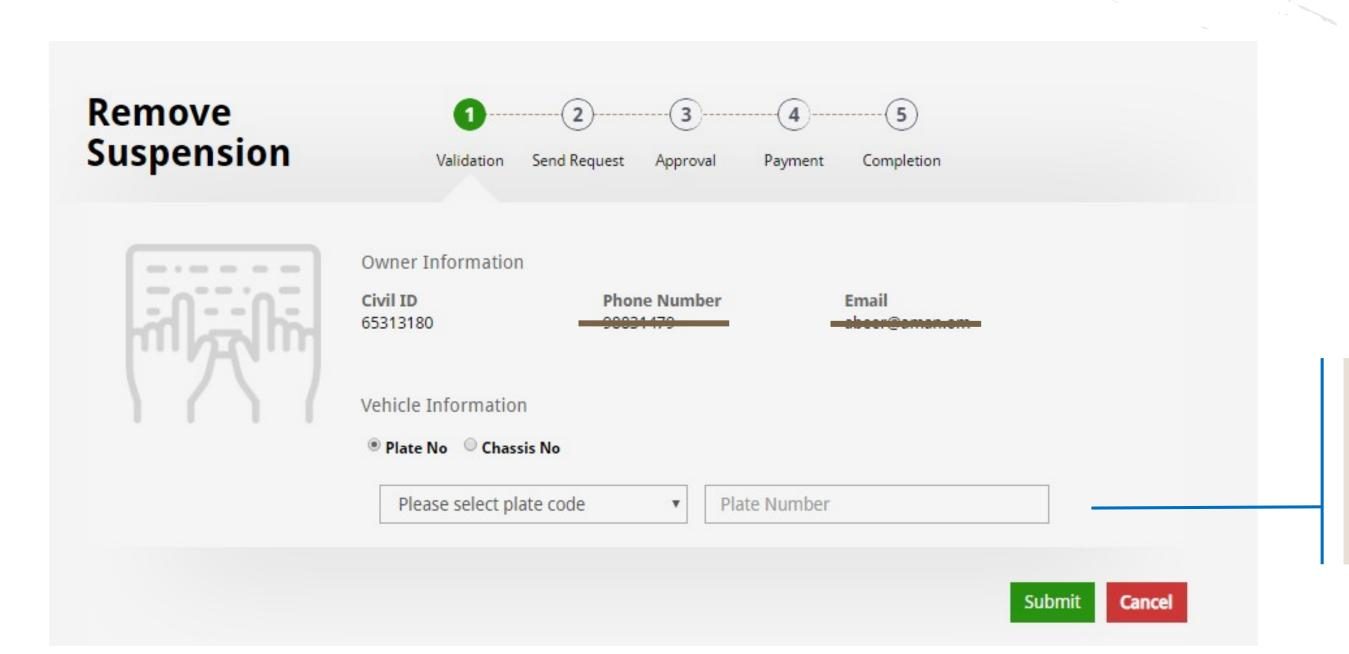
■ Users can request to remove suspension on their VOCs after it has been suspended by the ministry due to fines and other legal reasons.

(1) Remove Suspension



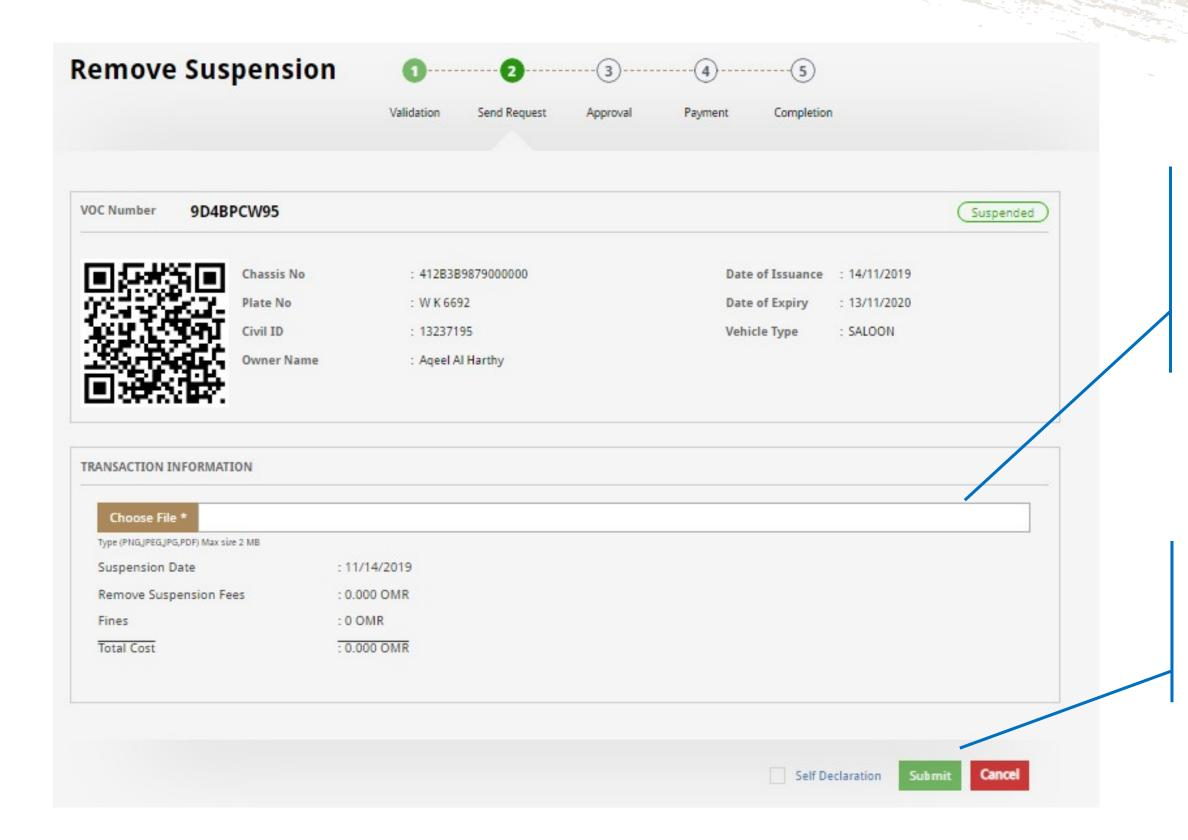
After logging in to the platform by your login ID and password, click here to request for suspension removal

(2) Remove Suspension



Before proceeding with any process, the user must first enter the plate number and code/ chassis number

(3) Remove Suspension



• Before moving to the payment step, the user should first check the information in the shown screen and attach the required documents.

• To continue, click on "Submit" button after you have read and agreed to the "Self Declaration"

(4) Remove Suspension

Users will receive approval notifications through

Platform Notification Center

E-mail

SMS



Validation Send Request Approval Payment Completion

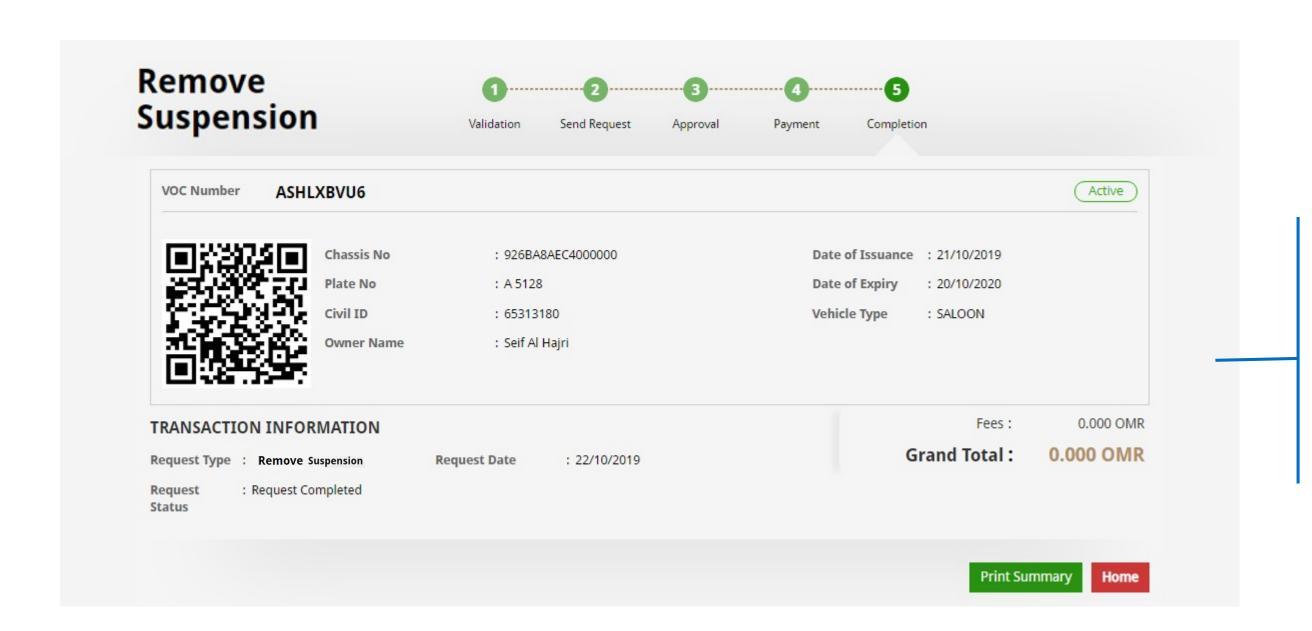
After the system automatically checks with both the Royal Oman Police and Invest Easy systems and the data entered gets validated, the ministry approves the request of removing the suspension on the VOC, and the user will then be transferred to the 'Payment' step.

(5) Remove Suspension



To pay for suspension removal, the "Payment gateway" screen will appear to the user and it is required to enter his credit card details, and an OTP number will be sent to his mobile device. The user must type the OTP code sent to him in the payment gateway screen and press the "Proceed" button

(6) Remove Suspension



After payment, suspension removal process is completed, and the user can check the status of his card on the screen shown and through his profile page, and user can directly use the VOC

(7) Remove Suspension



سلطنة عمان قَرْارَلَا النَقَــُــُــُـٰنُ دائرة النقل البري

6W8H1C8E1:

رقم الطلب

:

رقم إذن الدفع

: تم الدفع

إذن الدفع

22/10/2019:

التاريخ

65313180 :

رقم السجل

ة قاطبلا رظح ءاغلإ

نوع المعاملة

: سيف الهاجري

اسم المنشأة

22/10/2019:

تاريخ احتساب الرسوم

المبلغ المستحق ر.ع	غرامات التاخير ر.ع	الرسوم ر.ع	رقم البطاقة	الإجراء
0.000	0.000	0.000	ASHLXBVU6	ة فطللا رظح ءاغلإ

0.000 ر.ع

المبلغ الإجمالي

ملاحظات

في حالة العدول أو إلغاء الطلب بعد إتمام عملية دفع الرسوم، فلن يتم استرجاع مبلغ الرسوم

طباعة

The user can also print the payment receipt

Transfer Ownership

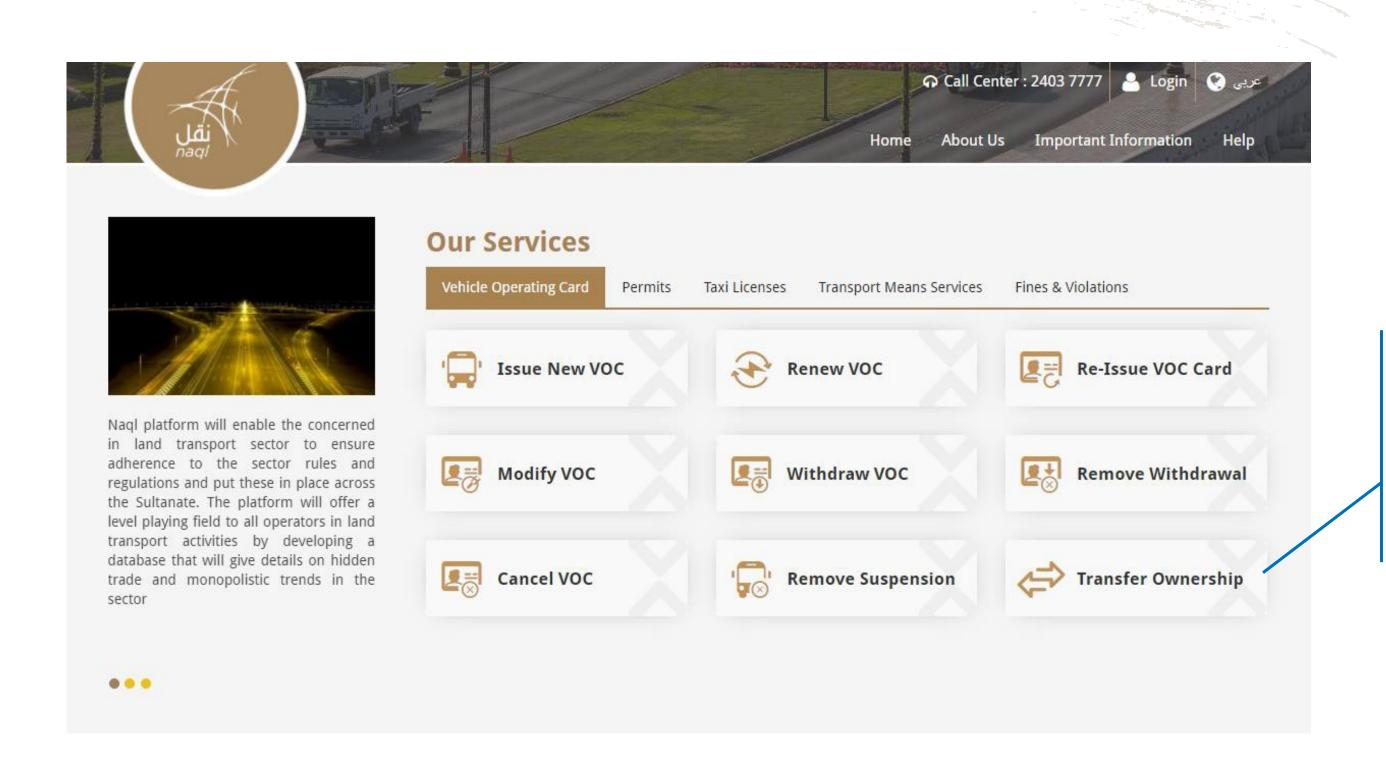
■This service allows users to transfer the VOC's ownership to another user, provided that the vehicle's ownership is also transferred through Royal Oman Police.

(1) Transfer Ownership

Transferring VOC ownership must go through the following steps:

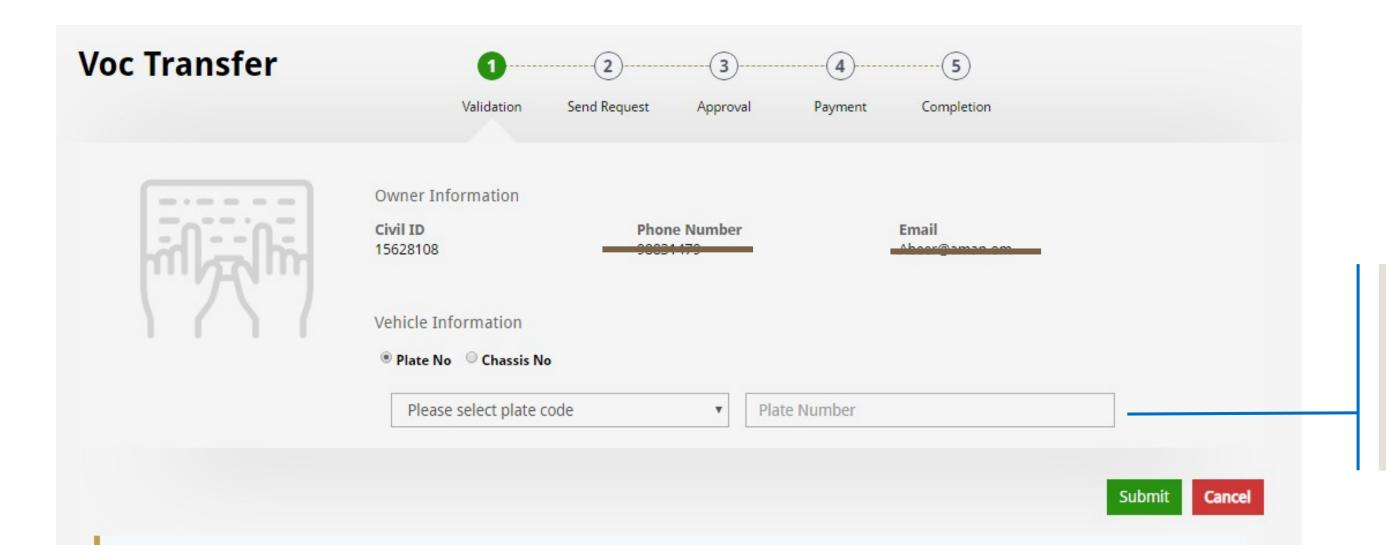
- 1. The current owner must access the platform and pay all violations on his VOC, After payment, the user can perform the VOC transferal through Naql platform and enter the new owner ID/CR number.
- 2. After transferring VOC ownership on the platform, the current owner must then finish all the procedures related to transferring his vehicle's ownership to the new owner through Royal Oman Police.
- 3. Once the Vehicle's ownership has been transferred, the new owner must enter the platform and click on "transfer Ownership" service and enter his personal details as well as the Chassis/plate number of the vehicle that was bought. And by that the process will be completed.

(2) Transfer Ownership



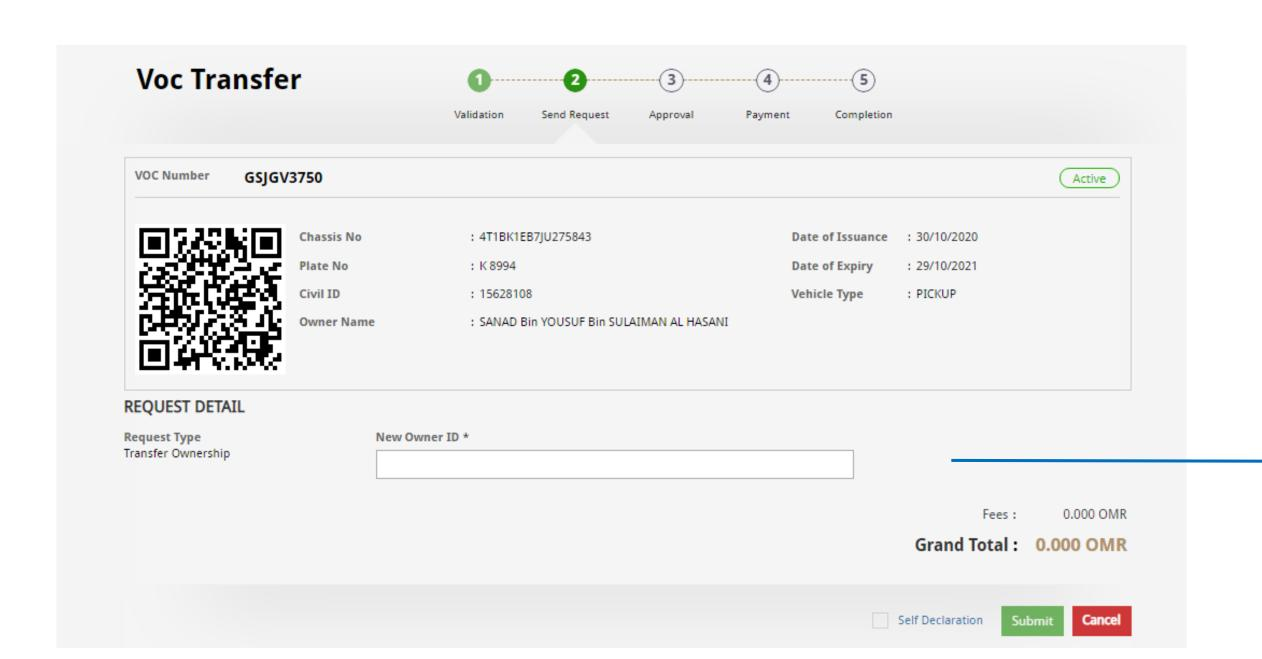
After logging in to the platform by your login ID and password, click here to transfer ownership

(3) Transfer Ownership



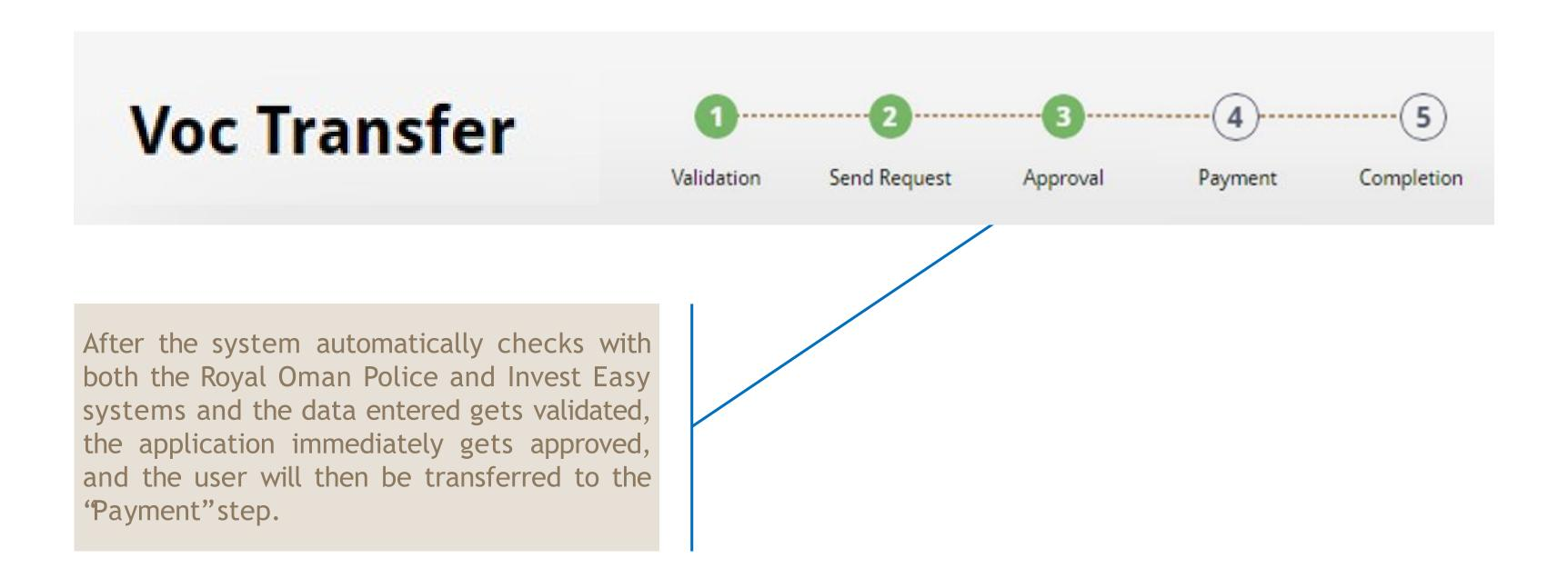
Before proceeding with any process, the user must first enter the plate number and code/ chassis number

(4) Transfer Ownership



The user must type in the new owner's ID, then press "submit" to proceed with the process

(5) Transfer Ownership

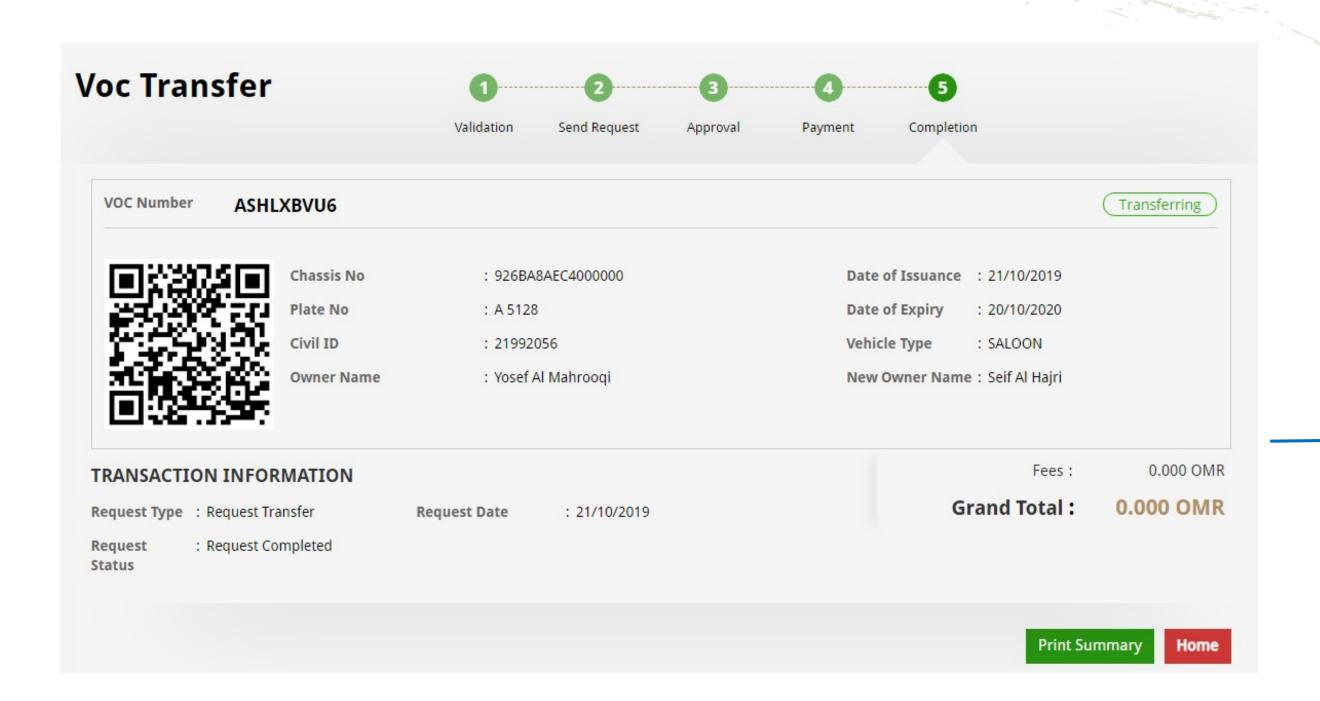


(6) Transfer Ownership



To pay for VOC transferring process, the "Payment gateway" screen will appear to the user and it is required to enter his credit card details, and an OTP number will be sent to his mobile device. The user must type the OTP code sent to him in the payment gateway screen and press the "Proceed" button

(7) Transfer Ownership



After payment, VOC transfer process is completed, and the user can check the status of his card on the shown screen.

(8) Transfer Ownership



إذن الدفع

سلطنة عمان وَزارَةِ النَقَّكُانُ دائرة النقل البري

NRQJYGMH7: LdLL , Table 1

•

: تم الدفع

21/10/2019 :

التاريخ

رقم إذن الدفع

رقم السجل : 21992056

: نقل ملكية البطاقة

نوع المعاملة

اسم المنشأة : يوسف المحروقي

21/10/2019 :

المبلغ الإجمالي

0.000 ر.ع

تاريخ احتساب الرسوم

المبلغ المستحق ر.ع	غرامات التاخير ر.ع	الرسوم ر.ع	رقم البطاقة	الإجراء
0.000	0.000	0.000	ASHLXBVU6	نقل ملكية البطاقة

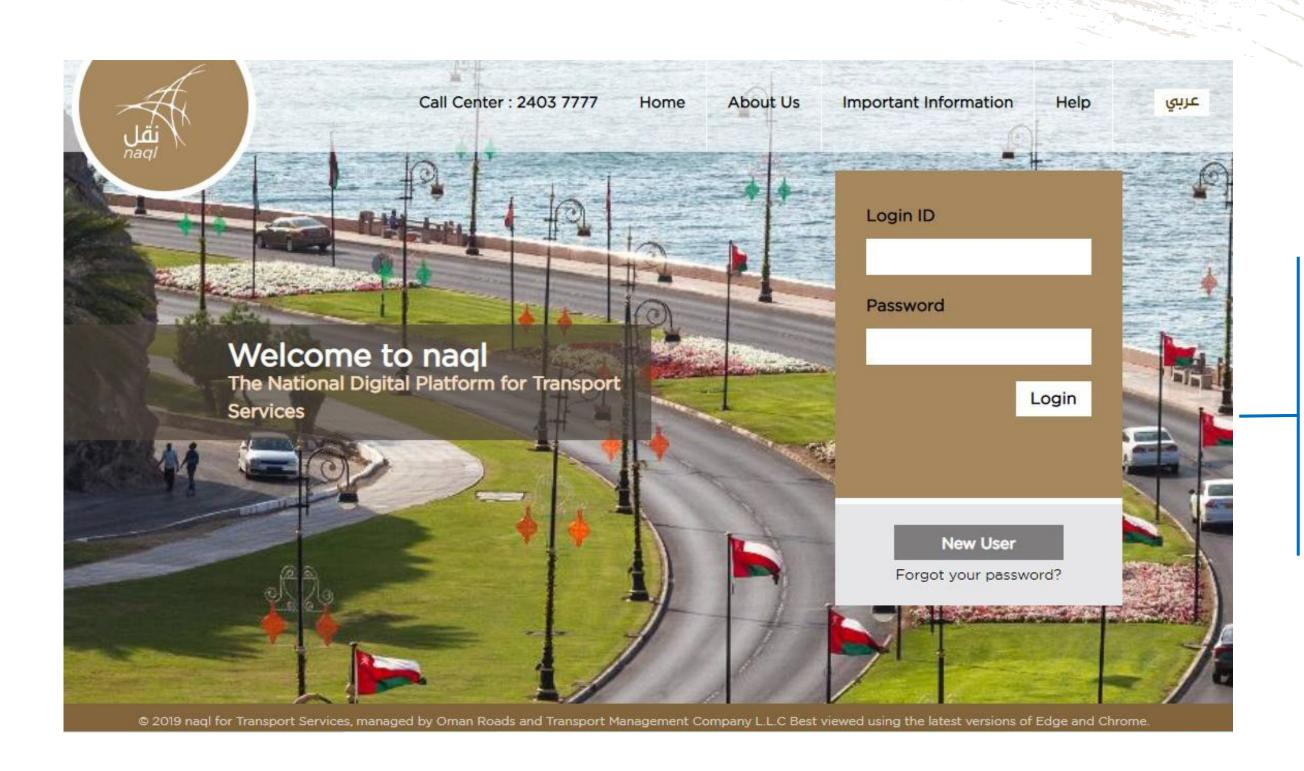
ملاحظات

في حالة العدول أو إلغاء الطلب بعد إتمام عملية دفع الرسوم، فلن يتم استرجاع مبلغ الرسوم

PRINT

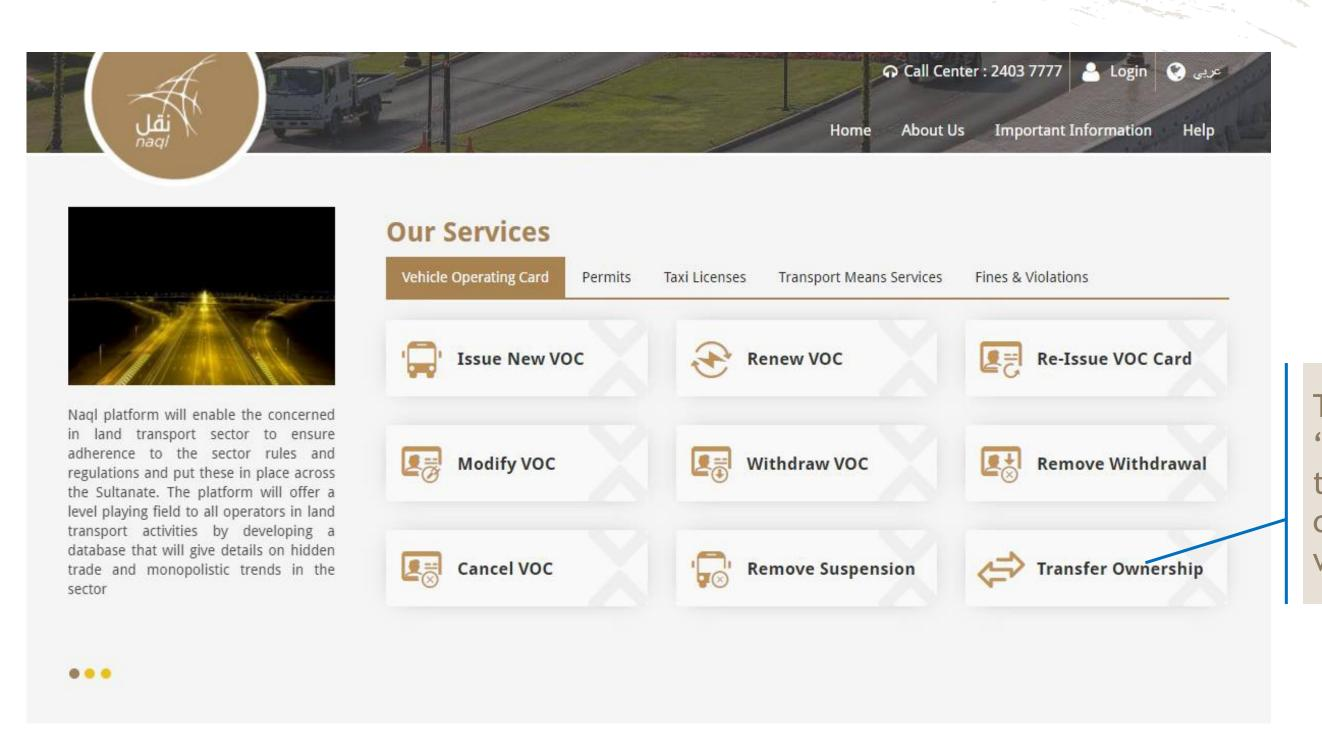
The user can also print the payment receipt

(9) Transfer Ownership



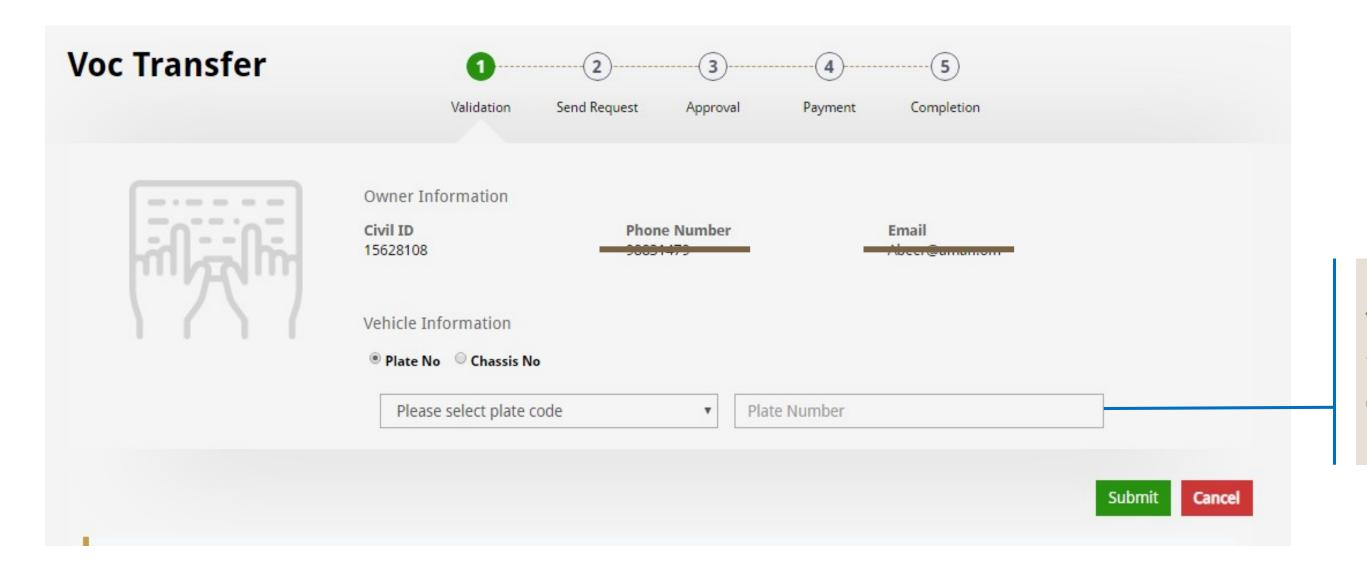
Once transferring vehicle's ownership has been done in ROP, the New Owner must enter the platform to finalize the transferring procedures.

(10) Transfer Ownership



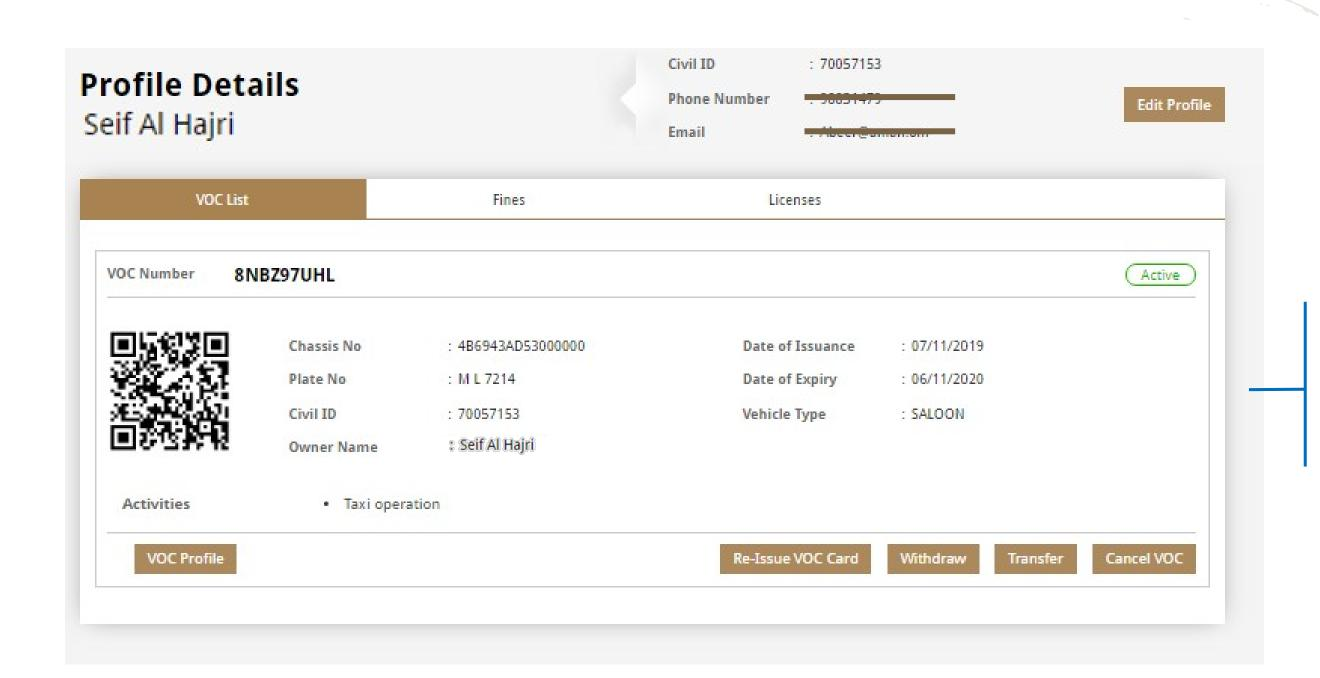
The new owner must click on "Transfer Ownership" service to enter his data and the chassis/plat number of the vehicle that was bought

(11) Transfer Ownership



The new owner must first enter the plate number and code/chassis number

(12) Transfer Ownership

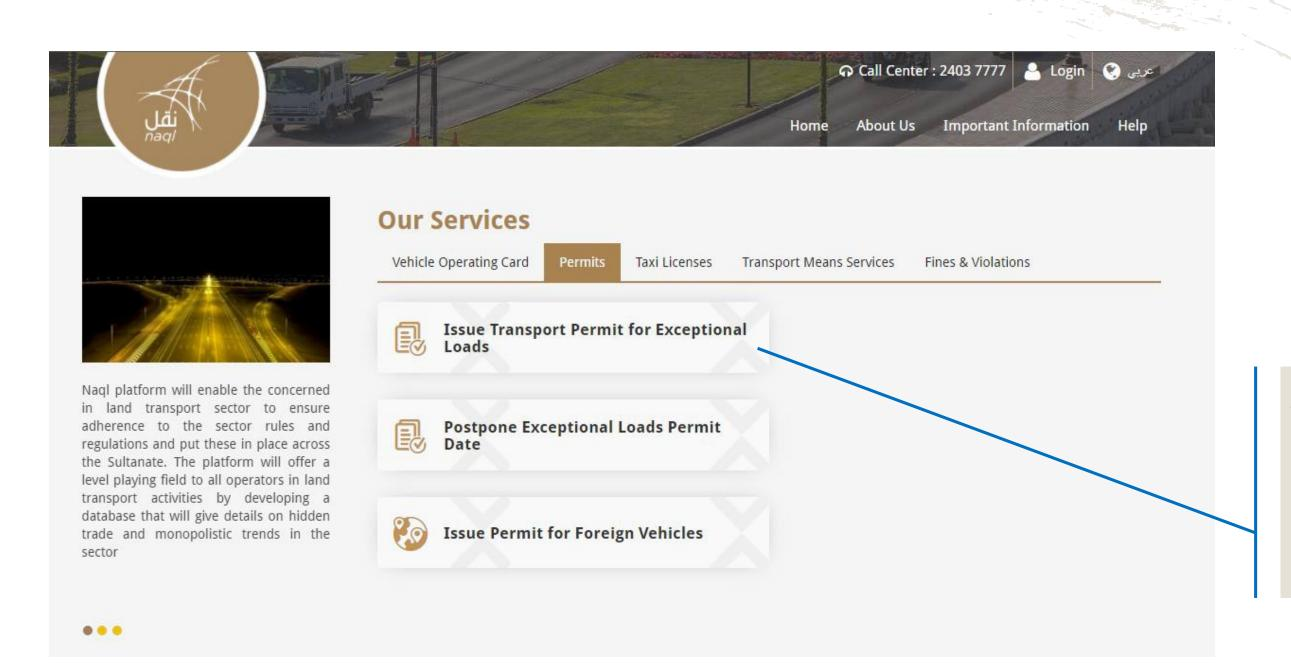


The new owner can check the details of his new VOC.

Issue Transport Permit for Exceptional Load

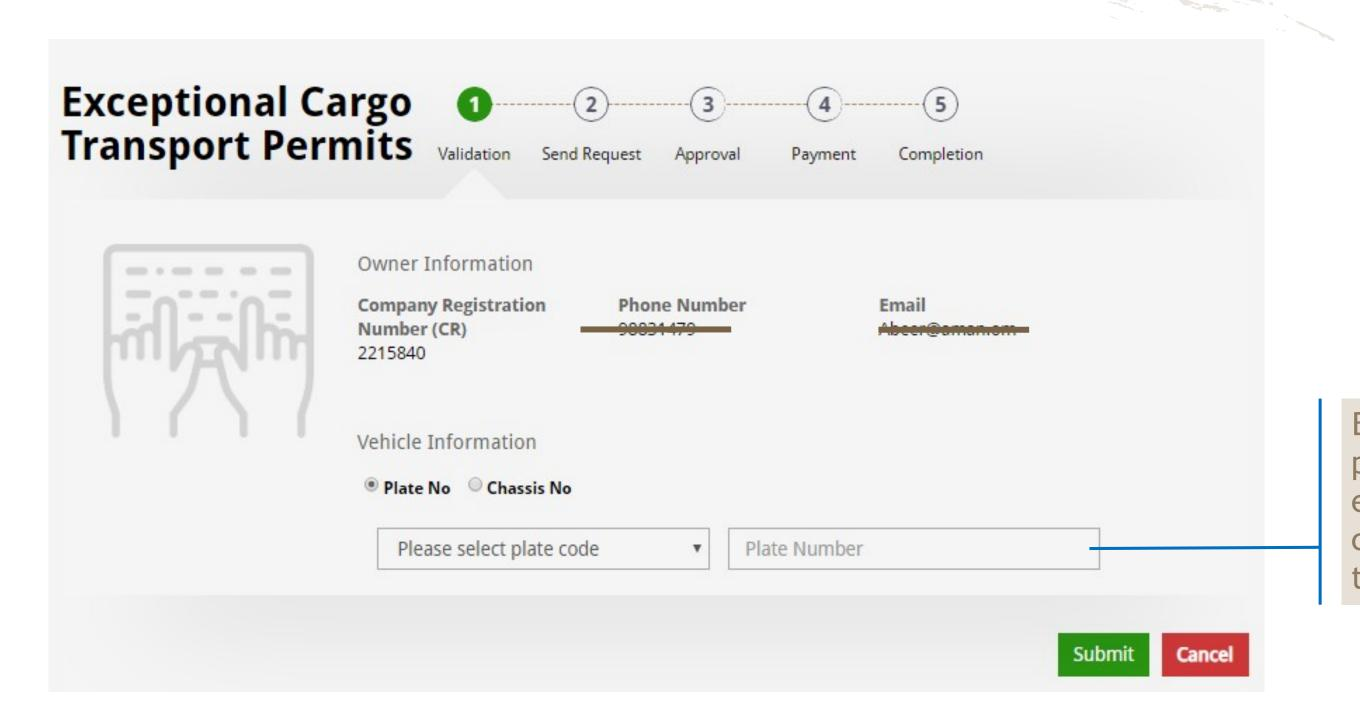
■ Temporary permit to allow heavy vehicles to transport exceptional loads after confirming vehicle readiness and axial dimensions, type of goods transported, and the route used to transport the goods, the application will be verified by Ministry of Transport.

(1) Exceptional Load Permit



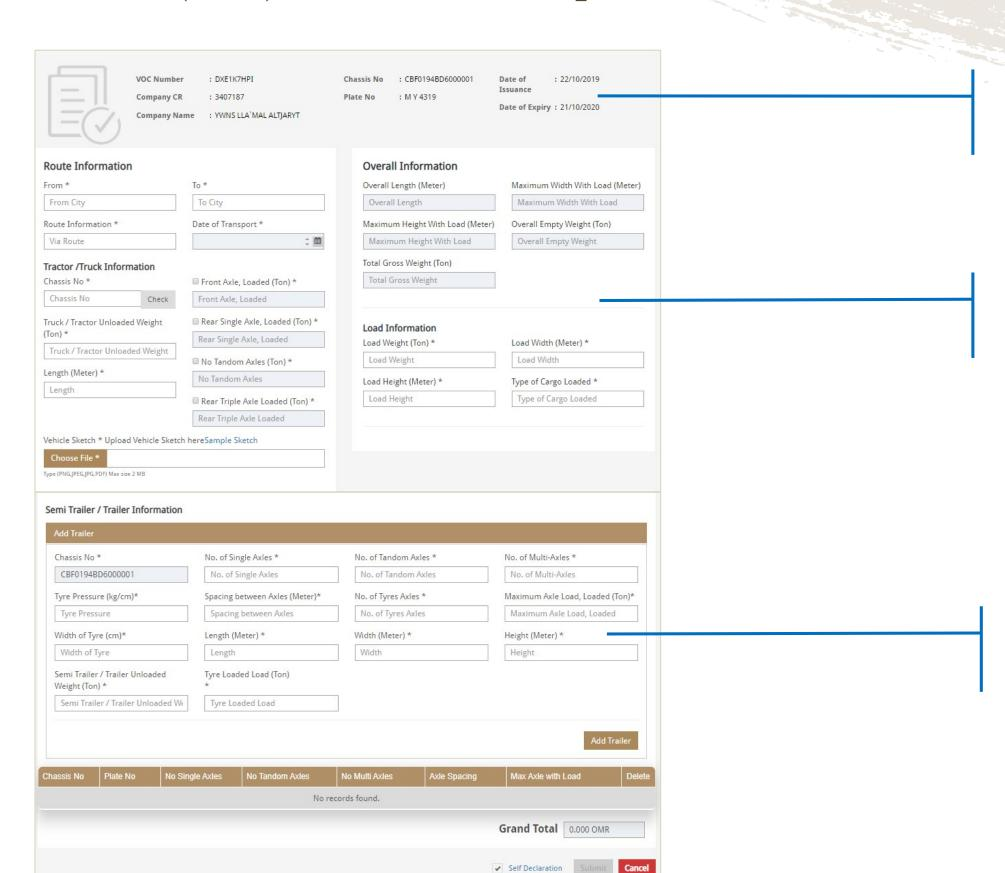
After logging in to the platform by your login ID and password, click here to request an Exceptional Load Permit

(2) Exceptional Load Permit



Before proceeding with any process, the user must first enter the plate number and code/ chassis number of the trailer (not the prime mover)

(3) Exceptional Load Permit



VOC details of the main trailer

Exceptional Load Permit details

Details of other trailers included in the application

(4) Exceptional Load Permit



VOC Number : DXE1K7HPI

Company CR : 3407187

Company Name : YWNS LLA'MAL ALTJARYT

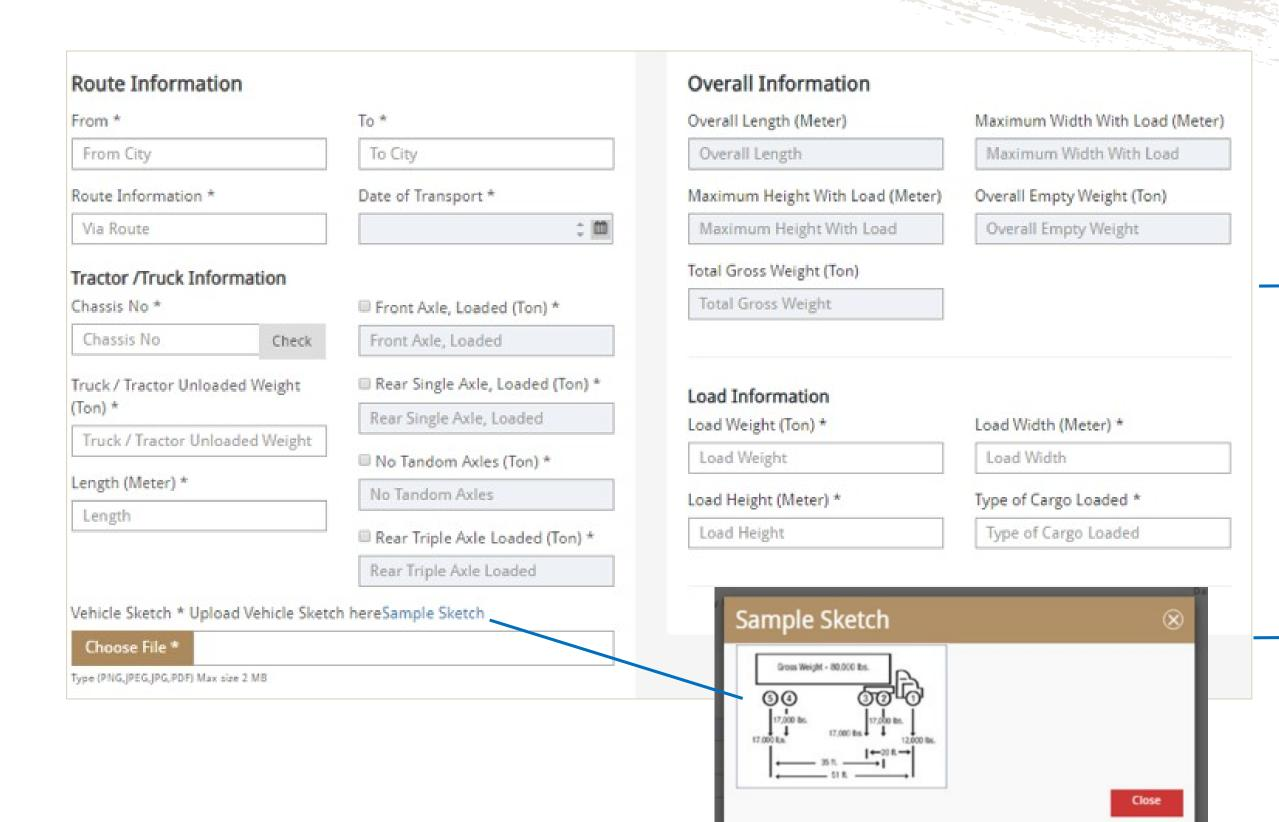
Chassis No : CBF0194BD6000001 Date of : 22/10/2019

Plate No : M Y 4319

Date of Expiry: 21/10/2020

- The first section shows the VOC details of the main trailer, by which the request of the Exceptional Load Permit is initiated.
- The request will proceed only if all trailers required to transport the exceptional load have active and valid VOC cards.

(5) Exceptional Load Permit

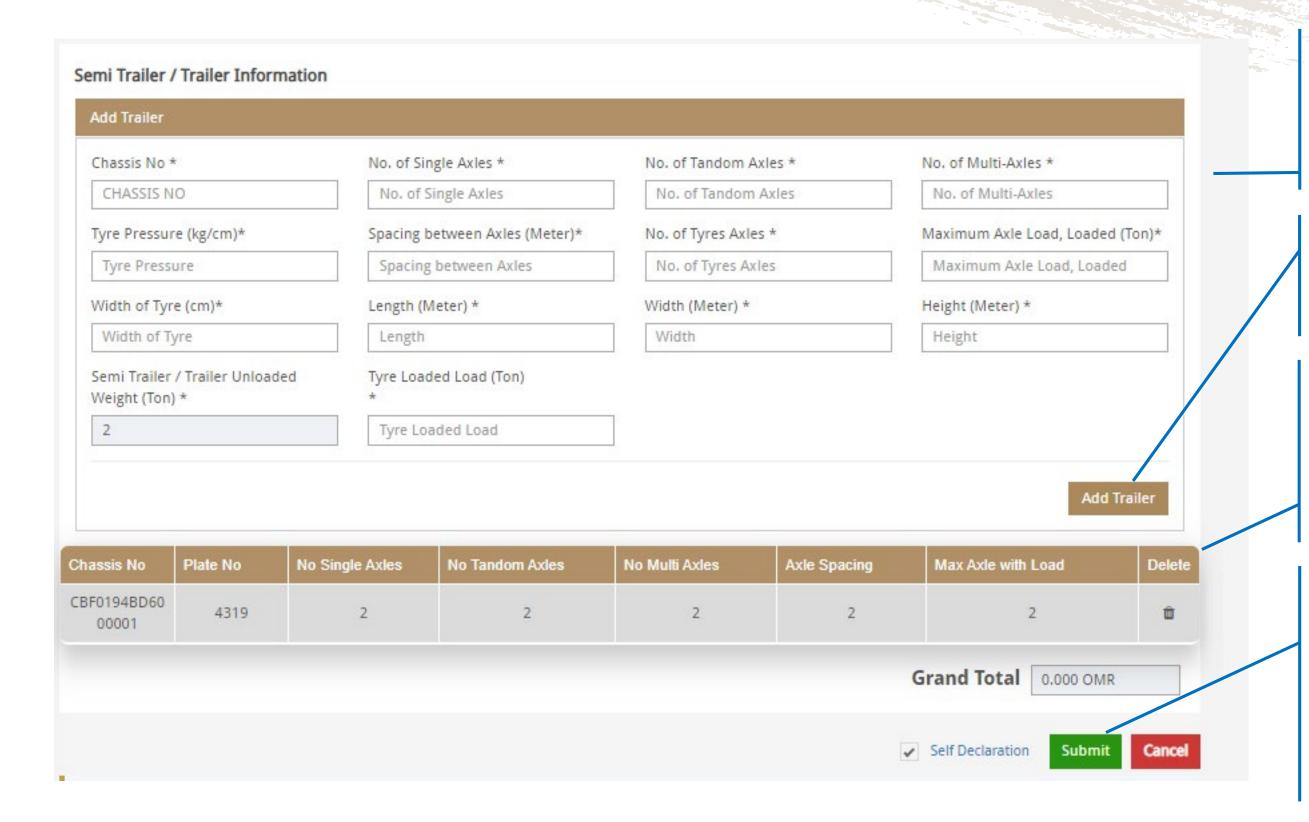


In this section, the user must enter the following:

- 1. Route information
- Tractor-Trailer information and sample sketch
- 3. Vehicle dimensions
- 4. Load information

The user must upload vehicle sketch as it is shown in the figure. The Prime mover is not required to have a VOC

(6) Exceptional Load Permit



The chassis number of the main trailer appears to the user on the screen, the user must complete the trailer details to proceed with the request

User must add all details of each trailer to be listed in the permit request, then click "Add Trailer"

All listed trailers will be shown in the table below. There must be at least one trailer in each permit request

Before moving to the payment step, the user should first check the information in the shown screen.

To continue, click on "Submit" button after you have read and agreed to the "Self Declaration"

(7) Exceptional Load Permit

Users will receive approval notifications through

Platform Notification Center

E-mail

SMS



Validation Send Request Approval Payment Completion

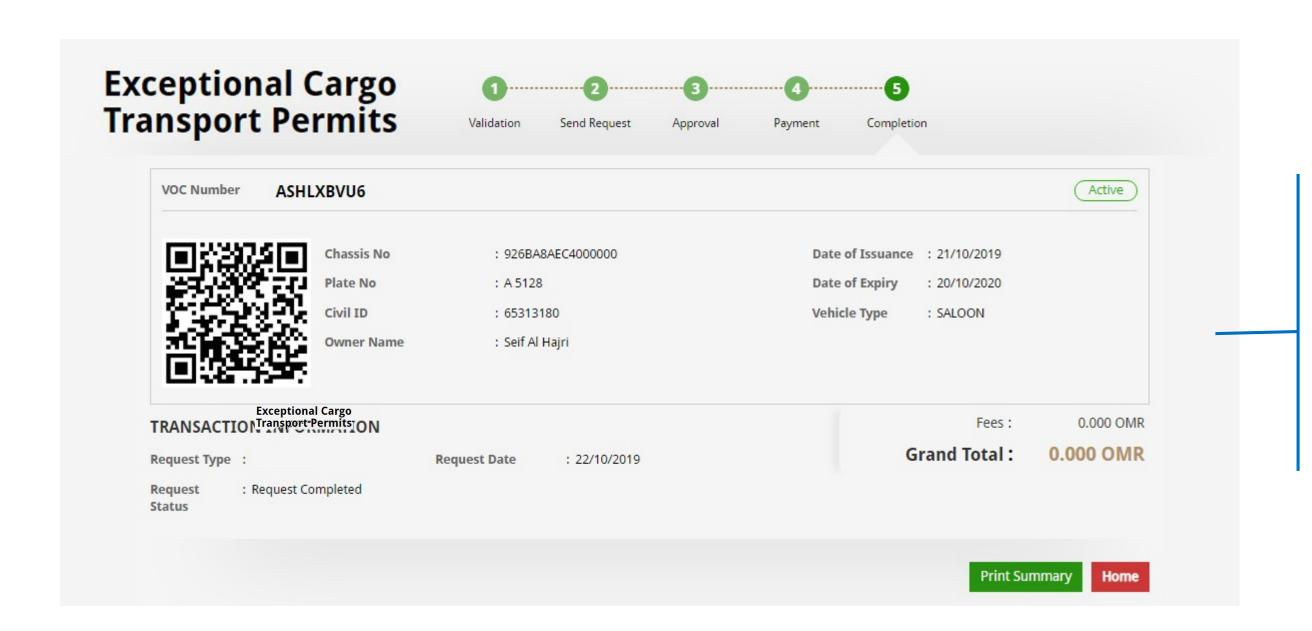
After the system automatically checks with both the Royal Oman Police and Invest Easy systems and the data entered gets validated, the ministry approves the request of exceptional cargo transport permit, and the user will then be transferred to the 'Payment' step.

(8) Exceptional Load Permit



To pay for Exceptional Load Permit, the "Payment gateway" screen will appear to the user and it is required to enter his credit card details, and an OTP number will be sent to his mobile device. The user must type the OTP code sent to him in the payment gateway screen and press the "Proceed" button

(9) Exceptional Load Permit



After payment, request for Exceptional Load Permit is completed, and the user can check the process summary on the shown screen. User can start the process of transporting exceptional cargo on the specified date.

(10) Exceptional Load Permit

	الاسم : يونس للأعمال التجارية		
رقم المركبة: 25F44E25F7000002	رقم التصريح : WAFOZR709		
Details of the Extra heavy loads requested to be Transferred as per Our Letter	تقاصيل الحمولات الكبيرة المطلوب نقلها بموجب كتابنا		
No: WAFOZR709	الرقم : WAFOZR709		
Date : 22-10-2019	التاريخ : 2019-10-22		
Route	المسار		
From : مسقط	من : مسقط		
To : عبری	الي : عبري		
Route : مسقط السريع	عبر الطريق : مسقط السريع		
Date : 2019-11-13	بتاريخ : 11-2019		
Summary	الإجمالي		
Overall Length (Meter): 9	الطول الكلي : 9		
Maximum Width with Load (Meter): 0	أقصبي عرض (متر): 0		
Maximum Height with Load (Meter): 6	اقصبي ارتفاع مع الحمولة (متر): 6		
Overall Empty Weight (Ton): 8	الوزن الكلى الفارغ(طن): 8		
Total Gross Weight (Ton): 11	الوزن الإجمالي (طن): 11		
Load Information	بيانات الحمولة		
Load Type: 3	نوع الحمولة: 3		
Load Weight (Ton): 3	وزن الحمولة (طن): 3		
load height(Meter): 3	إرتفاع الحمولة (متر) : 3		
load width (Meter): 3	عرض الحمولة (متر) : 3		
AXLE LOADS	الأحمال المحورية		
Tractor/ Truck	القاطرة		
Front Axle, Loaded (Ton): 3	المحور الأمامي، مع الحمولة (طن): 3		
Rear Single Axle, loaded (Ton): 3	المحور الخلفي المنفرد مع الحمولة (طن): 3		
Rear Tandom Axle, Loaded (Ton): 3	المحور الخلفي المزدوج، مع الحمولة (طن) : 3		
Rear Triple Axle, Loaded (Ton): 3	المحور الخلفي الثانثي، مع الحمولة (طن) : 3		
Truck / Tractor Unloaded Weight (Ton): 5	وزن القاطرة بدون الحمولة (مثر) : 5		
Semi Trailer / Trailer Unloaded Weight (Ton): 3	وزن نصف المقطورة / المقطورة بدون الحمولة (طن) : 3		
Semi Trailer / Trailer	نصف المقطورة / المقطورة		
Plate No: 4319	رقم اللوحة : 4319		
No. of Single Axles: 3	عدد المحاور المنفردة : 3		
No. of Tandom Axles: 3	عدد المحاور المزدوجة : 3		
Maximum Axle Load, Loaded (Ton): 3	اقصى حمل محورى مع الحمولة: 3		
No. of Multi-Axles (Ton): 3	عدد المحاور المتعددة : 3		
No. of Tires Axles: 3	عدد الإطارات في المحور الواحد: 3		
Spacing between Axles (Meter): 3	المسافة بين المحاور (متر) : 3		
: Tyre Loaded Load	حمل الإطارات مع الحمولة (طن) :		
:(Width of Tire (cm	عرض الإطارات (سم) :		
:(Tire Pressure (kg/Cm width	ضغط الإطارات (كم/ سم عرض):		



User can now print the outbound permit

اخذ موافقة الجهات المختصبة

(11) Exceptional Load Permit



سلطنة عمان فَزارَةِ النَقَّــُ لَا يُعَالَىٰ دائرة النقل البري

رقم إذن الدفع : رقم الطلب : وهم الطلب : 6W8H1C8E1

التاريخ : 22/10/2019 : تم الدفع

نوع المعاملة : فيشام قوحم قن عرصت رقم السجل : 65313180

اسم المنشأة : سيف الهاجري

تاريخ احتساب الرسوم : 22/10/2019

المبلغ المستحق ر.ع	غرامات التاخير ر.ع	الرسوم ر.ع	رقم البطاقة	الإجراء
0.000	0.000	0.000	ASHLXBVU6	فيشها فلوحم لقن حيصت

المبلغ الإجمالي 0.000 ر.ع

ملاحظات

في حالة العدول أو إلغاء الطلب بعد إتمام عملية دفع الرسوم، فلن يتم استرجاع مبلغ الرسوم

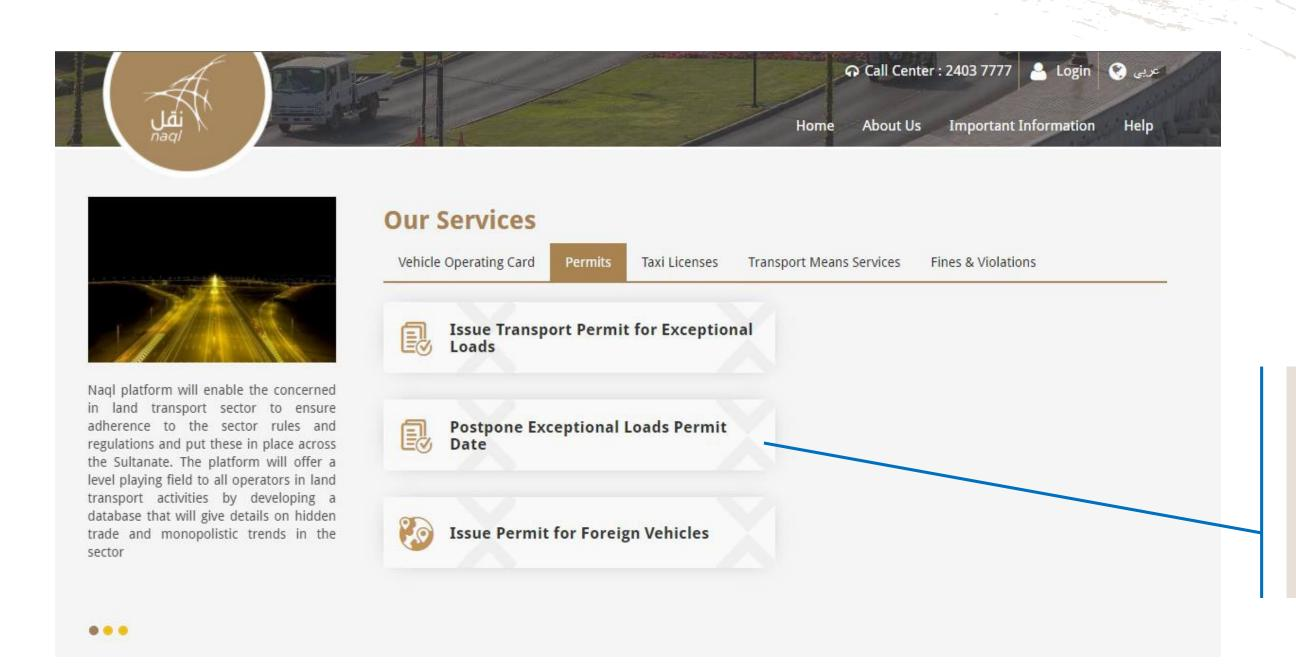
طباعة

The user can also print the payment receipt

Postpone Exceptional Load Transport Permit

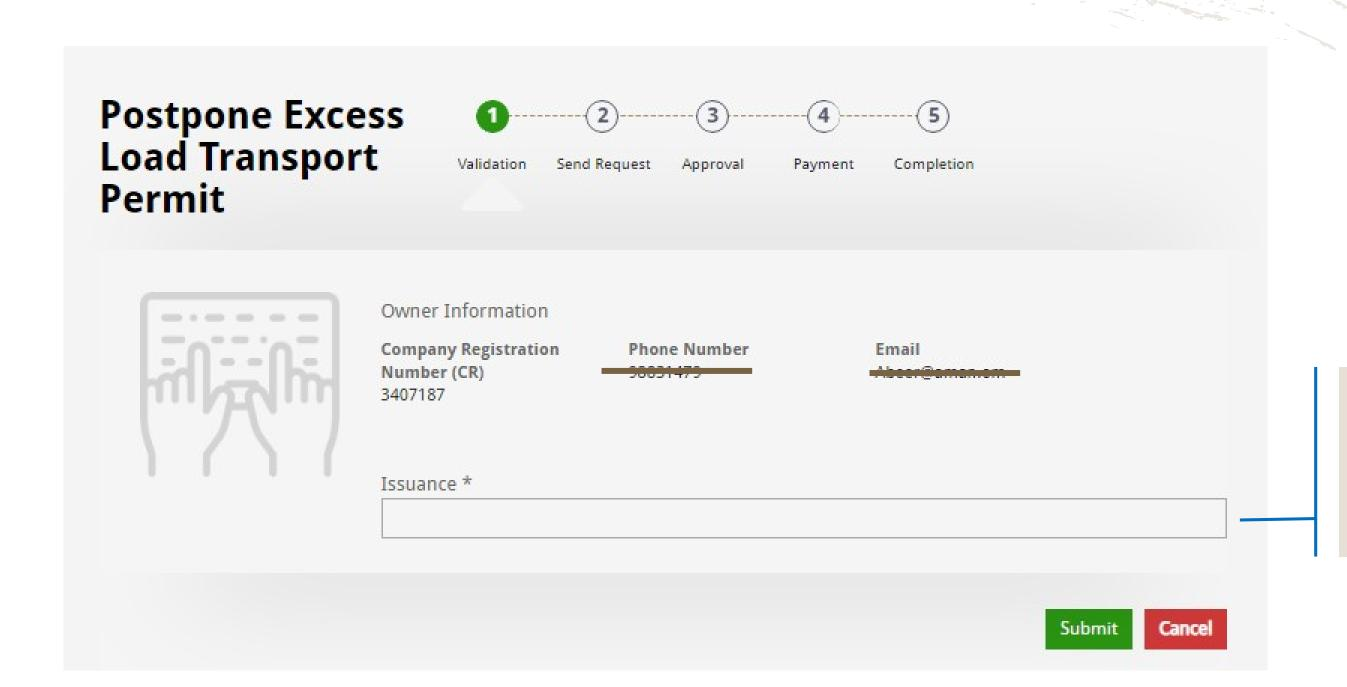
■ Users can modify the date of transporting the exceptional load cargo through this service after obtaining an approval from Royal Oman Police on the updated dates of transportation.

(1) Postpone Exceptional Load Permit



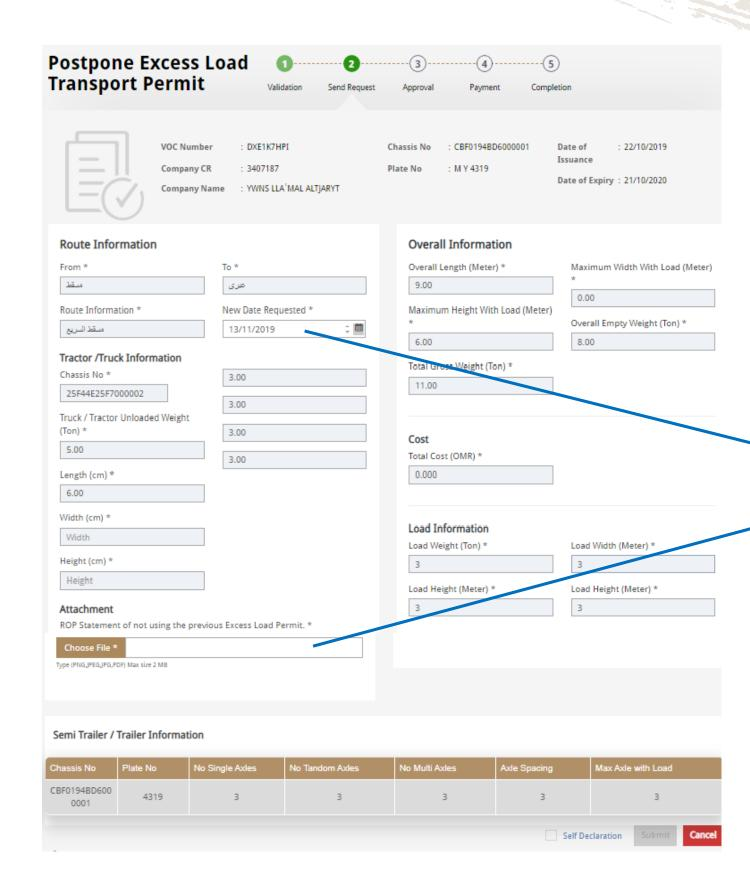
After logging in to the platform by your login ID and password, click here to request to postpone Exceptional Load Permit

(2) Postpone Exceptional Load Permit



The user must enter the issuance number of the Exceptional Load Transport Permit

(3) Postpone Exceptional Load Permit



User must first verify the shown data and change the date to the new desirable one and also attach the ROP statement document.

(4) Postpone Exceptional Load Permit

Users will receive approval notifications through

Platform Notification Center

E-mail

SMS

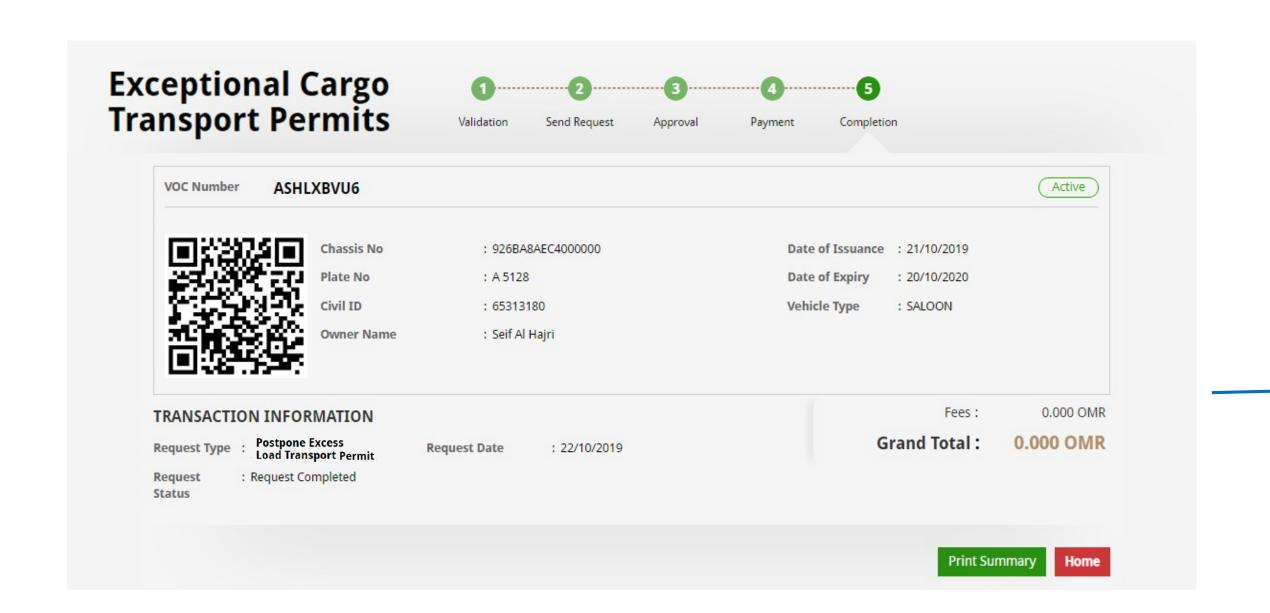
Postpone Excess Load Transport Permit

1 3 4 5

Validation Send Request Approval Payment Completion

After the system automatically checks with both the Royal Oman Police and Invest Easy systems and the data entered gets validated, the ministry approves the request of postponing Exceptional Load Permit, and the user will then be transferred to the 'Payment' step.

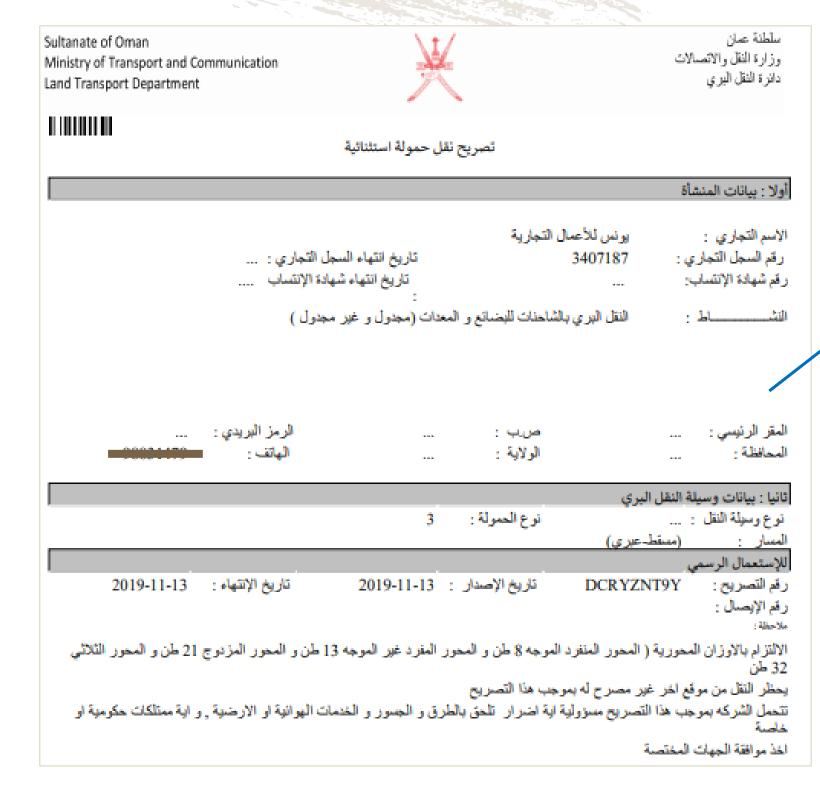
(5) Postpone Exceptional Load Permit



After payment, request for Postpone Exceptional Load Permit is completed, and the user can check the process summary on the shown screen. User can start the process of transporting exceptional cargo on the specified date.

(6) Postpone Exceptional Load Permit

	الاسم : يونس لادُّعمال التجارية
رقم المركبة: 25F44E25F7000002	رقم التصريح: DCRYZNT9Y
Details of the Extra heavy loads requested to be Transferred as per Our Letter	تفاصيل الحمو لات الكبيرة المطلوب نقلها بموجب كتابنا
No : DCRYZNT9Y	الرقم : DCRYZNT9Y
Date : 28-10-2019	التاريخ : 2019-10-28
Route	المسار
From : مسقط	من : مسقط
To : عبر ی	الى : عبرى
Route : مسقط السريع	عبر الطريق : مسقط السريع
Date : 2019-11-13	بتاريخ : 2019-11-13
Summary	الإجمالى
Overall Length (Meter): 9	الطول الكلي : 9
Maximum Width with Load (Meter): 0	أقصى عرض (متر): 0
Maximum Height with Load (Meter): 6	اقصى ارتفاع مع الحمولة (متر): 6
Overall Empty Weight (Ton): 8	الوزن الكلي الفارغ(طن): 8
Total Gross Weight (Ton): 11	الوزن الإجمالي (طن): 11
Load Information	بيانات الحمولة
Load Type: 3	نوع الحمولة: 3
Load Weight (Ton): 3	وزن الحمولة (طن): 3
load height(Meter): 3	إرتفاع الحمولة (متر) : 3
load width (Meter): 3	عرض الحمولة (متر) : 3
AXLE LOADS	الأحمال المحورية
Tractor/ Truck	القاطرة
Front Axle, Loaded (Ton): 3	المحور الأمامي، مع الحمولة (طن): 3
Rear Single Axle, loaded (Ton): 3	المحور الخلفي المنفرد مع الحمولة (طن): 3
Rear Tandom Axle, Loaded (Ton): 3	المحور الخلفي المزدوج، مع الحمولة (طن) : 3
Rear Triple Axle, Loaded (Ton): 3	المحور الخلفي الثانثي، مع الحمولة (طن) : 3
Truck / Tractor Unloaded Weight (Ton): 5	وزن القاطرة بدون الحمولة (متر) : 5
Semi Trailer / Trailer Unloaded Weight (Ton): 3	وزن نصف المقطورة / المقطورة بدون الحمولة (طن) : 3
Semi Trailer / Trailer	نصف المقطورة / المقطورة
Plate No: 4319	رقم اللوحة : 4319
No. of Single Axles: 3	عدد المحاور المنفردة : 3
No. of Tandom Axles: 3	عدد المحاور المزدوجة : 3
Maximum Axle Load, Loaded (Ton): 3	اقصىي حمل محوري مع الحمولة : 3
No. of Multi-Axles (Ton): 3	عدد المحاور المتعددة : 3
No. of Tires Axles: 3	عدد الإطارات في المحور الواحد: 3
:(Spacing between Axles (Meter	المسافة بين المحاور (متر) :
: Tyre Loaded Load	حمل الإطار ات مع الحمولة (طن) :
:(Width of Tire (cm	عرض الإطارات (سم):
:(Tire Pressure (kg/Cm width	ضغط الإطارات (كم/ سم عرض) :

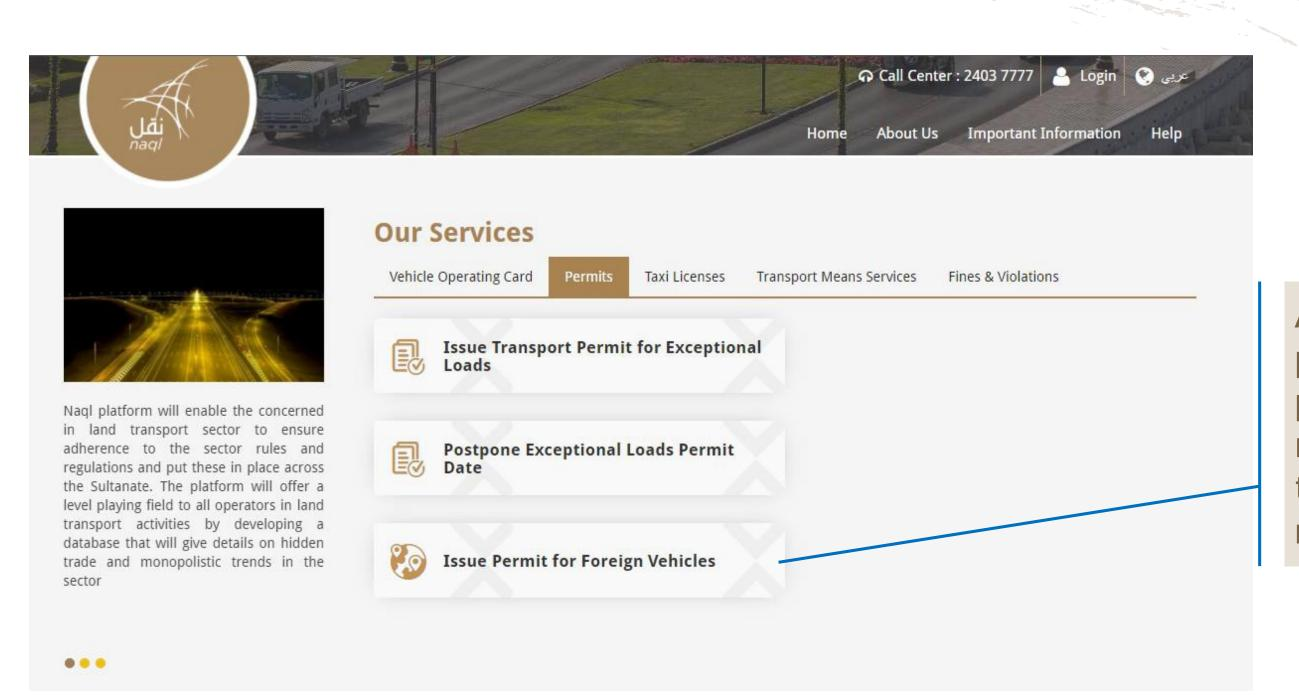


User can now print the outbound permit

Foreign Permits to Stay for More than 7 Days

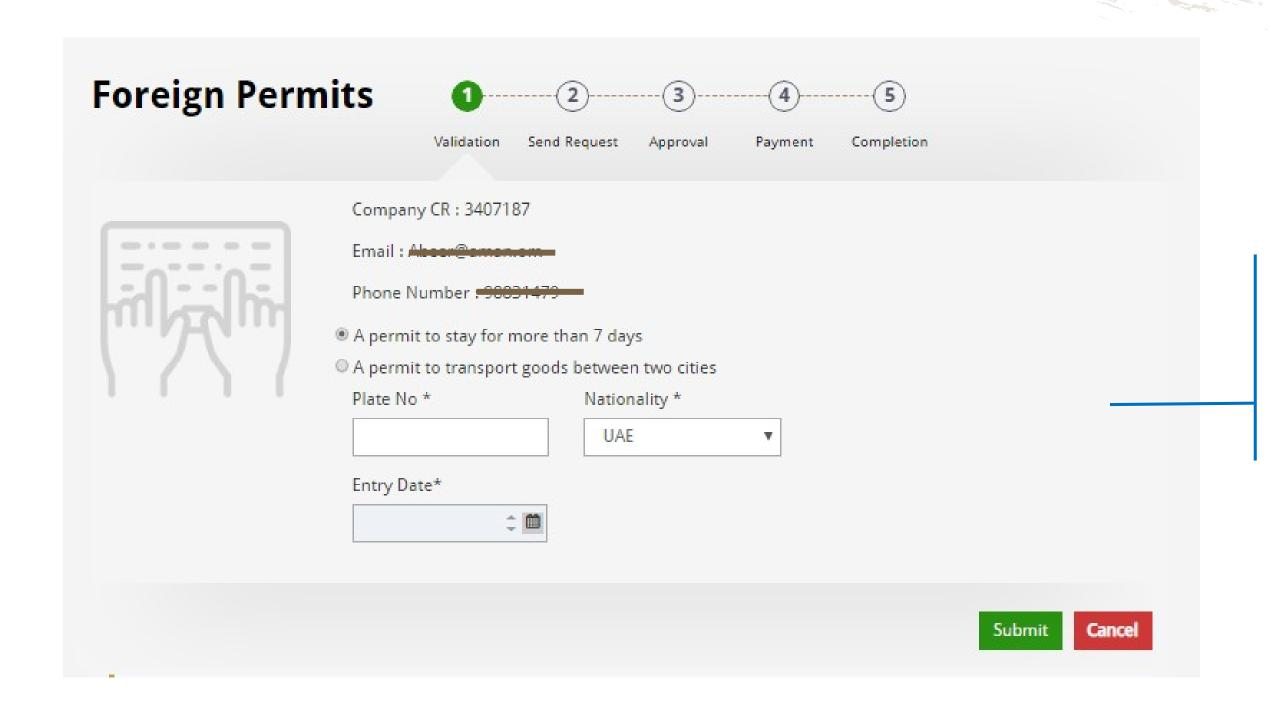
■ Permits issued for foreign vehicles wishing to transport cargo within the Sultanate and need an authorization to stay in the Sultanate for more than seven (7) days.

(1) Foreign Permits to Stay for More than 7 days



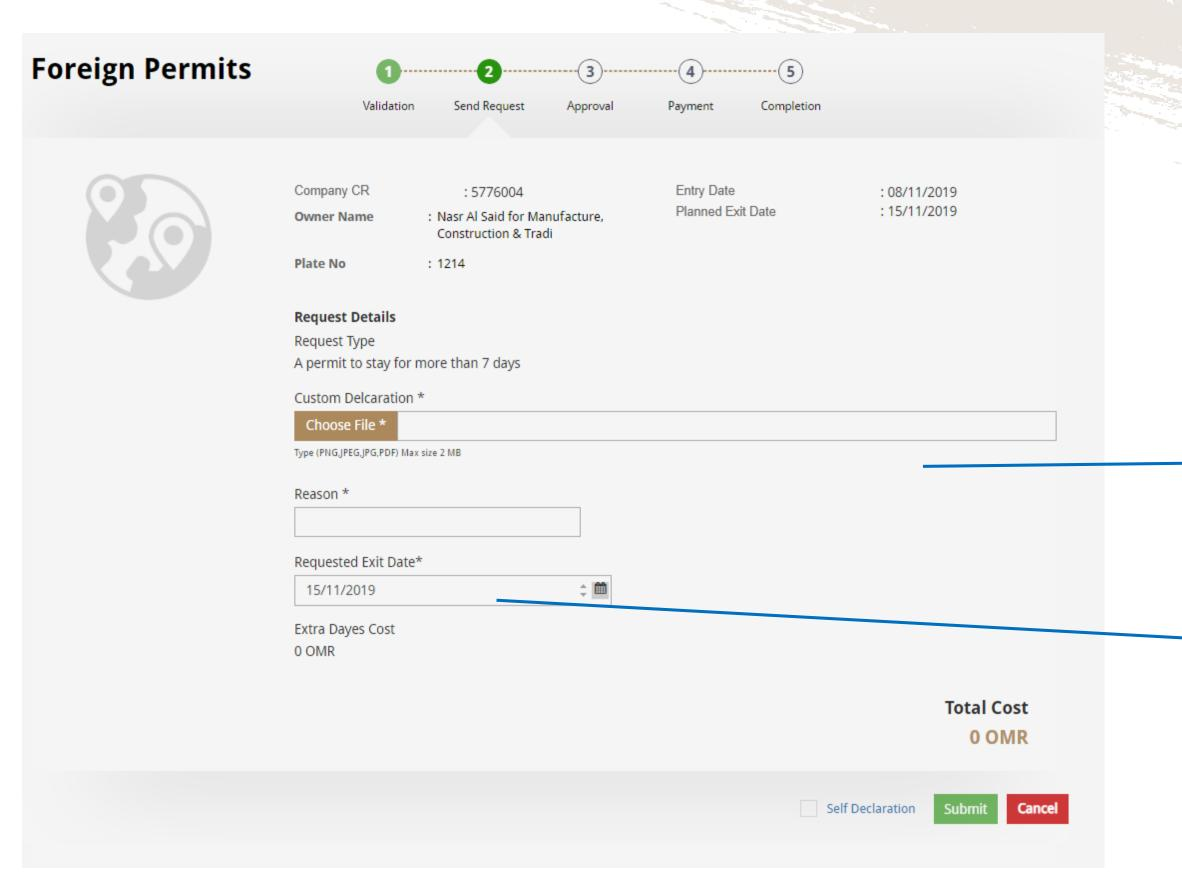
After logging in to the platform by your login ID and password, click here to request for a foreign permit to stay in the Sultanate for more than (7) seven days

(2) Foreign Permits to Stay for More than 7 days



User must enter plate number, nationality and the date of when the foreign vehicle entered the Sultanate


(3) Foreign Permits to Stay for More than 7 days

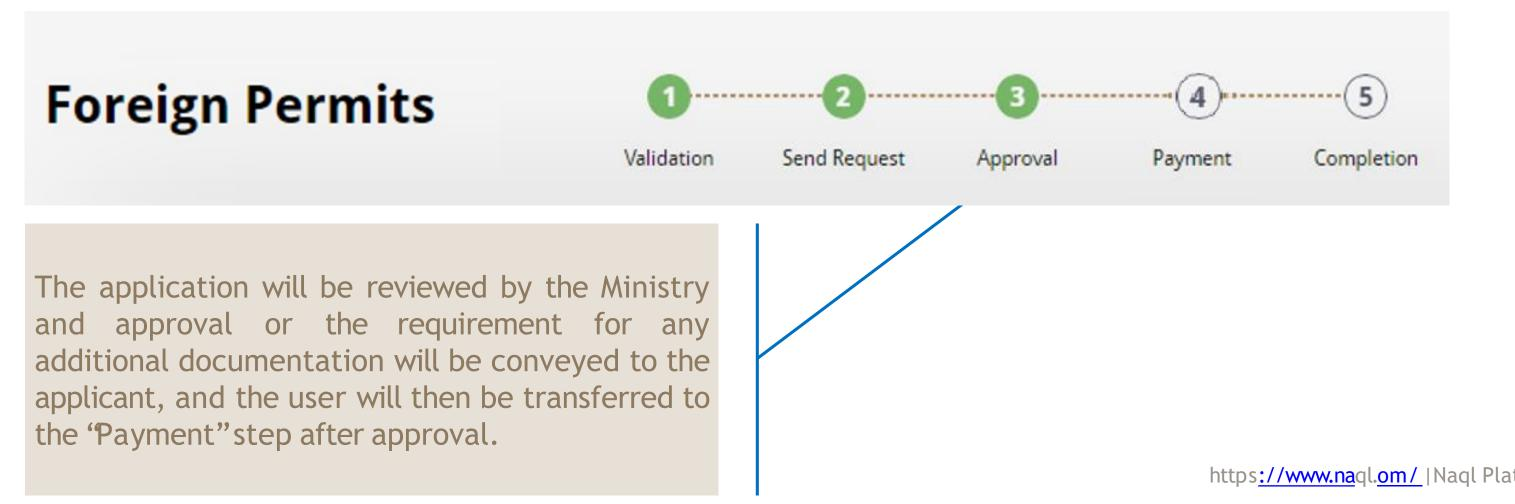


User must enter the entrance permit and mention the reason behind wishing to stay in the Sultanate for more than 7 days.

User then specifies the requested exit date

(4) Foreign Permits to Stay for More than 7 days



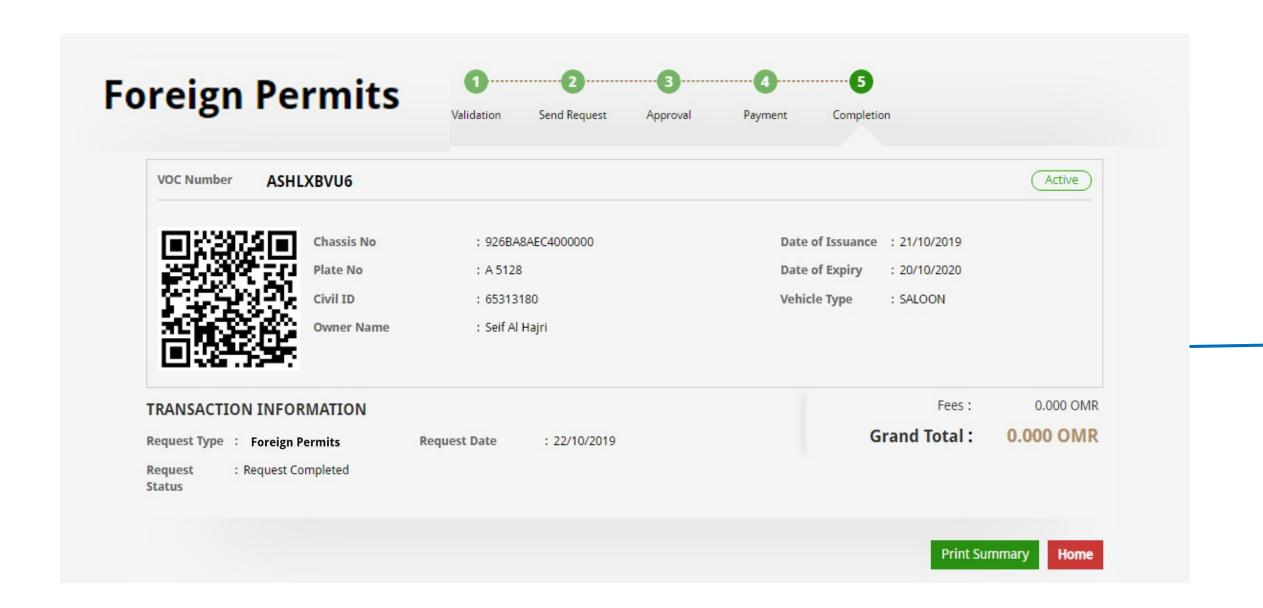


(5) Foreign Permits to Stay for More than 7 days



To pay for the foreign permit, the "Payment gateway" screen will appear to the user and it is required to enter his credit card details, and an OTP number will be sent to his mobile device. The user must type the OTP code sent to him in the payment gateway screen and press the 'Proceed" button

(6) Foreign Permits to Stay for More than 7 days



After payment, request for foreign permit is completed, and the user can check the process summary on the shown screen. User can stay in the Sultanate till the specified date

(7) Foreign Permits to Stay for More than 7 days

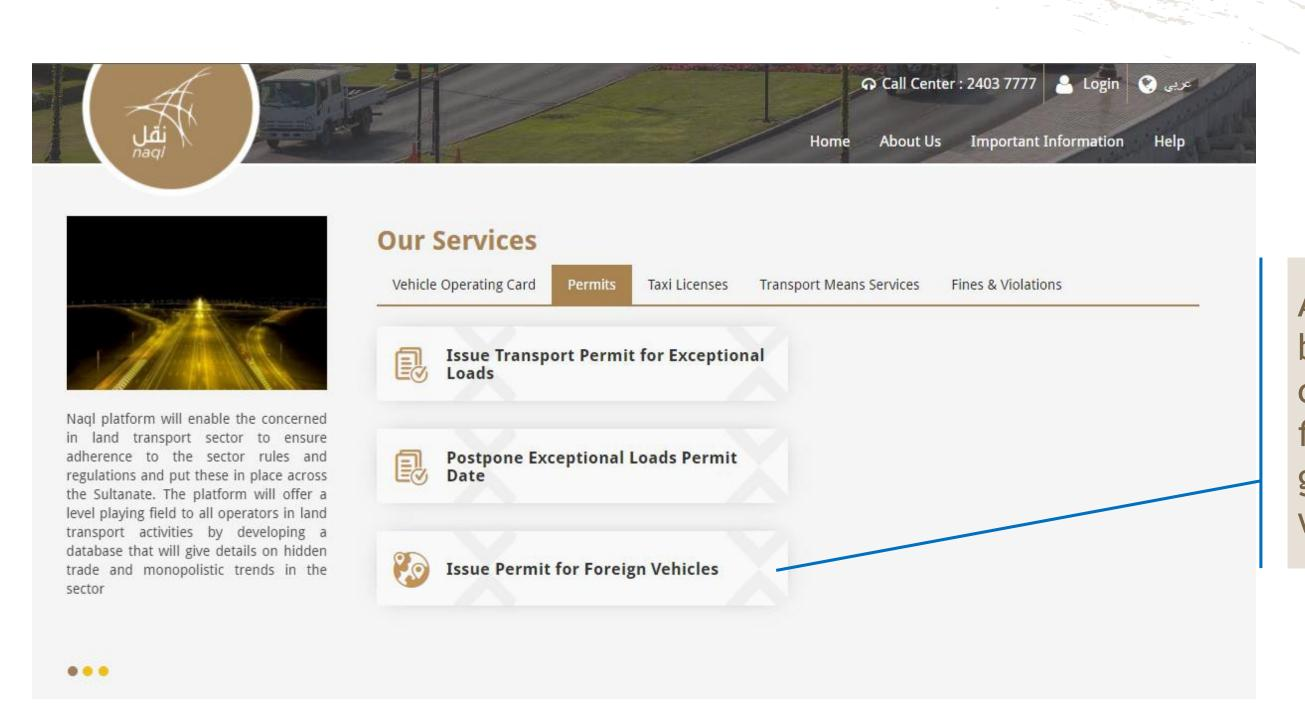


User can now print the receipt

Foreign Permit To Transport Goods Between Two Cities

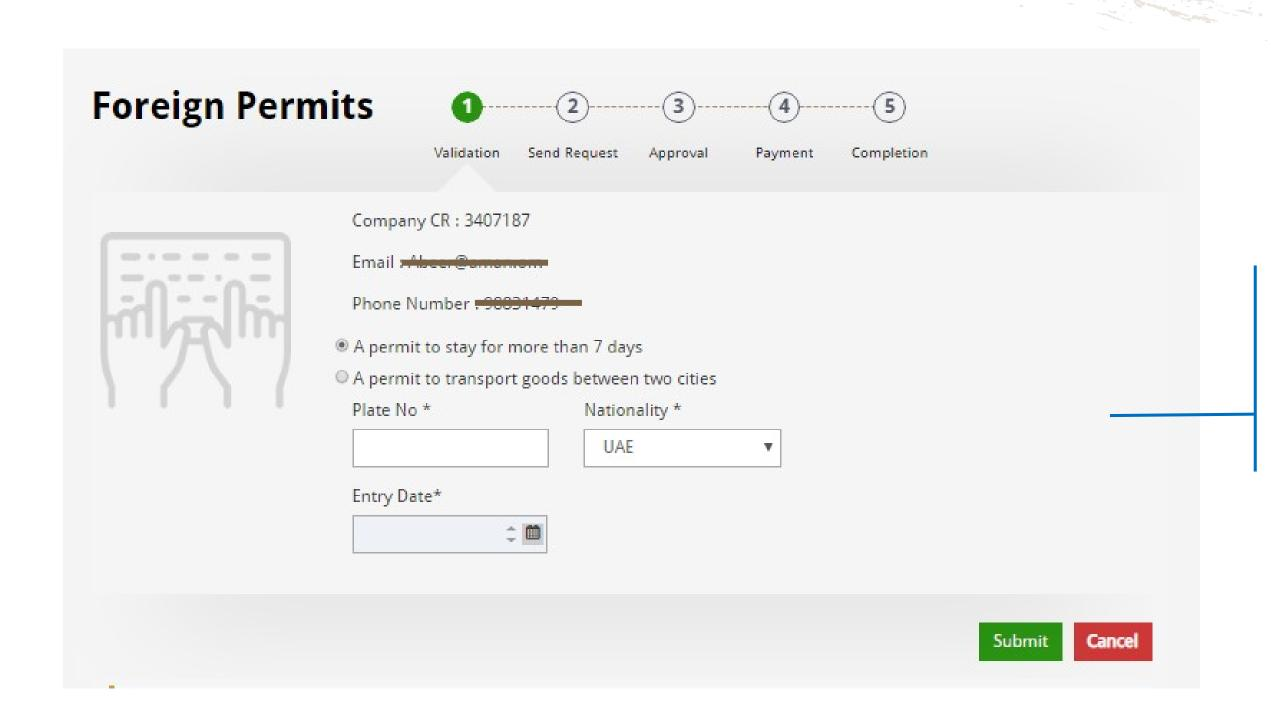
■ Issues permit for foreign vehicles wishing to transport good between two cities within the Sultanate

(1) Foreign Permit to Transport Goods Between Two Cities



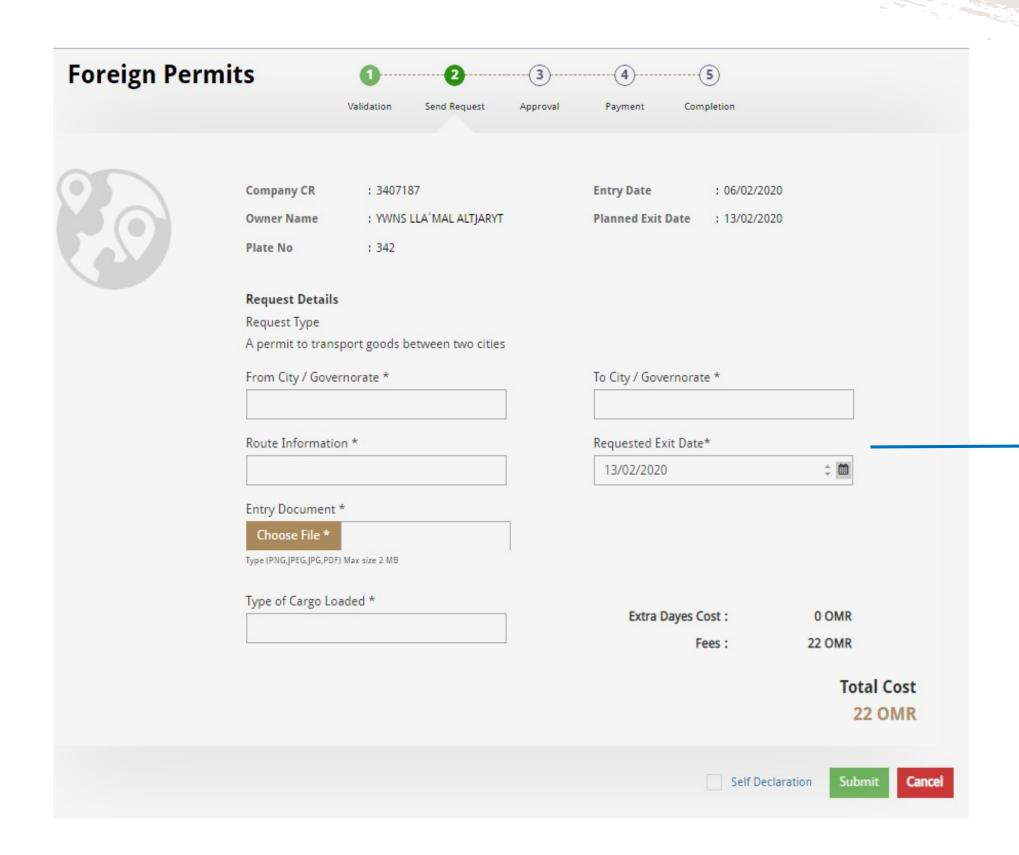
After logging in to the platform by your login ID and password, click here to request for a foreign permit to transport goods between two cities within the Sultanate

(2) Foreign Permit to Transport Goods Between Two Cities



User must enter plate number, nationality and the date of when the foreign vehicle entered the Sultanate

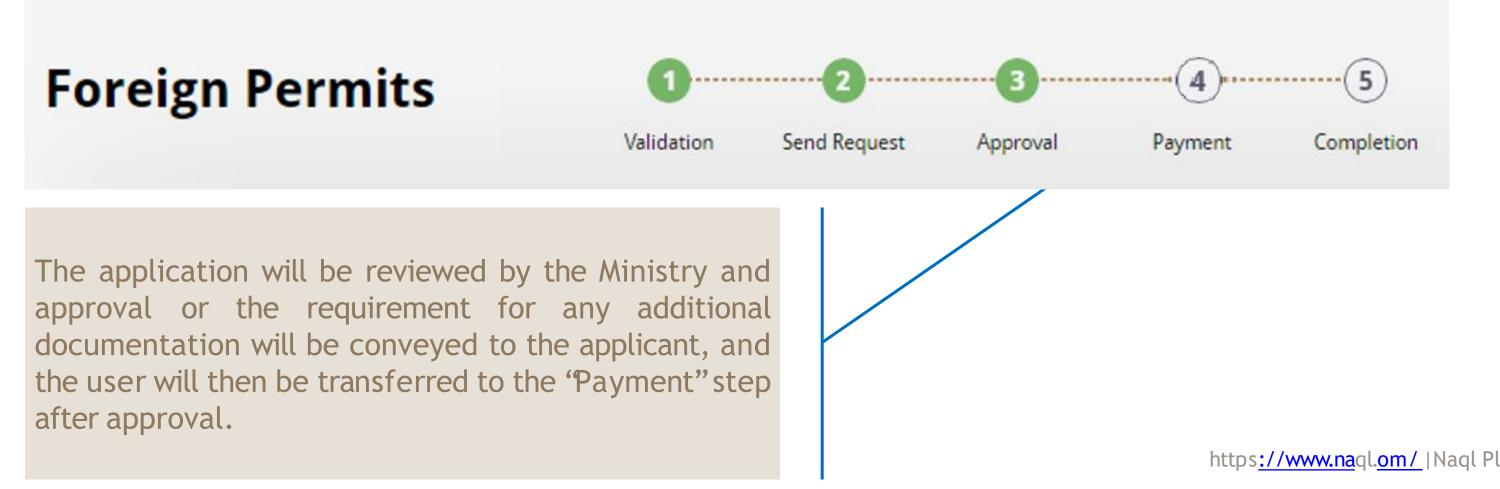
(3) Foreign Permit to Transport Goods Between Two Cities



User must enter all the required data shown on the screen, and attach the entry document to proceed with the process

(4) Foreign Permit to Transport Goods Between Two Cities

Platform Users will receive approval notifications through Notification E-mail SMS Center

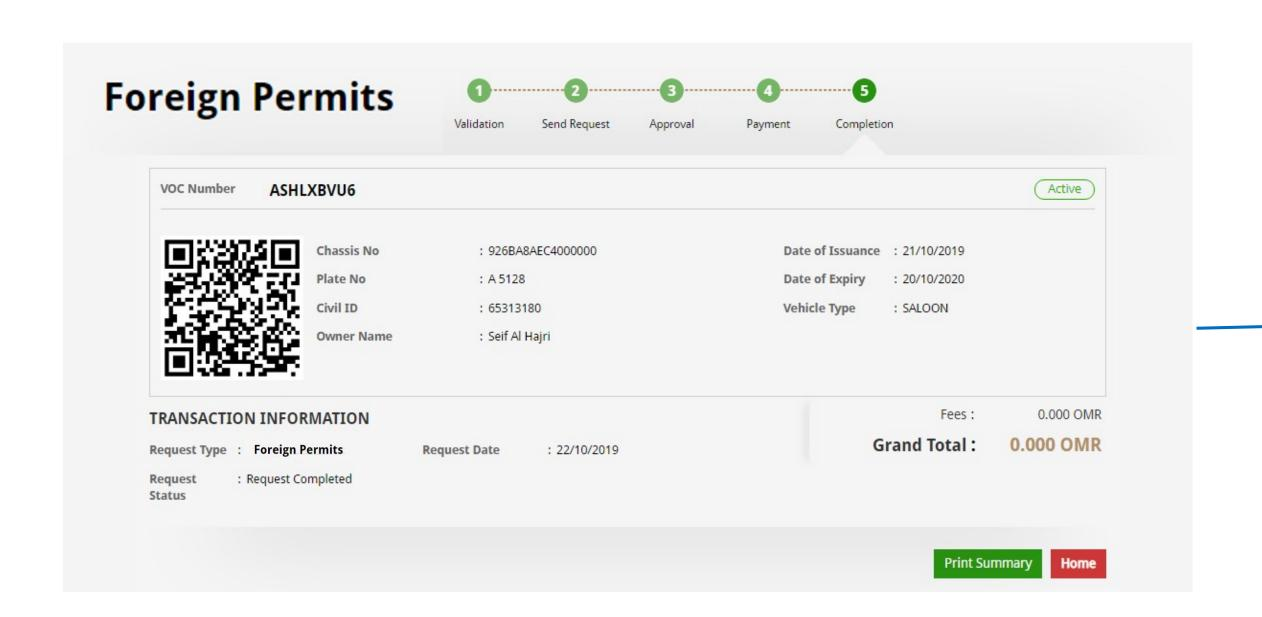


(5) Foreign Permit to Transport Goods Between Two Cities



To pay for the foreign permit, the "Payment gateway" screen will appear to the user and it is required to enter his credit card details, and an OTP number will be sent to his mobile device. The user must type the OTP code sent to him in the payment gateway screen and press the "Proceed" button

(6) Foreign Permit to Transport Goods Between Two Cities



After payment, request for foreign permit is completed, and the user can check the process summary on the shown screen. User can transport goods between two cities in the Sultanate in the specified date

(7) Foreign Permit to Transport Goods Between Two Cities





ســلِـطــــــة عــمــــان وزارة النقل دائــرة النـقــل الـــِــرى

637074442850313254 :

رقم إذن الدفع

23/10/2019 :

التاريخ

: تصريح النقل بين نقطتين لمركبة أجنبية

نوع المعاملة

رقم الطلب

: تم الدفع

إذن الدفع

1204246 :

رقم السجل

اسم المنشأة

23/10/2019:

تاريخ احتساب الرسوم

المبلغ	غرامات	الرسوم	رقم	الإجراء
المستحق ر.ع	التاخير رع	L-3	البطاقة	
10.000	0.000	10.000	1204246	تصريح النقل بين نقطتين لمركبة أجنبية

ى 10.000 ر.ع

المبلغ الإجمالي

ملاحظات

في حالة العدول أو إلغاء الطلب بعد إتمام عملية دفع الرسوم، فلن يتم استرجاع مبلغ الرسوم

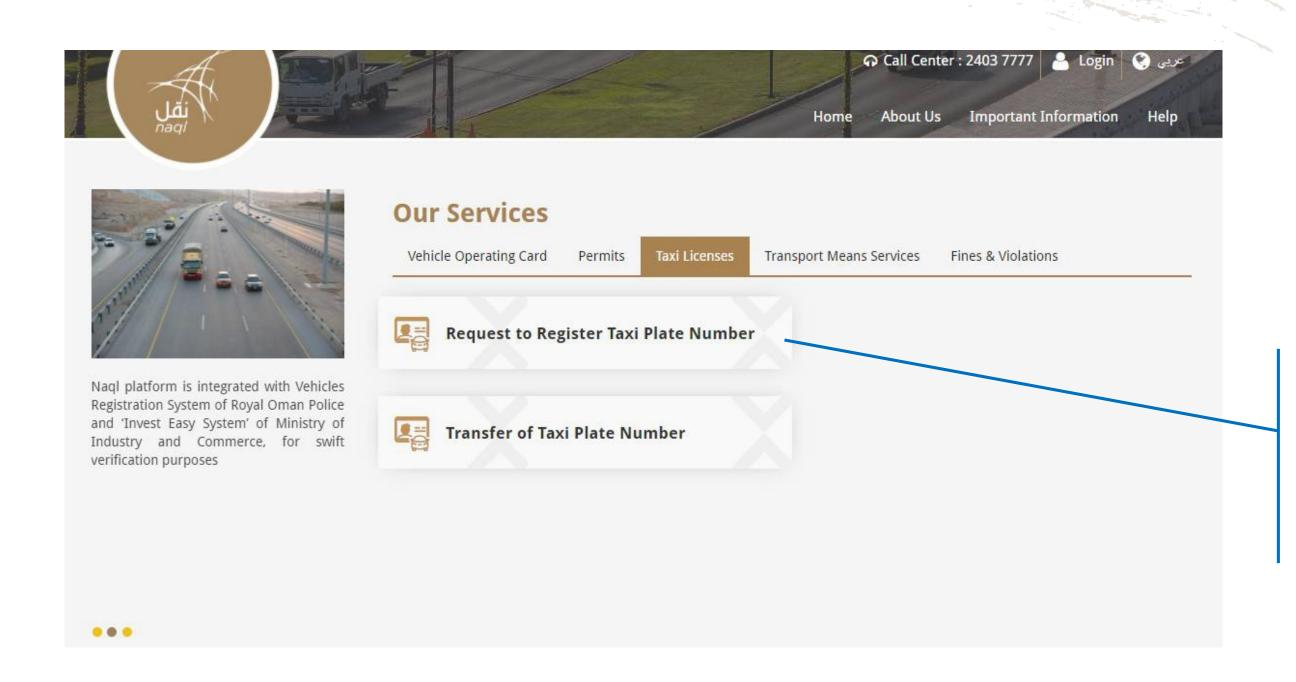
PRINT

User can now print the receipt

Request to Register Taxi Plate Number

It is an electronic approval granted by the Ministry of Transport through the platform to complete the procedures for registering a taxi in the vehicle registration system of the Royal Oman Police. This service allows individuals who have not previously practiced the taxi activity to obtain the taxi license by attaching the required documents and hence verifying whether they fulfill the conditions stated in the executive regulations of the Land Transport Law. The Ministry will verify as well through the records attached the vehicle's suitability for practicing taxi activity

(1) Request to Register Taxi Plate Number



After logging in to the platform by your login ID and password, click here for requesting to register a taxi plate number

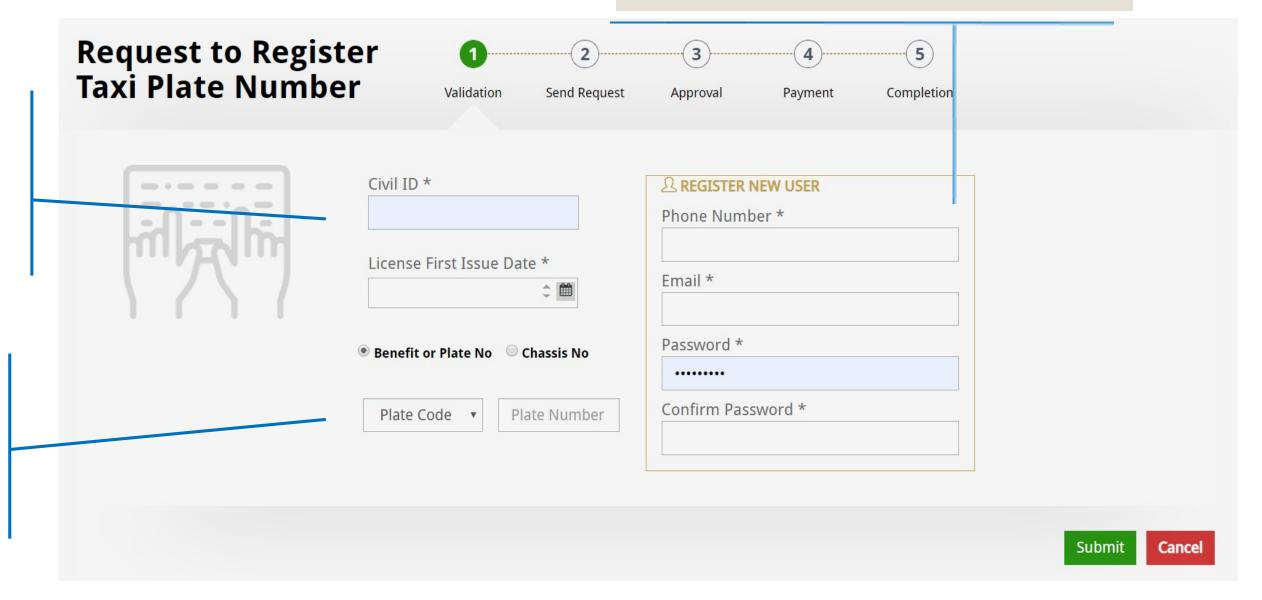
(2) Request to Register Taxi Plate Number

Here the user's personal information is entered in order to create a new account on the platform

The Owner must enter both:

- ID card number
- License first issue date

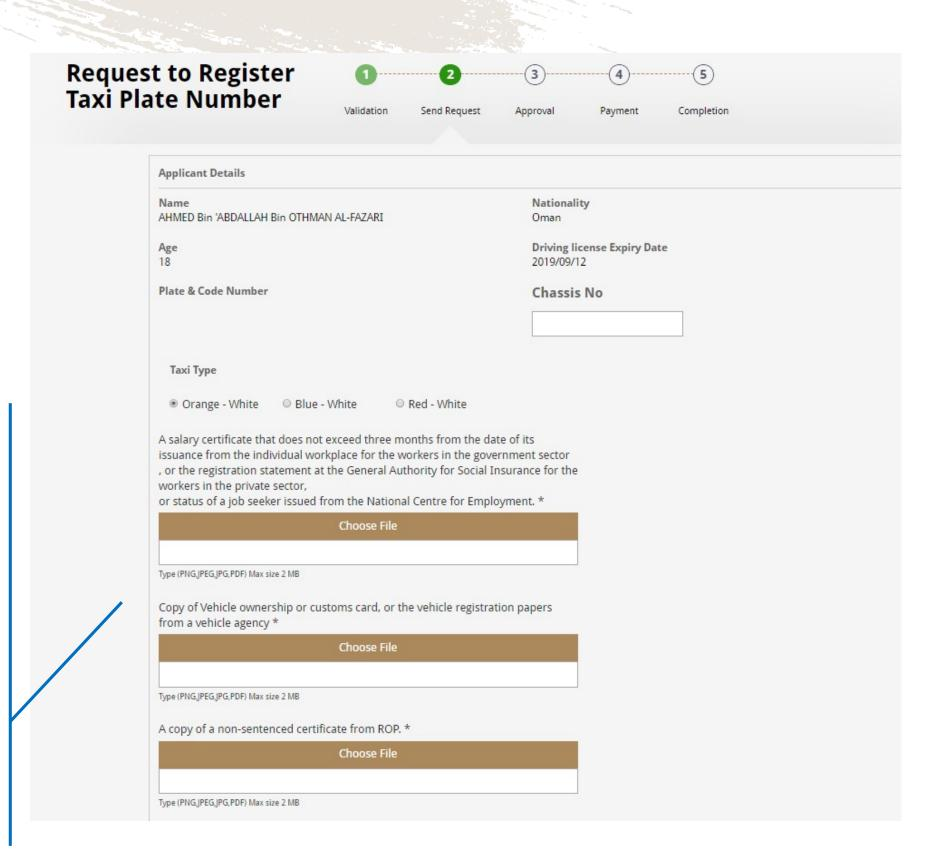
When entering vehicle information, the user is required to enter either the plate number and code or the chassis number.



(3) Request to Register Taxi Plate Number

To request for registration, Owner must:

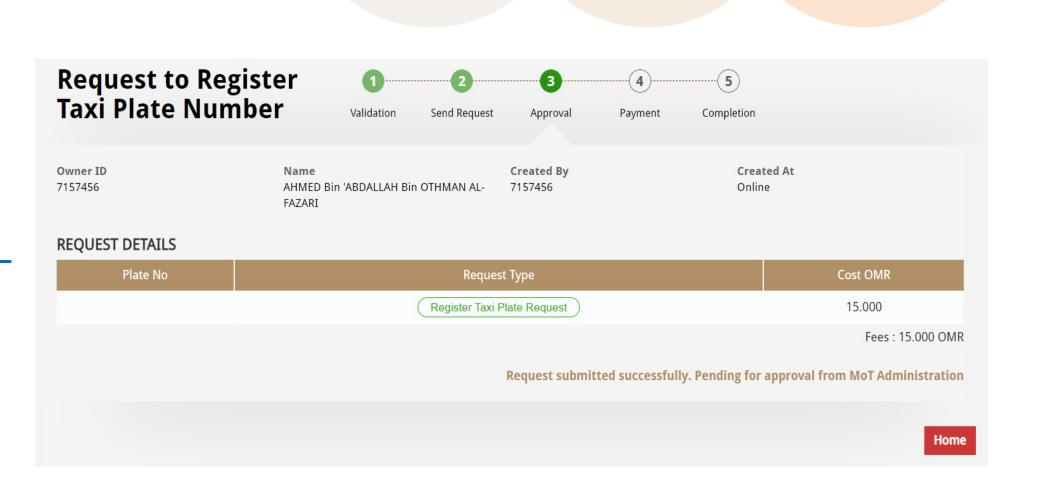
- 1. Attach a recent copy of his salary (or proof of income)
- 2. A copy of the vehicle's ownership or registration request
- 3. A copy of a non-sentenced certificate from ROP
- 4. A copy of the contract with taxi services operator
- *Any of the requirements may be added or deleted based on any updates to the Land Transport Law



(4) Request to Register Taxi Plate Number

Users will receive approval notifications through

After the system automatically checks with Royal Oman Police system and the data entered gets validated, the ministry approves the request for registering taxi plate number, and the user will then be transferred to the "Payment" step.



E-mail

Platform

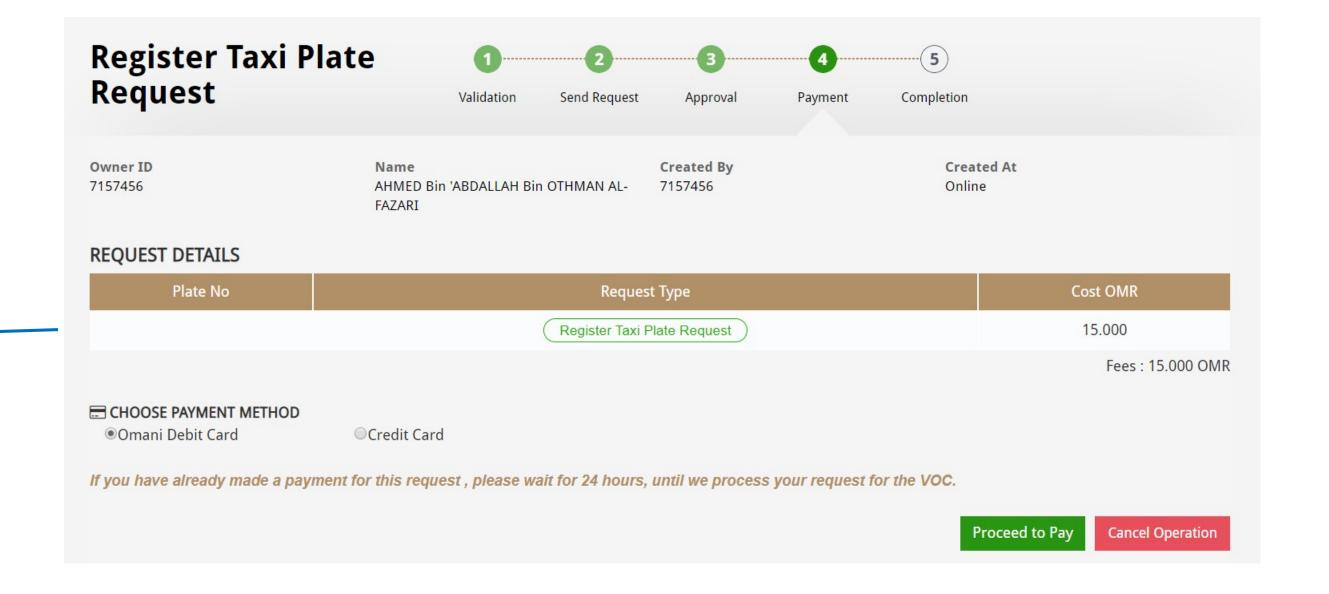
Notification

Center

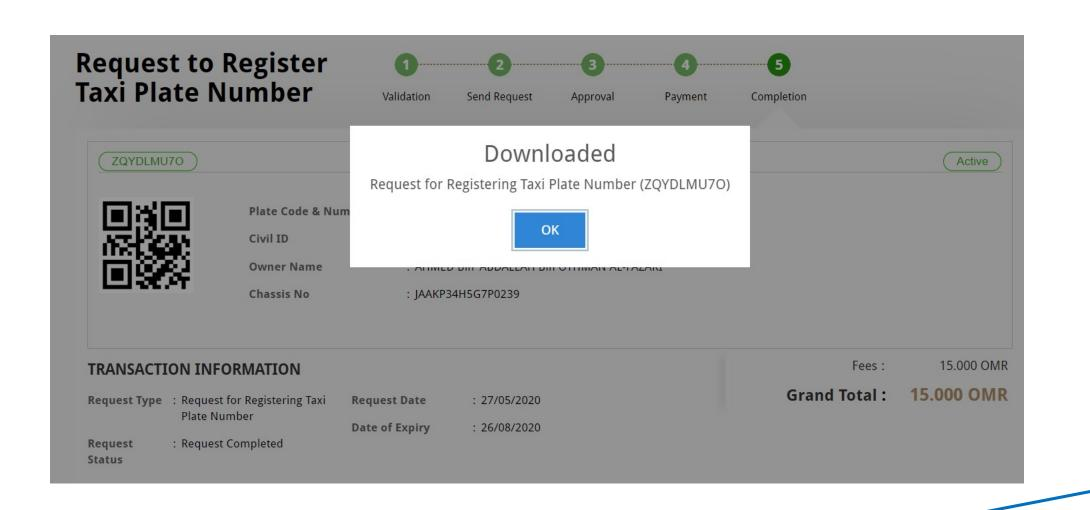
SMS

(5) Request to Register Taxi Plate Number

A fee for registering a taxi plate number must be paid for a vehicle's' operating card to be issued later



(6) Request to Register Taxi Plate Number



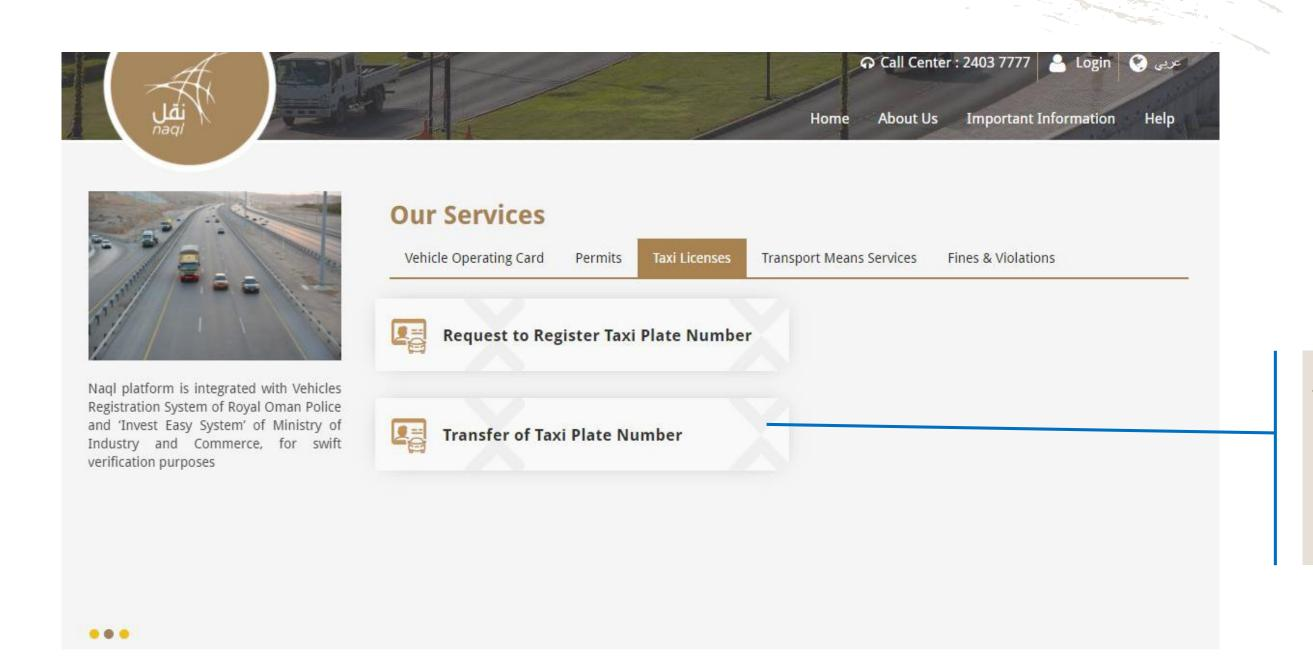
User can now print the outbound approval



Request to Transfer a Taxi Plate Number

It is an electronic approval granted by the Ministry of Transport through the platform to complete the procedures for registering a taxi in the vehicle registration system of the Royal Oman Police. This service allows individuals to transfer the benefit number or an existing taxi plate number or a taxi vehicle operating card to a new beneficiary. The Owner will be requested to attach the required documents to verify whether the new beneficiary fulfills the conditions stated in the executive regulations of the Land Transport Law. The Ministry will verify as well through the records attached the vehicle's suitability for practicing taxi activity, like the vehicle's model and the engine capacity. The Vehicle Operating Card that will be issued to the new beneficiary after the successful registration of the taxi vehicle in ROP Vehicle Registration System is considered as a license for the individual to practice the taxi activity.

(1) Request to Transfer a Taxi Plate Number



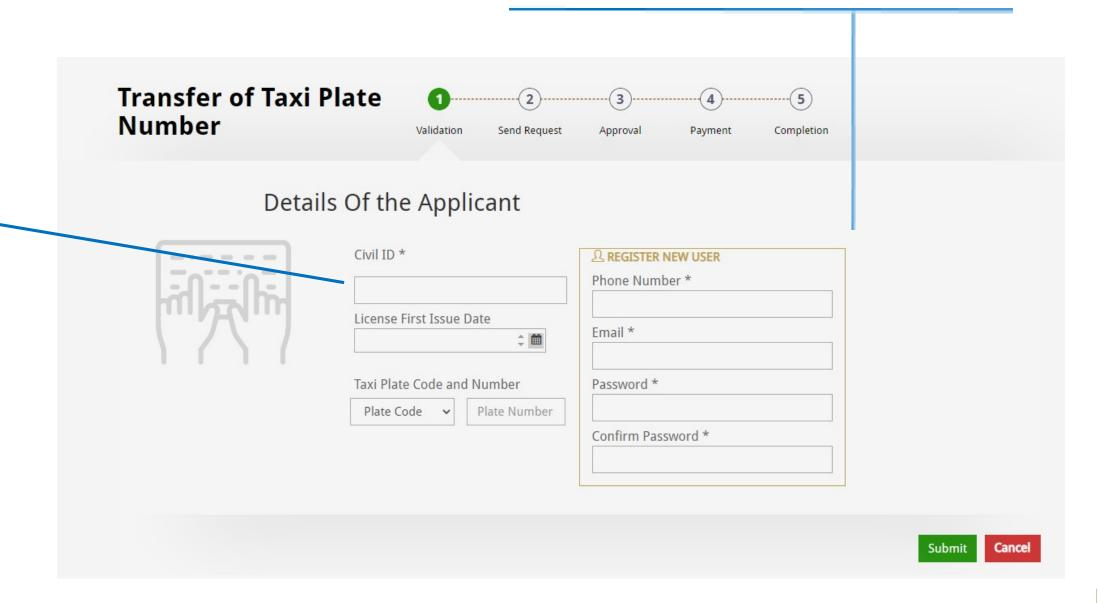
After logging in to the platform by your login ID and password, click here for requesting to transfer a taxi plate number

(2) Request to Transfer a Taxi Plate Number

Here the user's personal information is entered in order to create a new account on the platform

The Owner must enter both:

- Civil ID card number
- License First Issue Date
- Taxi Plate Code and Number



(3) Request to Transfer a Taxi Plate Number

(3)

Approval

Payment

Send Request

-(5)

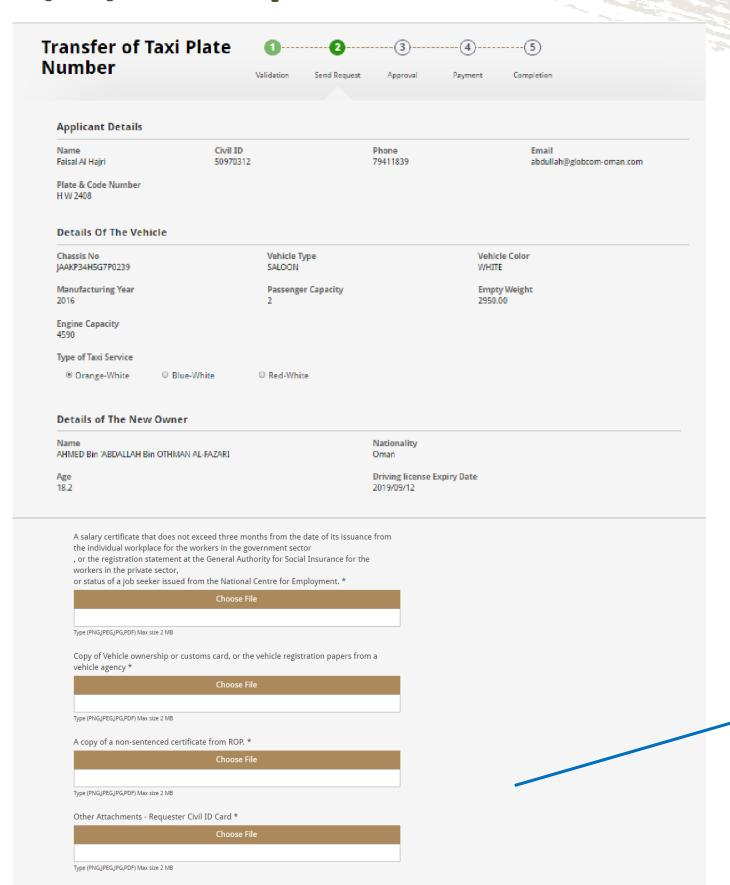
Completion

Transfer of Taxi Plate

Number

Applicant Details Civil ID Phone Faisal Al Hajri 50970312 79411839 abdullah@globcom-oman.com Plate & Code Number H W 2408 **Detailes Of New Owner And Vehicle** Chassis Number of the vehicle to be used for the Taxi Activity Details of the new owner and Chassis No vehicle to be added here Civil ID * License First Issue Date * Civil ID Phone Number * Email * Phone Email Cancel

(4) Request to Transfer a Taxi Plate Number



Requested documents for the new owner:

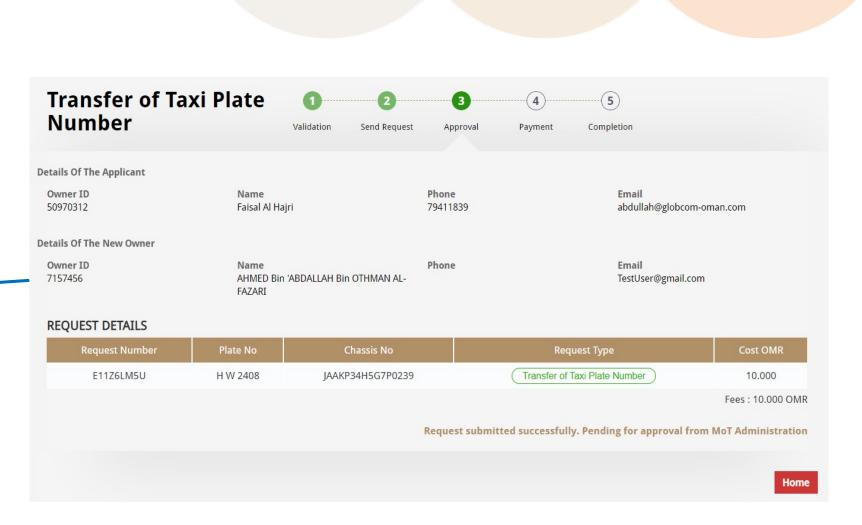
- 1. A status of a job seeker issued from the Ministry of Labour.
- 2. Or a salary certificate that does not exceed three months (proof of income)
- 3. A copy of Vehicle ownership or custom card, or the vehicle registration papers.
- 4. A copy of the contract with taxi services operator
- 5. And the requestor's Civil ID Card.

*Any of the requirements may be added or deleted based on any updates to the Land Transport Law.

(5) Request to Transfer a Taxi Plate Number

Users will receive approval notifications through

After the system automatically checks with Royal Oman Police system and the data entered gets validated, the ministry approves the request for transferring taxi plate number, and the user will then be transferred to the 'Payment' step.



E-mail

Platform

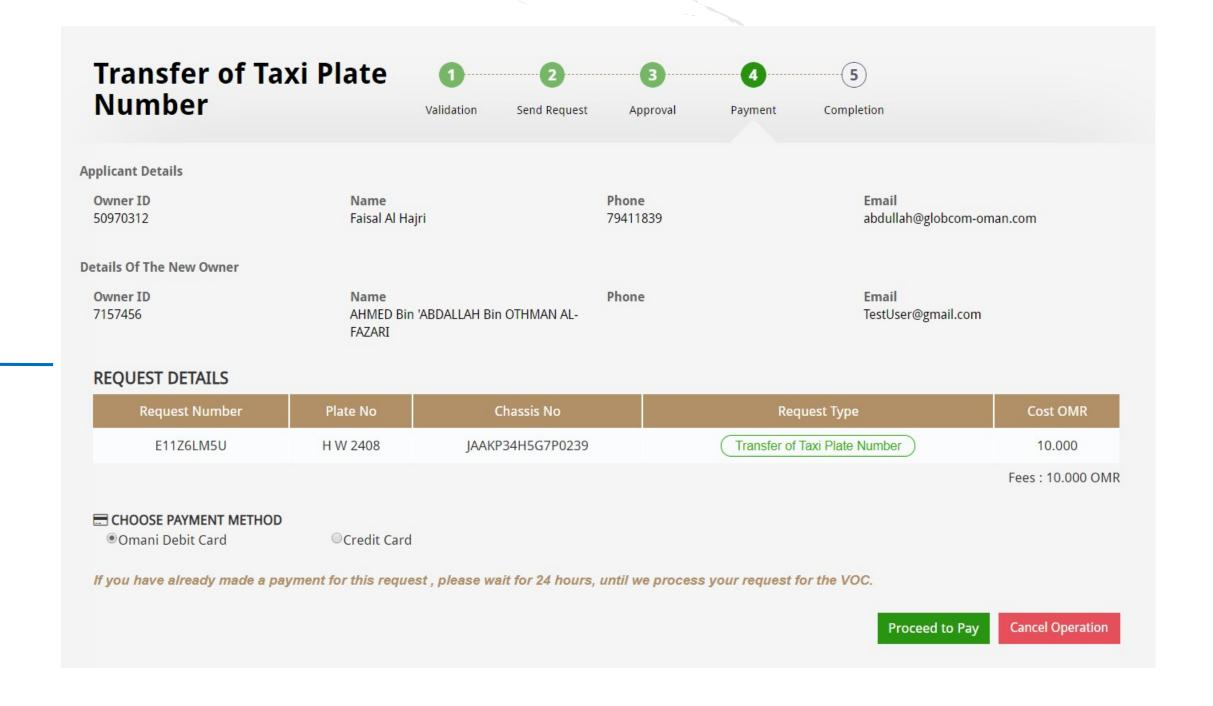
Notification

Center

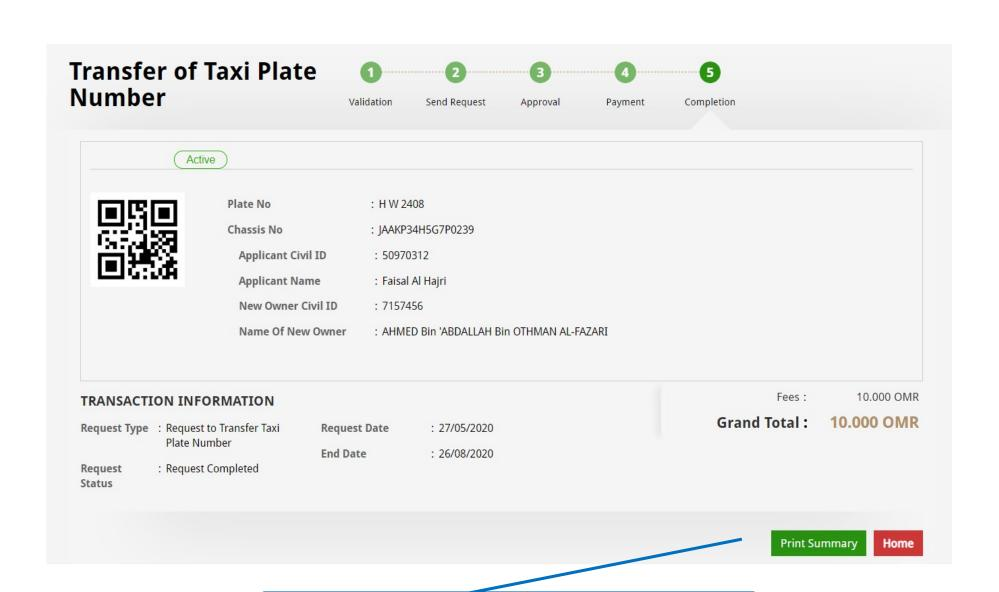
SMS

(6) Request to Transfer a Taxi Plate Number

A fee for transferring the taxi plate number must be paid.



(7) Request to Transfer a Taxi Plate Number



User can now print the outbound approval

Sultanate of Oman

Ministry Of Transport

Land Transport Department



سلطنة عسان

وزارة النقل

دانسرة الشقل البيسري

الموافقة بالتنازل عن لوحة أجرة

القاضل/ مدير إدارة تسجيل العركيات . المحا

الإدارة العامة للمرور - شرطة عمان المنطاتم

تود إفادتكم يالموافقة على نقل تسجيل لوحة الأجرة وقفا للبياتات التالية:

	ييقات المقازل	
	يوسف المعروفي	الأسم
Ţ	87621212	الرقع العدني
	A S 8051	رقم لوحة الأجرة

بيلك الطائل له والمركبة				
8	والزراقي	- I'dan		
	3166	الرقع العشني		
	19D4E29012000	رقم القاعدة (الشامس)		
33	۔ لیعنں	توع الأجرة أحسر		

	للإمثصال الرممي
رقم الموافقة	BAMT4QBAC
تاريخ الإصدار	29/03/2020
تاريخ الانتهاء	28/06/2020

مازعظاتم

- تعتبر عقد الموافقة بعثم المثغية إذا تبين الإلى:
 - وجود راقع منفعة الغر المحالف
- وجود مخالفة قيدة مرعيه تعت تاثير الغمر أو السغتر أو أي مؤثر عظني لدى المثلال لهر
- لايتم استرجاع الرسم المثلى المطرع في متصة لكل لمكتم الطلب للمصول على هذه المواطلة.
 - المكافر عليه الموافقة سيارية للمنا الرائة التمور من كاريقه
- في حال تجاوز عمر المراتية عشر سلوات بالثرم علم الطلب باستيدائها غلال ملة من تاريخه.
- بشترط مطبور الطرقين والمنتزل والمنتزل ثام أمام إدارة تسجيل المرابيات بشرطة عمان السلطانية.
- خرورة استفراج يطاقة تشفيل للمرتبة من طعمة نقل بعد استثمال إجراءات الثلال في شرطة عمال السلطانية.
 - أي كشط أو تنفيل أو حقف يتغي هذه الموافقة.



عارة النظر النبية | 24321843/24321857/ 24321853 النبية |

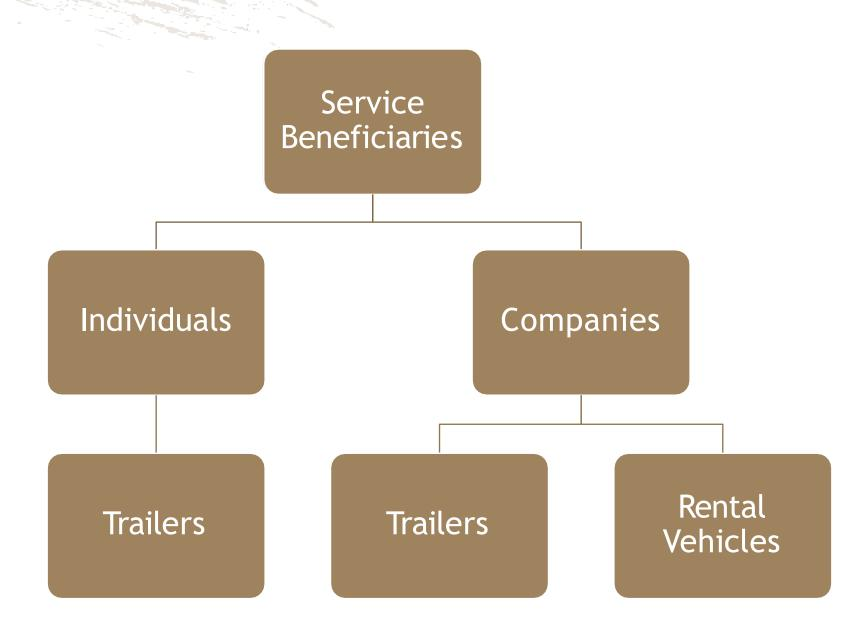
Transport Mean Services

Registration of Trailers and Rental Vehicles

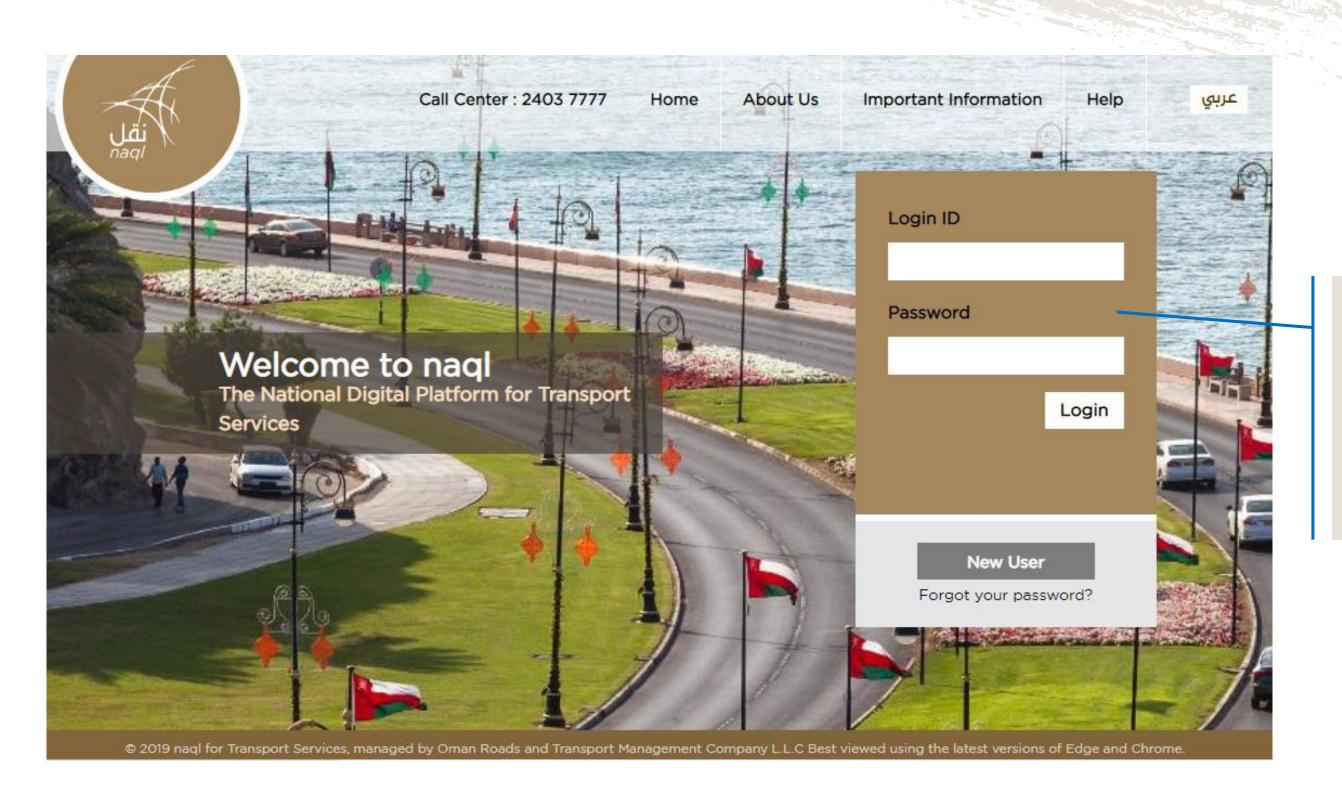
Registration of Trailers & Rental Vehicles

Service Explanation

- It is an approval issued by The Ministry of Transport to register trailers and rental vehicles for the purpose of registering the means of transport with the Royal Oman Police
- The Application is submitted through the Naql platform by the owner of the means of transportation and is reviewed and approved by the ministry
- After the vehicle owner receives the approval, he goes to the Royal Oman police to register the vehicle

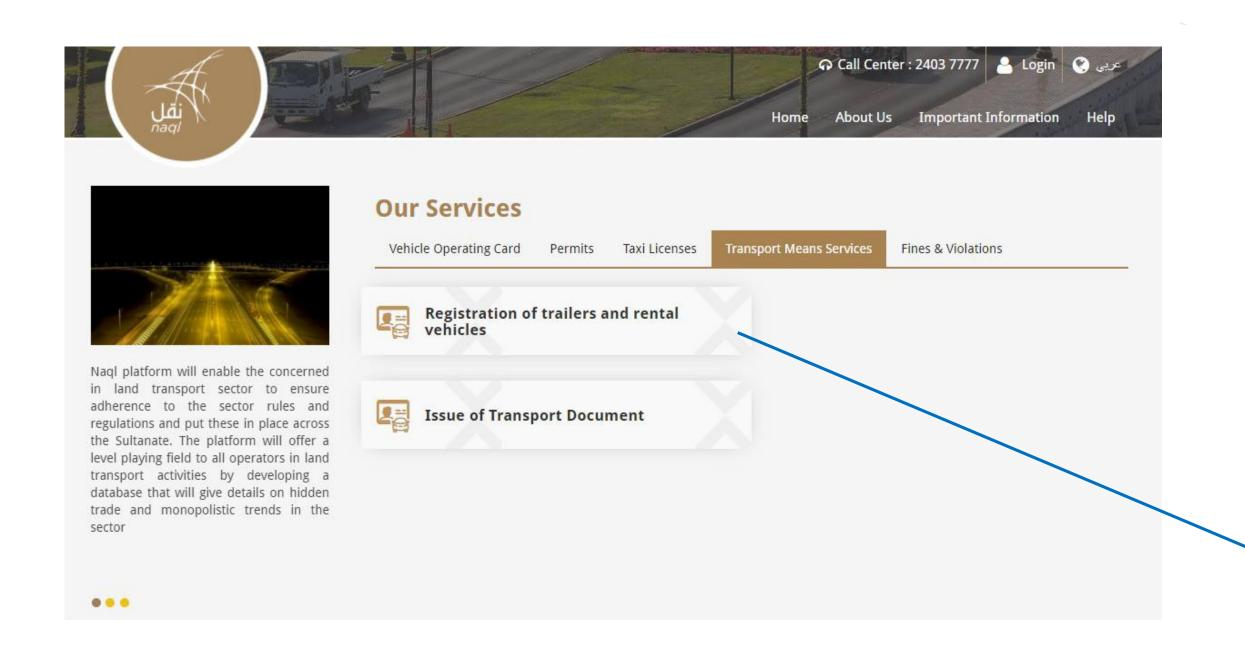


Registration of Trailers & Rental Vehicles



- When registering trailers and rental vehicles, you must enter the login ID (Civil / CR number) if you are already registered in the platform.
- If you are a new user, you must click on the "New User" button

(1) Request for Registration of Trailers and Rental Vehicles



After logging into the system with your username and password, click here for a new request to register trailers and rental vehicles

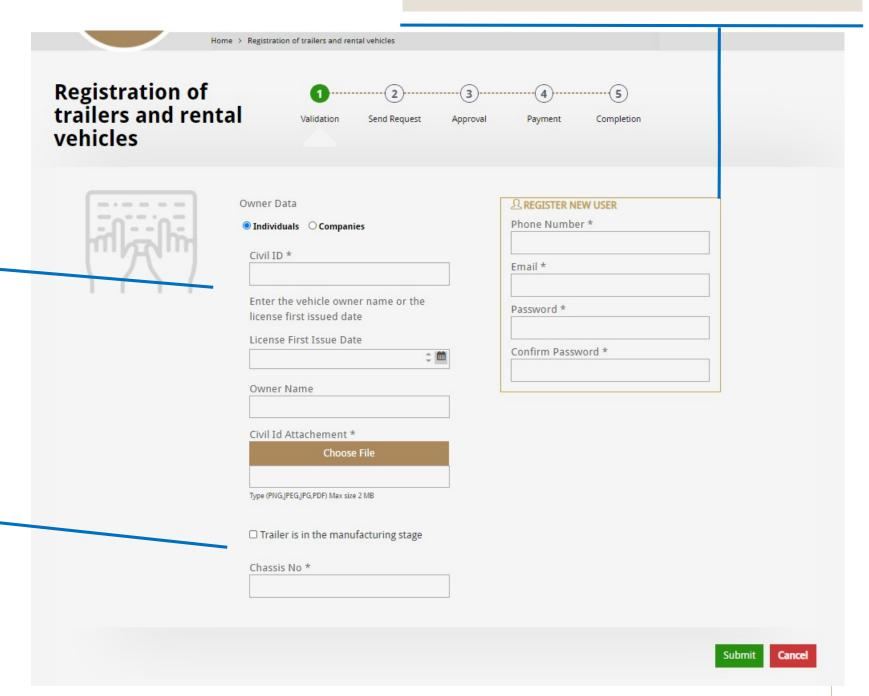
(2) Request for Registration of Trailers and Rental Vehicles (Individuals)

the user's personal information is entered in order to create a new account on the platform

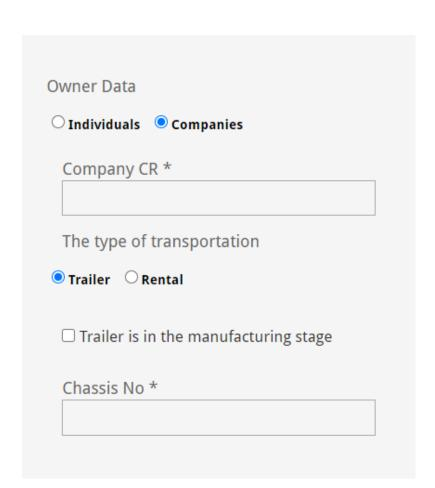
When entering owner's information, you must:

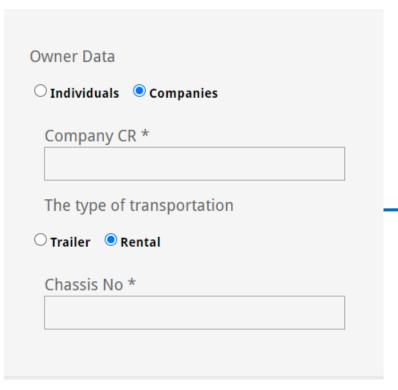
- Enter the civil ID number
- Enter the vehicle owner's name or the license first issued date
- Attach a copy of the civil ID

When entering the vehicle information, the user must enter the chassis number, unless the trailer is in the manufacturing stage.



Request for Registration of Trailers and Rental Vehicles (Companies)

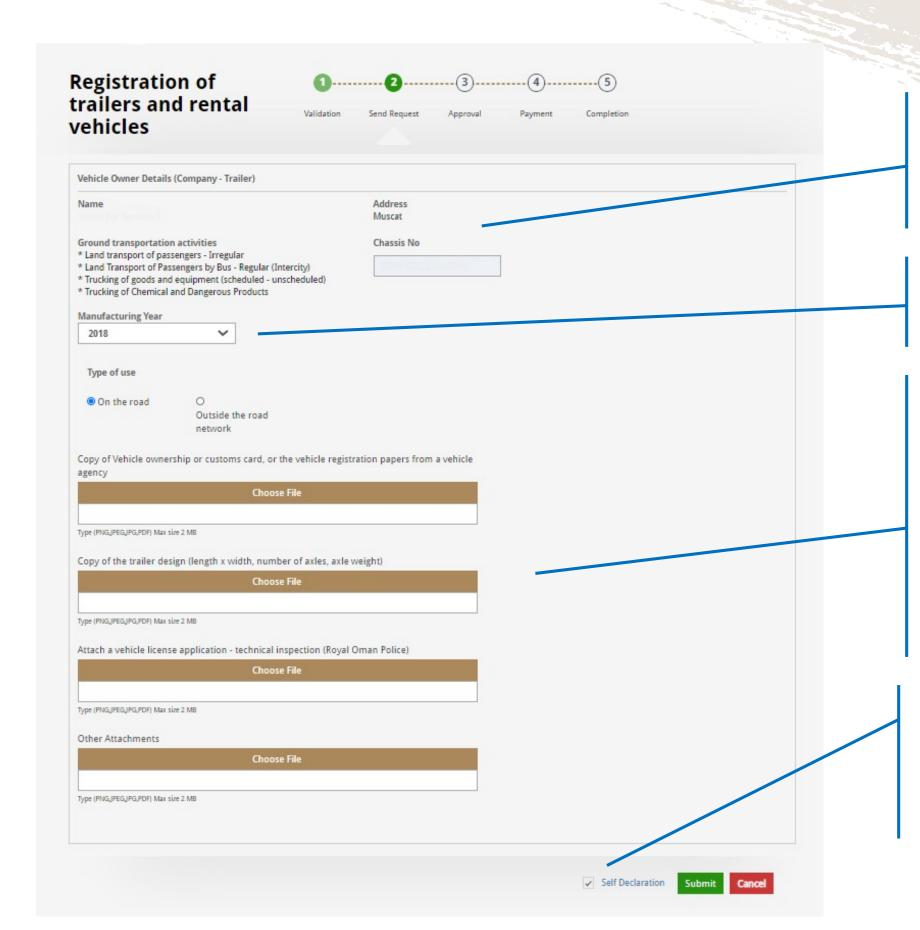




When entering the owner's information for companies, you must:

- Enter the company's CR number
- Choose the type of transportation
- enter the chassis number, unless the trailer is in the manufacturing stage.

(3) Request for Registration of Trailers and Rental Vehicles



After verification by the Ministry of Commerce and Industry and the Royal Oman Police, the data of the means of transport and the owner (individual or company) will appear

Choose the year of manufacture (This option does not appear if the vehicle is in the manufacturing stage)

The required attachments depend on:

- Type of use:
 - On the road
 - Outside the road network
- Transportation type:
 - Rental vehicles
 - Trailers

Before moving to the payment step, the user should first check the information in the shown screen.

To continue, click on "Submit" button after you have read and agreed to the "Self Declaration"

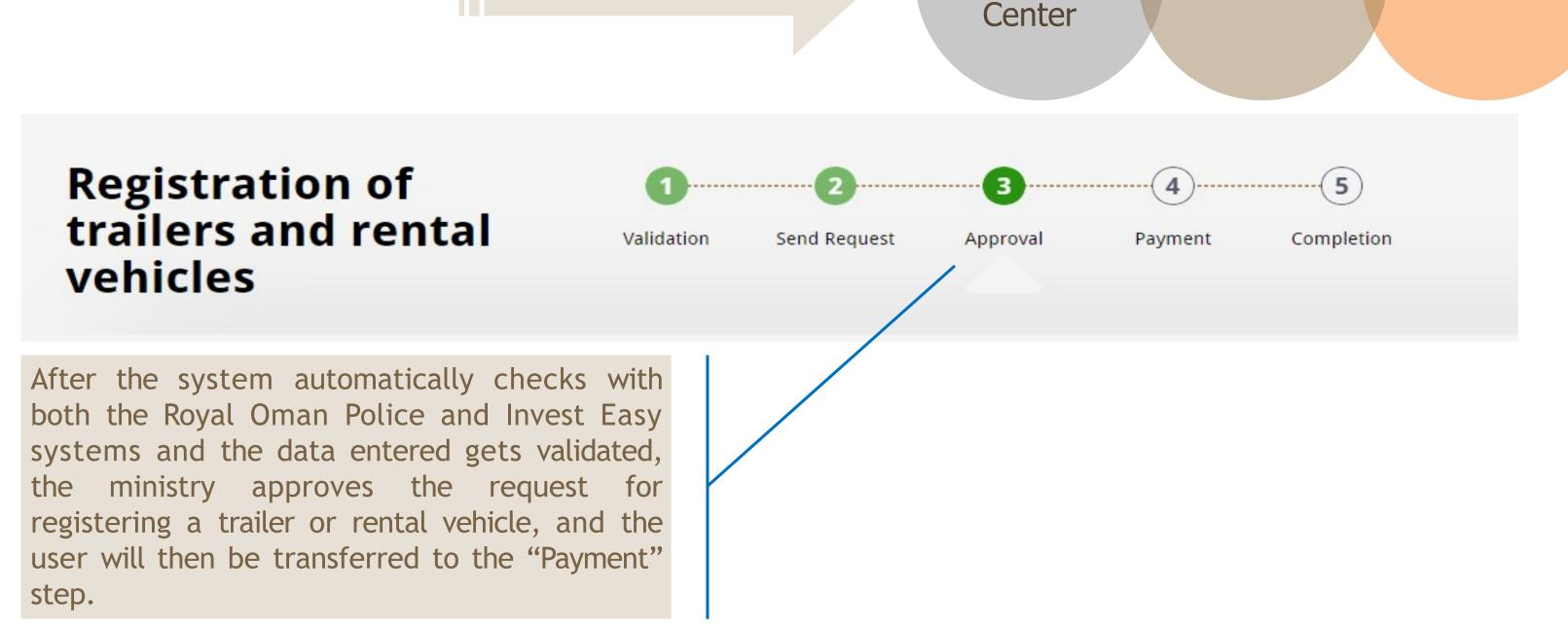
(4) Request for Registration of Trailers and Rental Vehicles

Platform

Notification

E-mail

Users will receive approval notifications through



SMS

(5) Request for Registration of Trailers and Rental Vehicles



To pay for the registration of trailer or rental vehicle, the "Payment gateway" screen will appear to the user and it is required to enter his credit card details, and an OTP number will be sent to his mobile device. The user must type the OTP code sent to him in the payment gateway screen and press the "Proceed" button

(6) Request for Registration of Trailers and Rental Vehicles

Sultanate of Oman

Ministry of Transport, Communications & Information Technology



وزارة النقل والاتصالات وتقنية

Land Transport Department

دانسرة النقل البسرى





مقطورة	نوع الوسيلة
7777767	السجل التجارى
D08539AA49000001	رقم القاعدة (الشاصي)
مقطورة - شبكة الطرق	الاستخدام

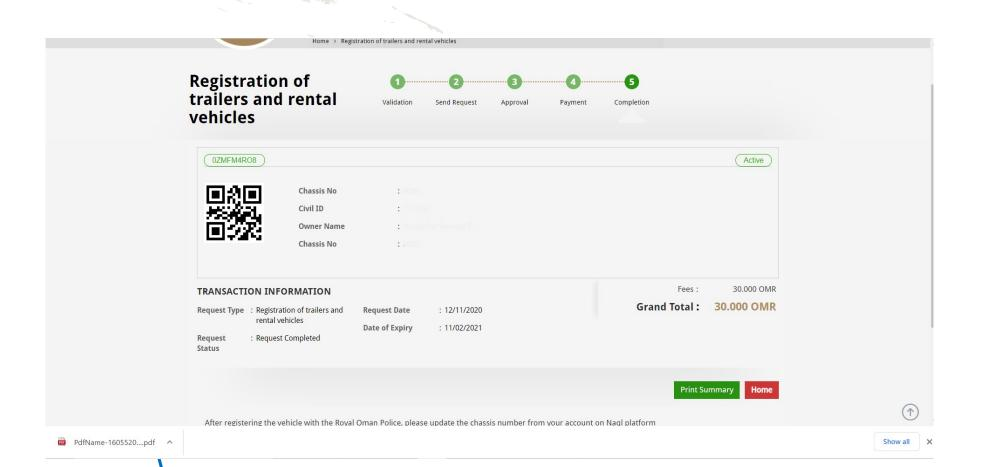
للإستعمال الرسمي	
80AWMOCM7	رقم الموافقة
08/11/2020	تاريخ الإصدار

- ضرورة استخراج بطاقة تشغيل للمركبة من منصة نقل بعد استكمال إجراءات التسجيل في شرطة عمان السلطانية.
- في حال أن هذه آلمو افقة ممنوحة لوسيلة نقل خار ج شبكة الطرق يجب عدم تسيير ها محملة في الطرق الاسفلتية.

مركز الاتصالات: 24037777

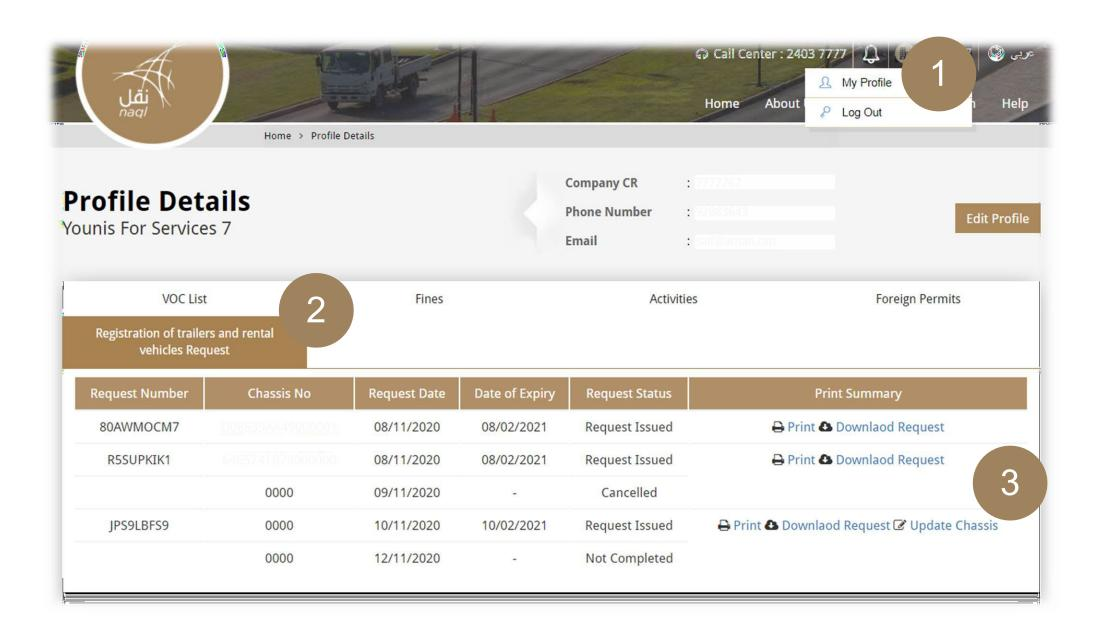


دانرة النقل البرى: 24221853 / 24221853 / 24221841



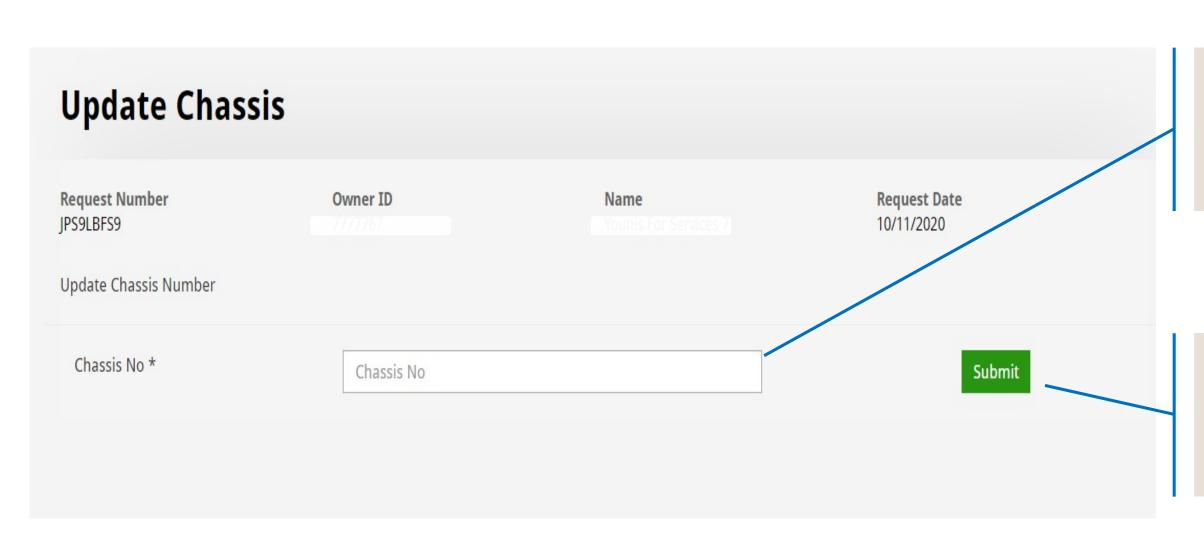
can download/print user approved request when the process is complete

Update Chassis



To enter the chassis number after obtaining the approval for the trailer that was under manufacturing, and without paying any additional fees, the vehicle owner must: 1 Login and click on "My Profile" 2Click on the registration of trailers and rental vehicles request tab 3 Click on 'update chassis"

Update Chassis



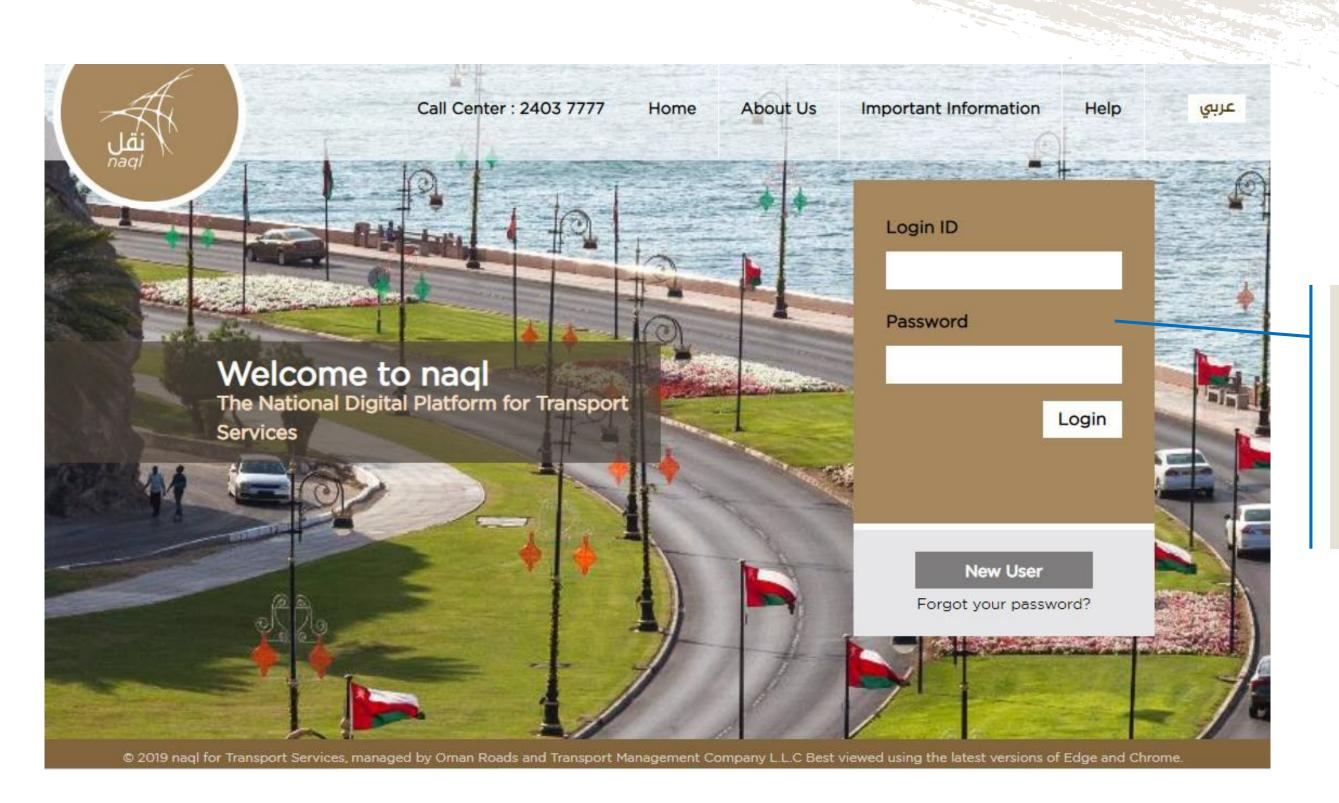
The trailer owner or the company must enter the chassis number

Submit the updated data in order to update the application

Transport Mean Services

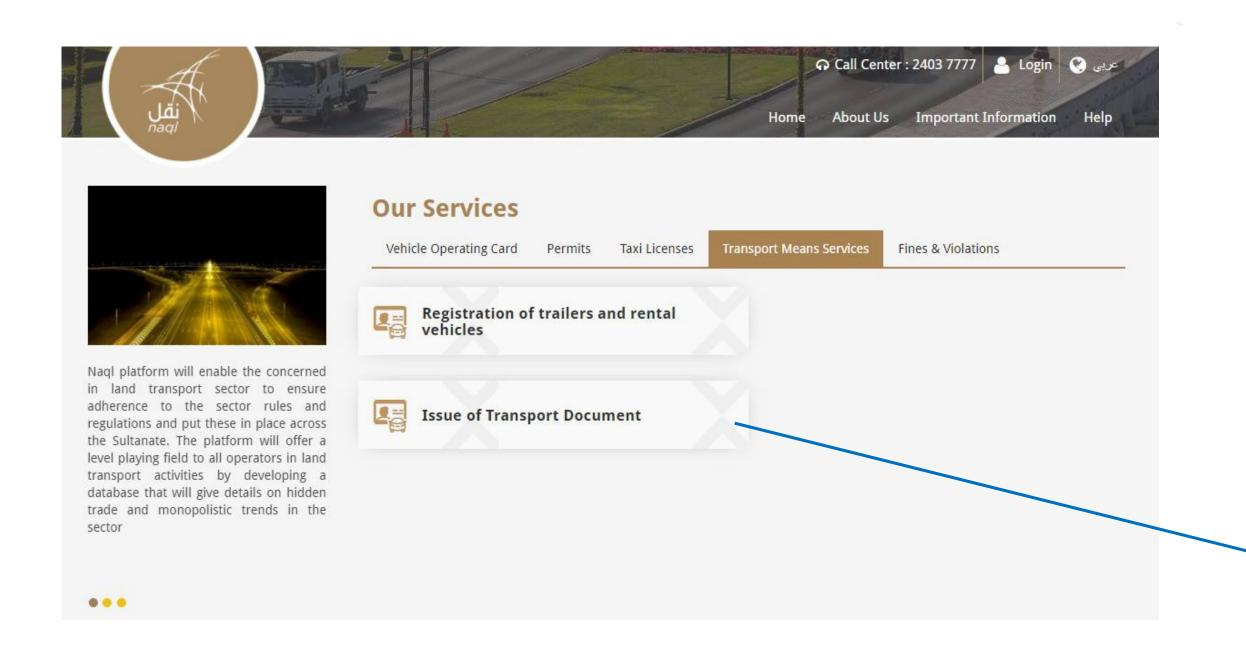
■ Issue of Transport Document

Issue of Transport Document



- When issuing a transport document, you must enter the login ID (Civil / CR number) if you are already registered in the platform.
- If you are a new user, you must click on the "New User" button

(1) Issue of Transport Document



After logging into the system with your username and password, click here for a new request to issue a Transport Document.

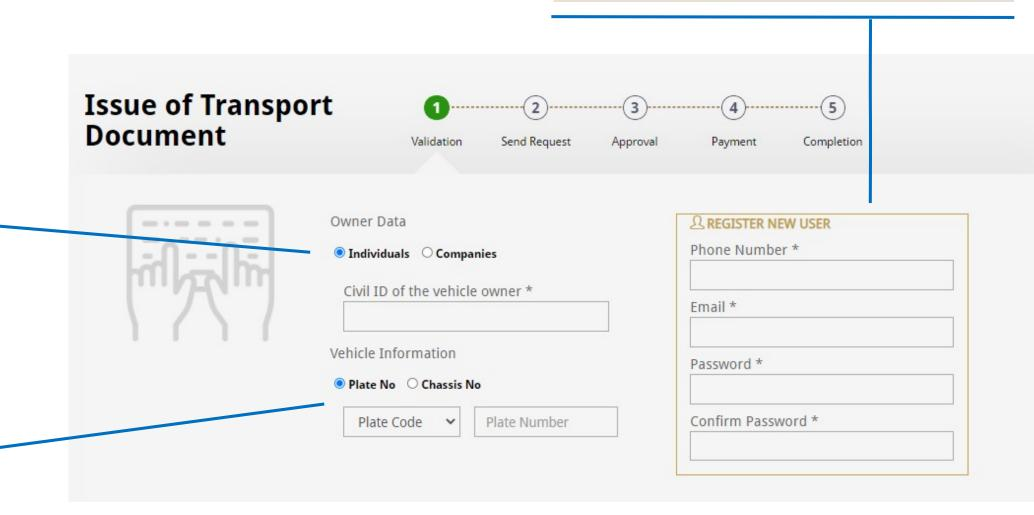
(2) Issue of Transport Document

Here, the user's personal information is entered in order to create a new account on the platform

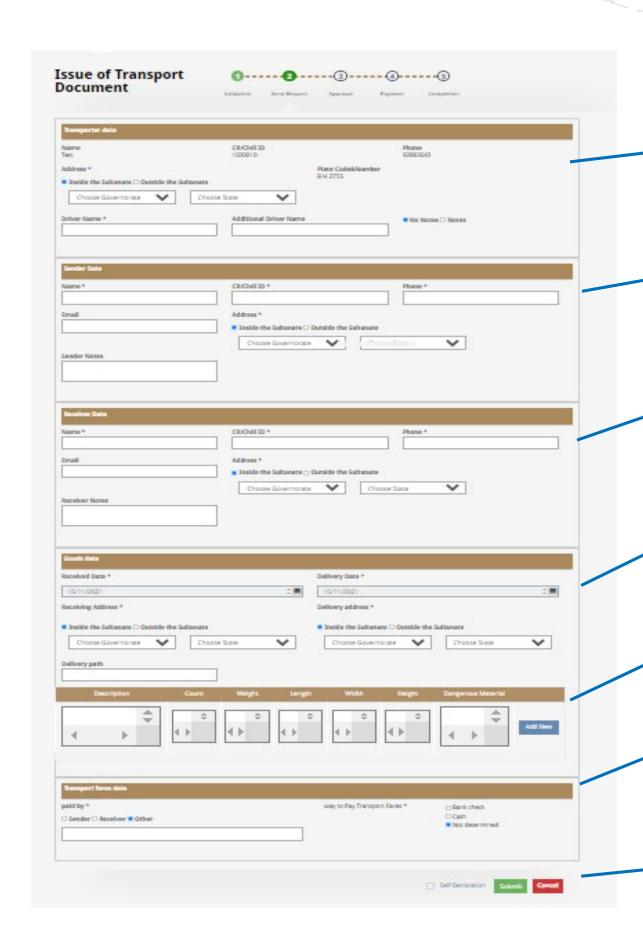
When entering owner's information, you must:

- Enter the civil ID number
 When entering company's information, you
 must:
- Enter the company CR

When entering the vehicle information, the user must enter the chassis number or the plate and code number.



(3) Issue of Transport Document



The requester must enter the transporter data which includes name, CR/civil ID#, phone, address, plate and code number, and the driver's name.

Entering the sender's data: name, CR/civil ID#, phone, email, and address.

Entering the receiver's data: name, CR/civil ID#, phone, email, and address.

Entering the goods data: received date, delivery date, receiving address, and delivery address.

Entering the goods description: count, weight, length, width, height, and whether its dangerous material or not.

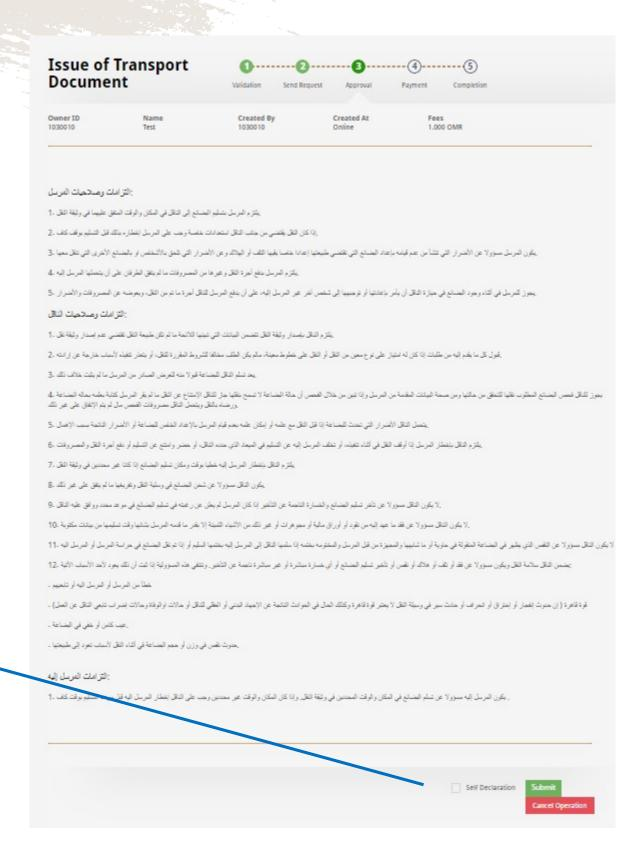
Entering transports fares data: paid by and method of payment

Before moving to the payment step, the user should first check the information in the shown screen.

To continue, click on "Submit" button after you have read and agreed to the "Self Declaration"

(4) Issue of Transport Document

After the system automatically checks with both the Royal Oman Police and Invest Easy systems and the data entered gets validated, the application immediately gets approved, and the user will then be transferred to the 'Payment' step.



(5) Issue of Transport Document




To pay for the issuance of the transport document, the "Payment gateway" screen will appear to the user and it is required to enter his credit card details, and an OTP number will be sent to his mobile device. The user must type the OTP code sent to him in the payment gateway screen and press the "Proceed" button

(6) Issue of Transport Document

Sultanate of Oman

Ministry of Transport, Communications & Information Technology

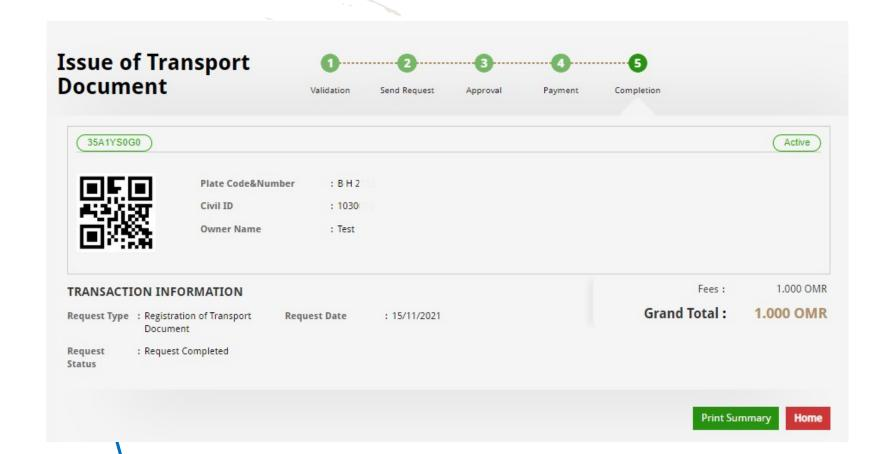






رقم الوثيقة / 35A1YS0G0

تاريخ ووقت الإصدار / 15/11/2021 PM 4:42



The user can download/print approved request when the process is complete

مركز الاتصالات: 24037777

(7) Issue of Transport Document





ســلــطــنــة عــمـــان وزارة النقل والاتصالات وتقنية المعلومات دائــرة النـقــل الـبــري

637725913084449773

35A1YS0G0 :

رقم الطلب

637725913084449773

رقم إذن الدفع

: تم الدفع

إذن الدفع

15/11/2021

التاريخ

رقم السجل : 1030010

تسجيل وثيقة النقل

نوع المعاملة

Test :

اسم المنشأة

15/11/2021 :

تاريخ احتساب الرسوم

المبلغ المستحق ر.ع	غرامات التاخير ر.ع	الرسوم ر.ع	رقم الحساب	الإجراء
1.000	0	1.000	35A1YS0G0	Issue of Transport Document

المبلغ الإجمالي 1.000 ر.ع

ملاحظات

في حالة العدول أو إلغاء الطلب بعد إتمام عملية دفع الرسوم، فلن يتم استرجاع مبلغ الرسوم

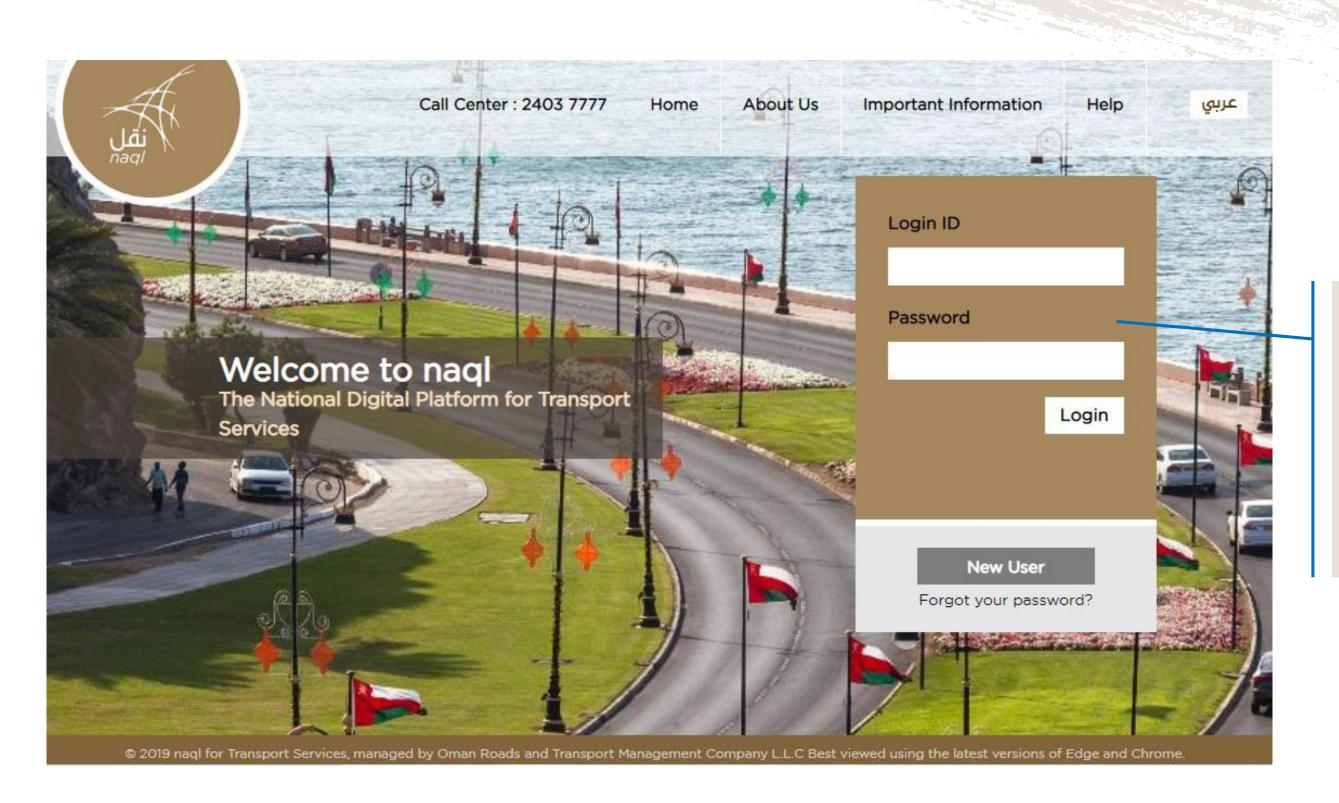
PRINT

User can now print the receipt

Registration of Smart Application License

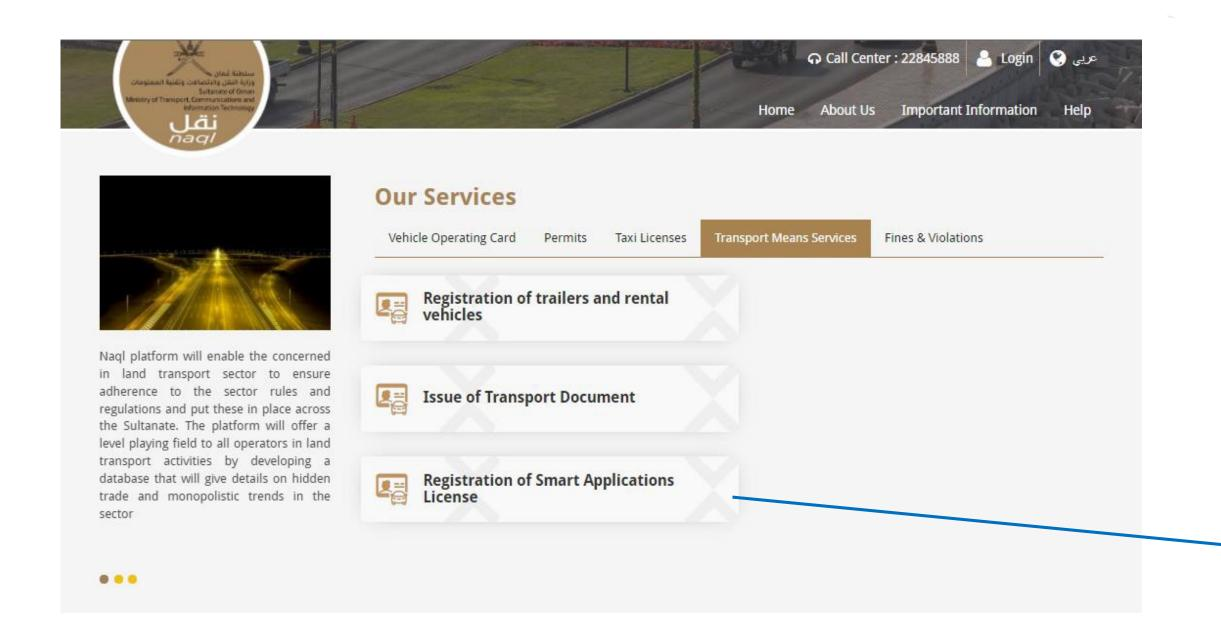
■ Transport Mean Services

Registration of Smart Application License



- When registering for the Smart Application License, you must enter the login ID (CR number) if you are already registered in the platform.
- If you are a new user, you must click on the "New User" button

(1) Registration of Smart Application License



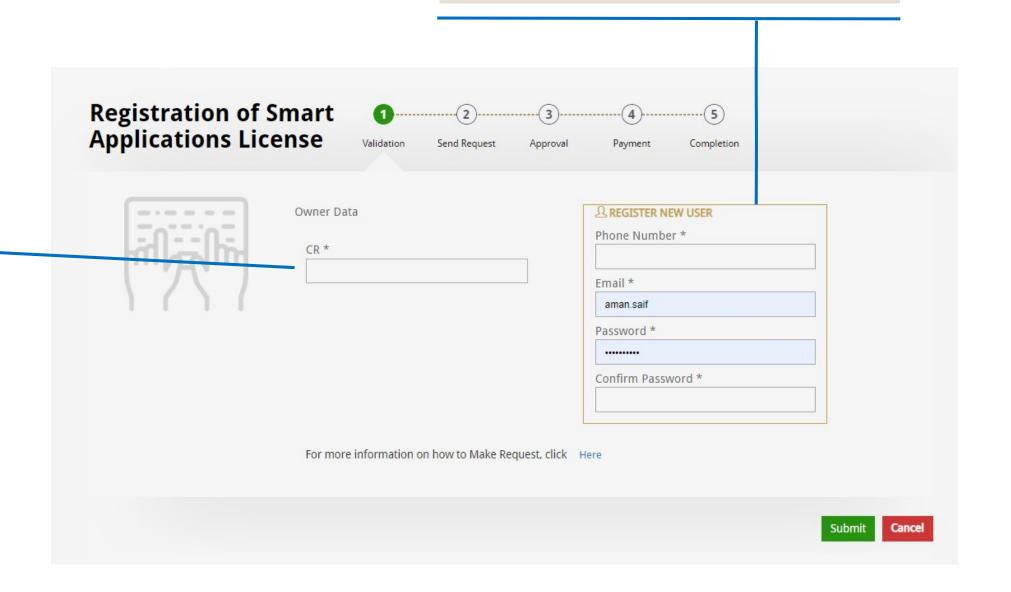
After logging into the system with your username and password, click here for a new request to register for a Smart application License.

(2) Registration of Smart Application License

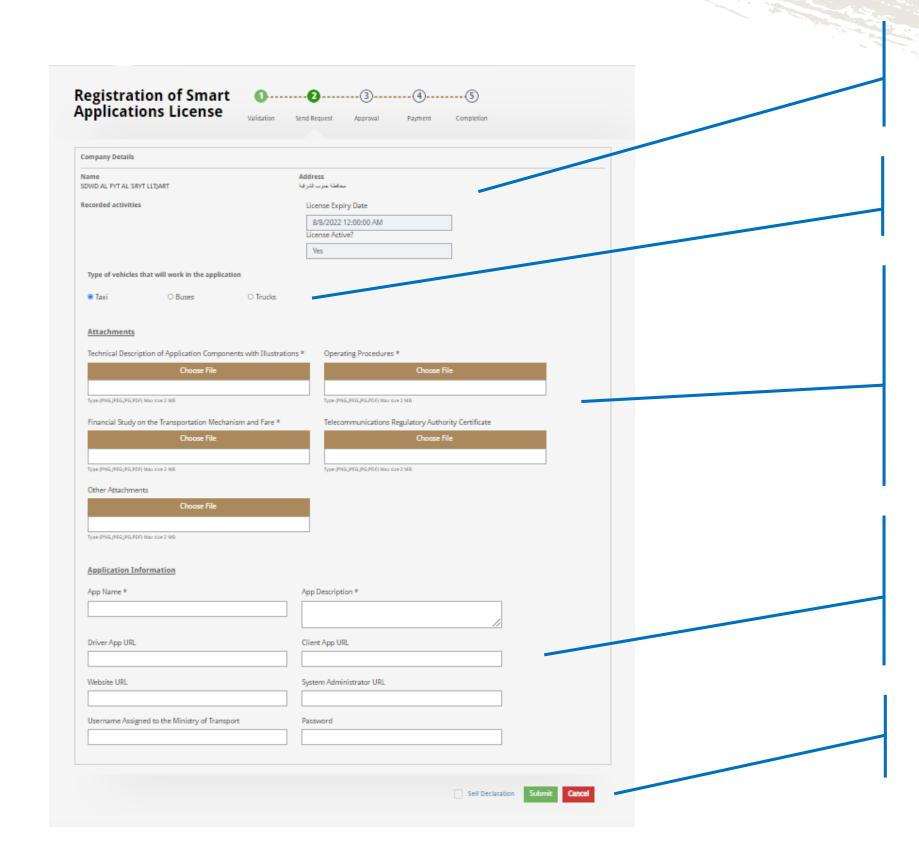
Here, the user's personal information is entered in order to create a new account on the platform

When entering the company's information, you must:

Enter the company CR



(3) Registration of Smart Application License



The requester's Company details will be shown on top which includes name, address, recorded activities, license expiry date, and license status (active or not).

The user must enter the type of vehicles that will work in the application (Taxi, Buses, or Trucks).

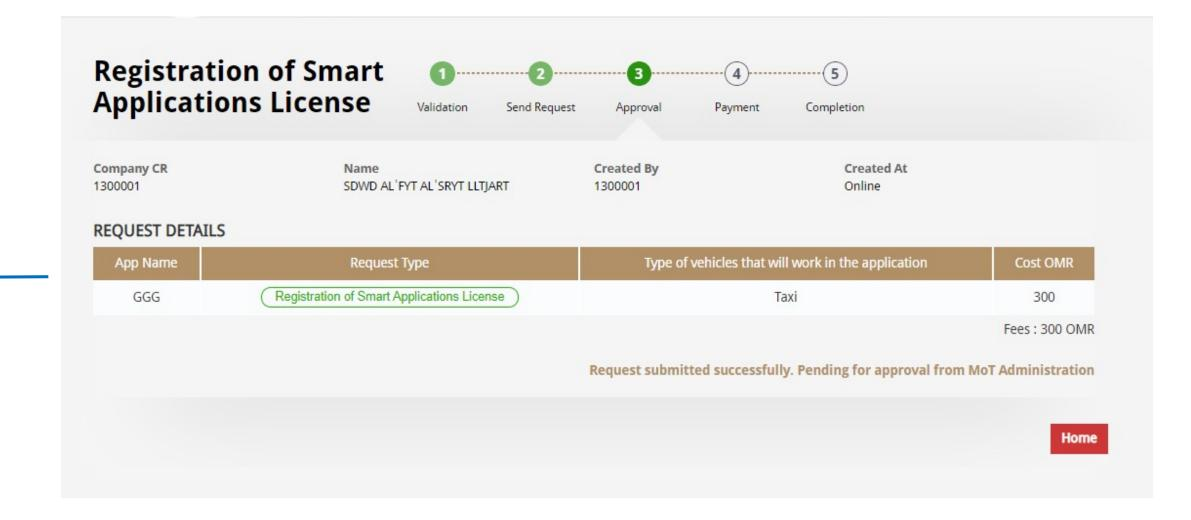
The user must attach some required documents such as the technical description of application components with illustrations, operating procedures, and the financial study on the transportation mechanism and fare. User can attach other optional documents such as the TRA certificate and other attachments.

The user must enter the application information: app name, app description, driver app URL, client app URL, website URL, system administrator URL, username assigned to MTCIT and password.

To continue, click on "Submit" button after you have read and agreed to the "Self Declaration"

(4) Registration of Smart Application License

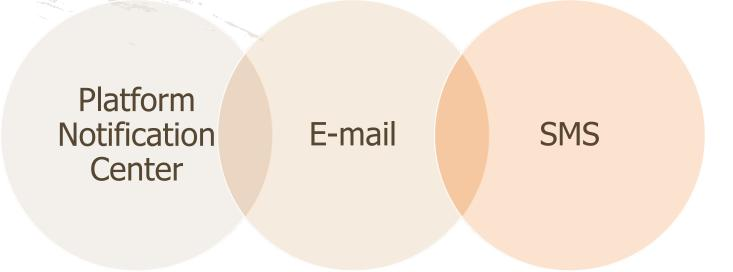
After the system automatically checks with both the Royal Oman Police and Invest Easy systems and the data entered gets validated, the ministry approves the request for registering of a Smart Application License, and the user will then be transferred to the 'Payment'step.

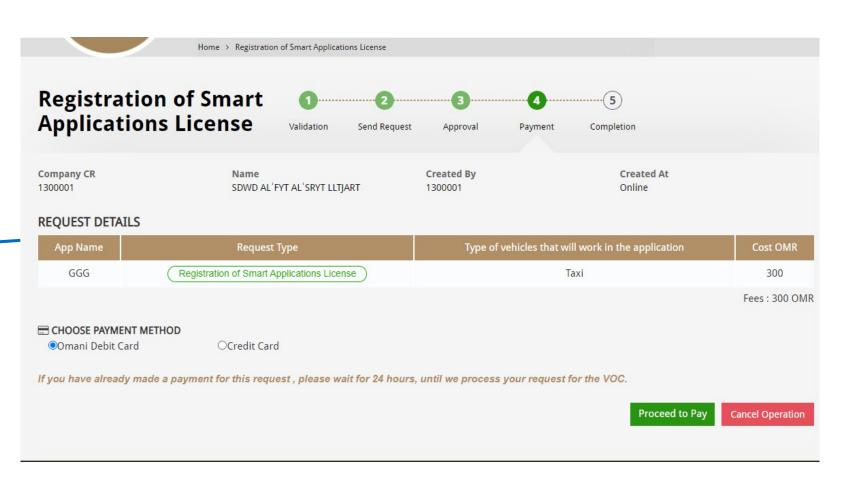


(5) Registration of Smart Application License

Users will receive approval notifications through

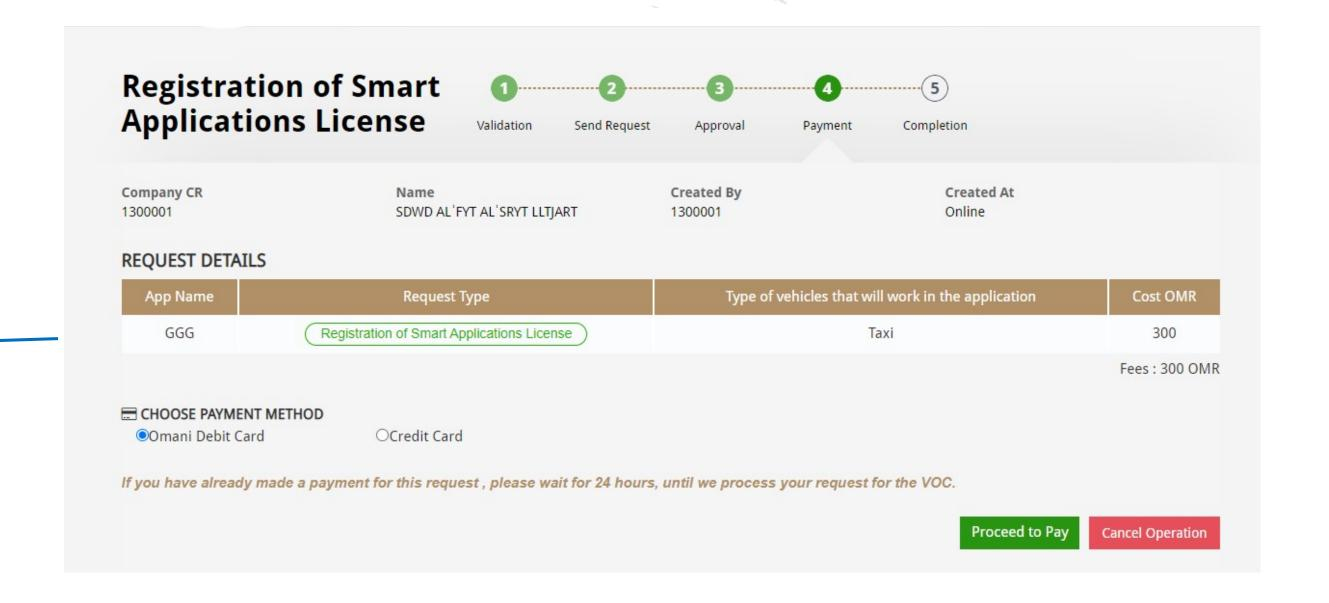
After the system automatically checks with Royal Oman Police system and the data entered gets validated, the ministry approves the request for Registration of Smart Application License and the user will then be transferred to the "Payment" step.





(5) Registration of Smart Application License

A fee for registration of Smart Application License must be paid for a license to be issued for the company.



(6) Registration of Smart Application License



pay for the registration of Smart Application License, the "Payment gateway" screen will appear to the user and it is required to enter his credit card details, and an OTP number will be sent to his mobile device. The user must type the OTP code sent to him in the payment gateway screen and press the 'Proceed" button

(7) Registration of Smart Application License









الموافقة بتشغيل تطبيق ذكى لإدارة وسائل النقل البري





بيات مقدم الطلب والتطبيق				
اسم التطبيق	سدود العفية العصرية للتجارة			
رقم السجل التجاري	1300001			
اسم الشركة	GGG			
نوع النطبيق	الأجرة			
رقم الموافقة	P8OD5VAR5			
تاريخ الإصدار	16/01/2022			
تاريخ الإنتهاء	15/01/2023			

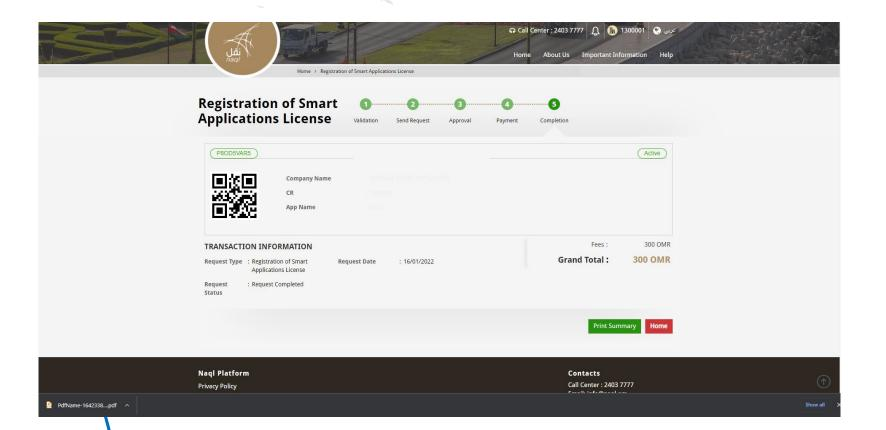
- تزويد الوزارة بحساب يسمح للمختصين بالدخول والإطلاع على كافة البيانات المتطقة بتشاط الشركة.
- المقاظ على سرية بوالمات إدارة وحركة المركبات والاحتفاظ بهذه البيانات مع إثاهة الاطلاع عليها للجهات المختصة عند الطلب.
- عدم تغيير الأنظمة المستخدمة في تقديم الخدمة أو مواقع حفظ بيالت إدارة وحركة المركبات إلا بعد الحصول على موافقة هذه الوزارة.

 - الالترام يقانون النقل اليرى واللانحة التنفيذية وبالقرار الوزاري رقم 114/2021.
 - . تجدد الموافقة سنويا من تاريخه.

مركز الاتصالات: 24037777



دانرة النقل البرى: 24221853 / 24221857 / 24221853



The user can download/print approved request when the process is complete.

(8) Registration of Smart Application License





ســلــطــنــة عــمـــان وزارة النقل والاتصالات وتقنية المعلومات دائــرة النــقــل الــبــرى

P8OD5VAR5:

رقم الطلب

637779493557789651

رقم إذن الدفع

: تم الدفع

إذن الدفع

16/01/2022 :

التاريخ

1300001 :

بة رقم السجل

: تسجيل ترخيص شركات التطبيقات الذكية

نوع المعاملة

: سدود العفية العصرية للتجارة

اسم المنشأة

16/01/2022 :

تاريخ احتساب الرسوم

المبلغ المستحق رع	غرامات التاخير ر.ع	الرسوم ر.ع	رقم الحساب	الإجراء
300	0	300	P8OD5VAR5	تسجيل ترخيص شركات التطبيقات الذكية

المبلغ الإجمالي 300 ر.ع

mH = 11.

في حالة العدول أو إلغاء الطلب بعد إتمام عملية دفع الرسوم، فلن يتم استرجاع مبلغ الرسوم

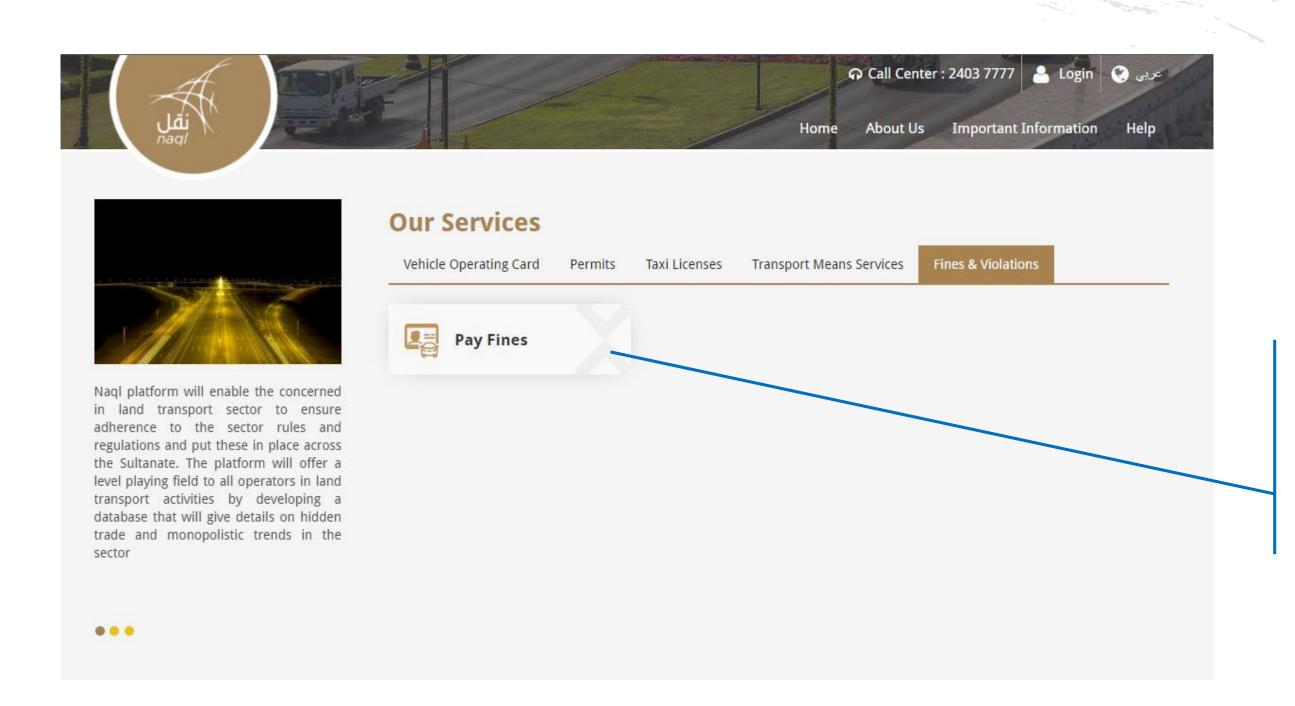
PRINT

User can now print the receipt

Fines & Violations

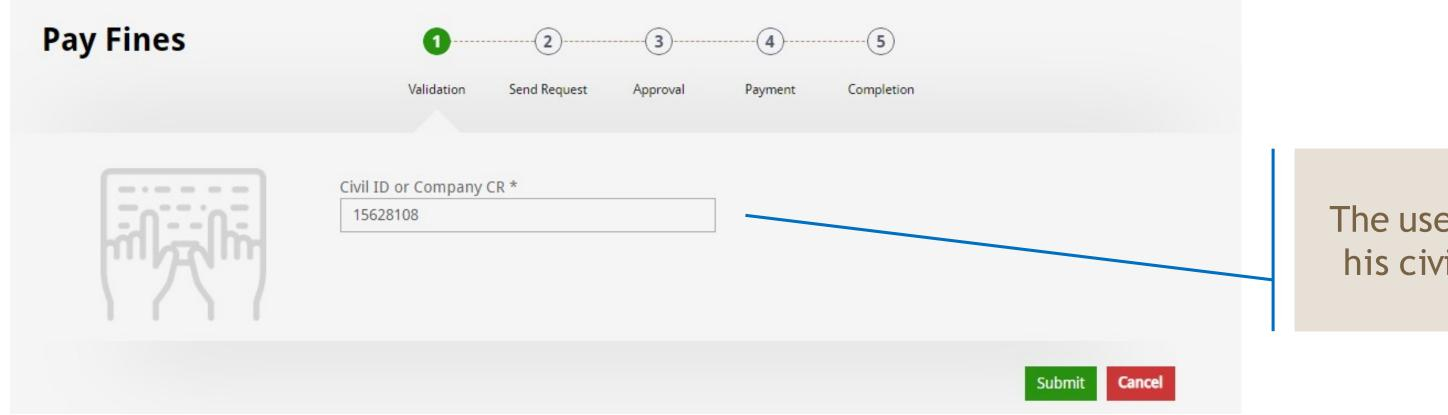
User can pay all fines and violations through the platform.

(1) Fines & Violations



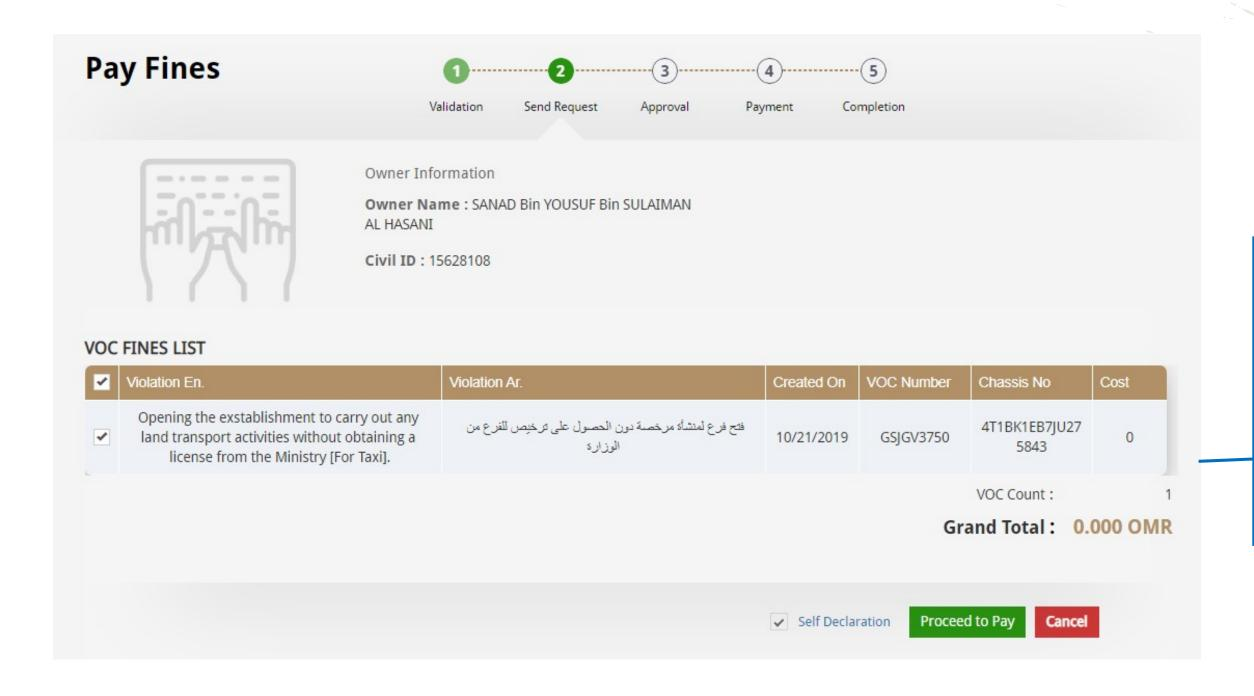
After logging in to the platform by your login ID and password, click here for Fines & Violations service

(2) Fines & Violations



The user should enter his civil /CR number

(3) Fines & Violations



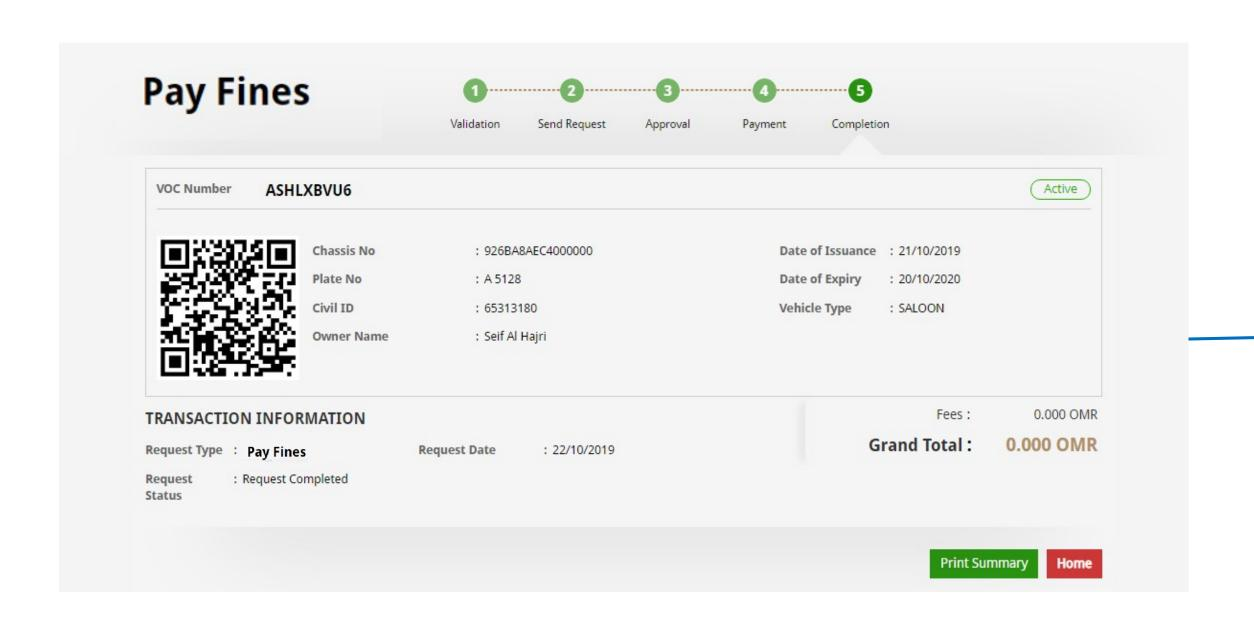
All fines and violations will appear to the user as it is shown. The type and amount of each violation and the grand total at the bottom of the screen

(4) Fines & Violations



To pay the fines and violations, the "Payment gateway" screen will appear to the user and it is required to enter his credit card details, and an OTP number will be sent to his mobile device. The user must type the OTP code sent to him in the payment gateway screen and press the "Proceed" button

(5) Fines & Violations



After payment, the process of paying the fines and violations is now completed, and the user can check the process summary on the shown screen.

(6) Fines & Violations



سلطنة عمان فَرْارَةِ النَقَــُــُانُ دائـرة النقل البـري

رقم إذن الدفع : رقم الطلب : وهم الطلب : 6W8H1C8E1

التاريخ : 22/10/2019 : تم الدفع

نوع المعاملة : تافلاخلماعد رقم السجل : 65313180

اسم المنشأة : سيف الهاجري

تاريخ احتساب الرسوم : 22/10/2019

المبلغ المستحق ر.ع	غرامات التاخير ر.ع	الرسوم ر.ع	رقم البطاقة	الإجراء
0.000	0.000	0.000	ASHLXBVU6	تافلاخلماعد

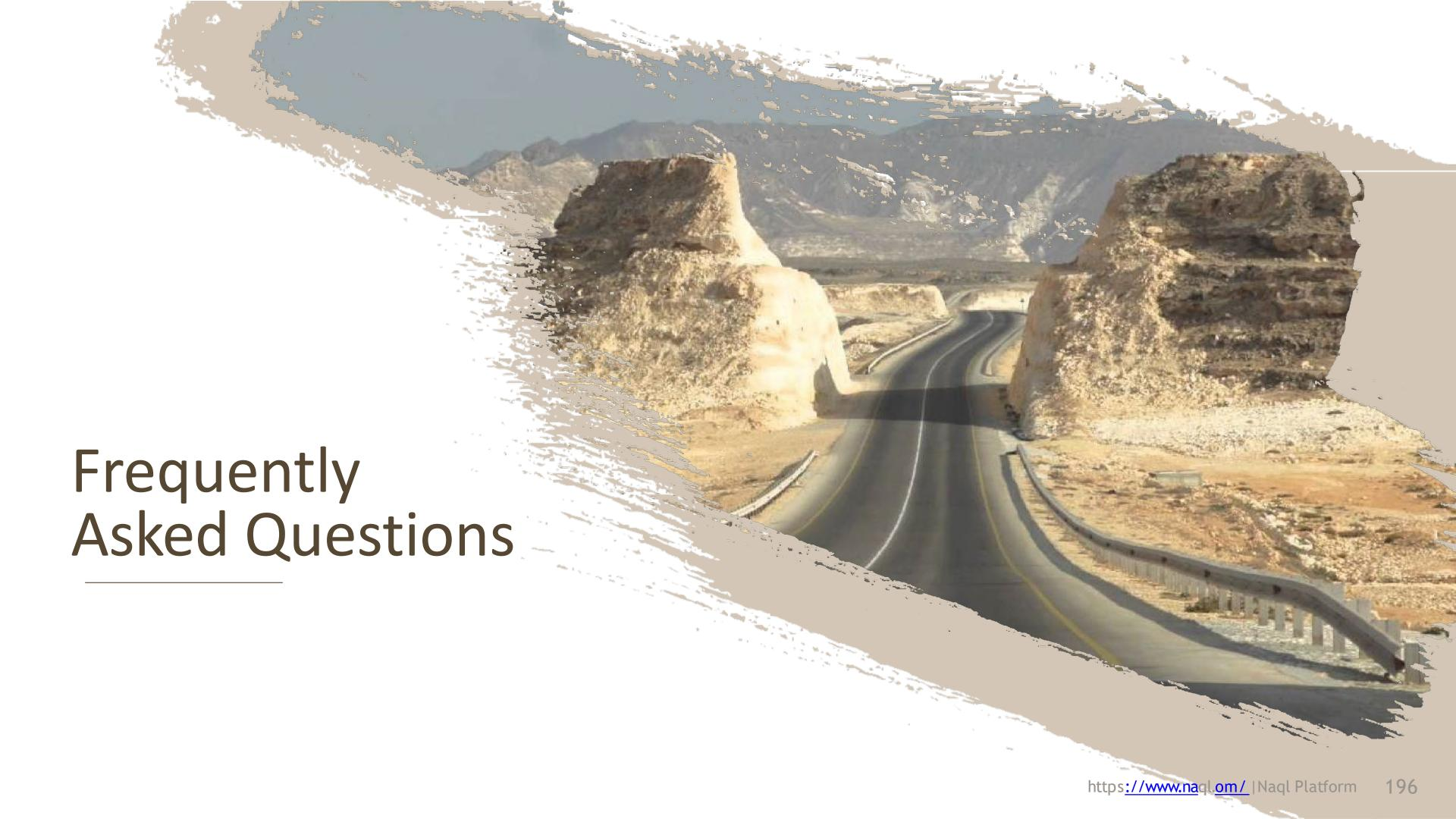
المبلغ الإجمالي 0.000 ر.ع

ملاحظات

في حالة ا<mark>ل</mark>عدول أو إلغاء الطلب بعد إتمام عملية دفع الرسوم، فلن يتم استرجاع مبلغ الرسوم

The user can also print the payment receipt

طباعة



1. What is Naql Platform?

It is a digital platform for the services of issuing VOCs, permits and licenses for all individuals and companies working in land transport activities, and it is one of the foundations of implementing the executive regulations of the new Land Transport Law to regulate the land transport sector in the Sultanate. To increase the efficiency of the platform, it has been linked to the systems of both Royal Oman Police and Invest Easy in the Ministry of Commerce and Industry to track and regulate the land transport details, drivers and the activities authorized for the companies

2. What are the objectives of Naql Platform?

- Issuance of Vehicle Operating Cards (VOCs) for land transport means
- Preparing a database for institutes, trucks, buses, taxis and land transport users working in this sector
- Fast provision of services for users, and transitioning to a digital system in the issuance of permits and licenses
- Following up on Land Transport Law compliance

3. What are the services of Naql Platform?

- Issuance, renewal, re-issuance, modifying, withdrawing, removing withdrawal, cancelling, removing suspension, and transferring of VOCs.
- Issuance of taxi license and registration of transport mean services.
- Issuance permits for foreign vehicles to transport cargo between two points in the Sultanate or to extend their stay for more than seven days.
- Issuance of exceptional cargo transport permits.
- Fines payment.

4. Does Naql Platform issue licenses for land transport activities?

No, Naql Platform is not responsible for this kind of licenses, they are issued through the Ministry.

5. Who are the users and beneficiaries of Naql Platform?

Individuals and companies who own land transport vehicles.

6. What is a Vehicle Operating Card (VOC)?

A card that contains all the details related to the vehicle including owner of vehicle, plate number, chassis number and the activity authorized for that specific vehicle. From December 1st, 2019, the VOC will be implemented and all commercial vehicle owners, whether individuals or companies, will be required to obtain a VOC from Nagl platform.

7. Whom are the providers for Naql Platform services?

Users can complete the procedures for obtaining Naql Platform services through three different channels:

- Naql Platform Website (www.naql.om)
- Sanad Offices
- Oman Post Offices

The beneficiary will have to pay an additional fee for obtaining the service from Sanad offices or from Oman Post offices. Service fees range from (1) one to (3.5) three and a half Rials.

8. What are the means of land transport for which a Vehicle Operating Card (VOC) should be issued?

Cargo Activities		
Chemical and hazardous materials transport trucks		
Oil and gas transportation trucks		
Ambulance Transport (Commercial Ambulance)		
Vehicles for transporting and selling of water resources		
Trucking of waste		
Trucking of goods and equipment (Scheduled - non-scheduled)		
Sewage transportation tankers		
Vehicles for goods transportation (Rented with or without driver)		
Vehicles for towing vehicles		
Vehicles for transporting and selling of drinkable and non-drinkable water		
Vehicles for transporting and shipping of vehicles		
Trucking of scrap		
Trucking of cooking gas cylinders		

Passenger Transport Activities		
Taxis		
Scheduled transportation of passengers by bus (Tourism Transportation)		
Scheduled transportation of passengers by bus (International)		
Scheduled transportation of passengers by bus (intercity)		
Scheduled transportation of passengers by bus (within cities)		
Unscheduled transportation of passengers		
Rental of transportation means without driver		
Students' transportation (Schools – Colleges – Universities)		
Transportation of pilgrims and Umra pilgrims		
Guided transportation means using smart applications		



9. Which search engine should I use to login to Naql Platform?

Users should use "Chrome".

10. How service fees are paid?

Payment is made electronically through the electronic payment gateway by entering the user's credit card details.

11. Why the payment transaction may be declined?

Online payment may be declined for three reasons:

- Credit card information was entered incorrectly
- Rejected by the customer's bank for security reasons
- Due to lack of funds

12. What are the services that need the Ministry's approval?

The beneficiary will have to wait for the approval of the Ministry through a text message to his mobile phone notifying him of the approval or rejection with the reasons of rejection, or the need to amend the data included in the application. The beneficiary will then have to login again to Naql Platform to pay the service fees after approval, and obtain the permit, license or the VOC after suspension removal:

- Request to register and transfer of taxi plate number
- Issuance of exceptional cargo transport permits
- Foreign vehicle permits
- VOC suspension removal and other VOC services
- Registration of trailers and rental vehicles.



13. How many days would the Ministry require to review or approve a service application?

The Ministry would need from one to two working days to review or approve a service application.

14. Where can I find my VOC?

After logging in to the platform, the summary of the registered VOCs can be found on the user's profile.

15. What are the services that does not need the Ministry's approval?

The platform's system will verify the user's entered information automatically and proceed with the requested services:

- Issue new VOC
- Renew VOC
- Re-issue VOC card
- Modify VOC
- Withdraw VOC
- Remove withdrawal
- Cancel VOC
- Transfer Ownership
- Issue of Transport Document
- Fines payment

• 16. What is Exceptional Cargo Transport Permit?

A temporary permit to allow heavy vehicles to transport exceptional loads after confirming vehicle readiness and axial dimensions, type of goods transported, and the route used to transport the goods, the application is verified by the Ministry of Commerce and the Royal Oman Police.

17. What are Taxi License issuance?

A license issued by the Ministry of Transport through the request to register taxi plate number to practice the taxi activity. Individuals can obtain an activity license from Naql platform, and the license is issued only after verifying the application.

18. What can I access through my profile?

Users can access the following:

- All personal and contact information
- Summary of all registered VOCs
- Reset password

19. Why cannot I access my profile?

Reasons users cannot access their profiles:

- Incorrect login ID or password
- Forgetting password
- Internet connection issues

20. Why do I need a VOC?

According to provision (8) of the Executive Regulation of Land Transport Law, the licensee may not operate any means of land transport unless he has VOC card from the Ministry.

21. Why cannot I issue a new VOC?

- If the user has previously issued a VOC for another vehicle for the same activity and does not have a CR.
- If the user did not cancel a VOC for an old vehicle for the same activity.

22. When can I re-issue a VOC card?

Re-issuance of VOC can be done incase of losing or misplacing the current VOC.

23. Why cannot I re-issue a VOC card?

Re-issuance of VOC cannot be done incase the card is invalid, canceled or inactive.

24. Why do I have to renew my VOC?

- A VOC must be renewed yearly
- Using the vehicle for commercial purposes without having a valid and active VOC will result in potential fines for the owner and / or operator of the vehicle.

25. Why cannot I renew my VOC?

- Any suspension or violation recorded on the vehicle will prevent the VOC card from being renewed.
- Requesting the renewal service before one-month prior to the expiration date.
- If the card is invalid or inactive, renewal cannot be done unless changing the card's status (if it is withdrawn, the withdrawal should be removed, and if it is suspended by the Ministry, the suspension should also be removed)

26. When do I modify my VOC?

This service can be used when the individual/institute wishes to change the type of activity, or plate number if the new plate number is registered with Royal Oman Police.

27. Why cannot I modify my VOC?

- Any suspension or violation recorded on the vehicle will prevent the VOC card from being modified.
- If the card is invalid or inactive, modification cannot be done unless changing the card's status (if it is withdrawn, the withdrawal should be removed, and if it is suspended by the Ministry, the suspension should also be removed)

28. When can I withdraw the VOC?

A temporary suspension in order to prevent the vehicle form any illegal use.

29. Why cannot I withdraw the VOC?

- Any suspension or violation recorded on the vehicle will prevent the VOC card from being withdrawn.
- If the card is invalid or inactive, withdrawal cannot be done unless changing the card's status (if it is suspended by the Ministry, the suspension should be removed)

•

30. When can I remove the withdrawal off my VOC?

Removing withdrawal is used when the individual/institute wishes to resume the vehicle's commercial operation.

31. Why cannot I remove withdrawal off my VOC?

- Any suspension or violation recorded on the vehicle will prevent the user to remove the withdrawal off the VOC.
- If the card is on any other status other than (withdraw), removing the withdrawal off the VOC cannot be done.

32. When can I cancel my VOC?

Canceling the VOC is used when the vehicle is permanently converted from commercial to non-commercial use or the vehicle is unusable.

33. Why cannot I cancel my VOC?

- Any suspension or violation recorded on the vehicle will prevent the user from canceling the VOC.
- If the card status is not (active), canceling the VOC cannot be done.

34. Why do I have to remove the suspension off my VOC?

To resume the vehicle's commercial operation, the user must remove suspension after getting the Ministry's approval.

35. Can I remove the suspension off my VOC?

Yes, after checking with the Ministry and taking the required actions and amendments.

36. When can I transfer the VOC's ownership?

It is done when the user wishes to sell the vehicle. The ownership is then transferred to the new owner.

37. Why cannot I transfer the VOC's ownership?

If the process of selling the vehicle to the new owner is stopped or is not completed.

38. When it is required to use the exceptional cargo transport permit?

It is required to have the permit when the user wishes to transport an exceptional /exceptional load cargo from one place to another.

39. Why the exceptional cargo transport permit is not issued?

- The user will be informed with the reasons through SMS or the notification center on the platform.
- Any suspension or violation recorded on the vehicle will prevent the user from issuing the permit.
- Incase there is no VOC issued for the trailer/s

40. When is the foreign permit used?

Foreign vehicle permits are used to transport cargo between two points in the Sultanate or to extend their stay for more than seven days.

41. What are the documents that the applicant must attach in order to be granted a license to practice the taxi activity through a compound employment card?

- A salary certificate that does not exceed three months from the date of its issuance from the individual workplace for the workers in the government sector, or the registration statement from the Ministry of Social Development for the workers in the private sector, or status of a job seeker issued from the Ministry of Labour.
- A copy of a non-sentenced certificate from ROP.
- A copy of the contract with taxi services operator (MWASALAT or Marhaba), if the vehicle is not orange and white type of taxi.

42. How can I complete vehicle registration in the Royal Oman Police system?

After obtaining the Ministry's approval of the submitted application by receiving the approval notice via e-mail or text message, the applicant should proceed to Naql Platform and completes the payment process and hence obtain the electronic approval, after which the applicant can print the electronic approval and proceed to ROP to complete the vehicle registration procedures.

43. Can I re-submit the application after obtaining approval from the Ministry in the event of changing the vehicle that the applicant wants to use in the taxi activity?

Yes, you can, but within the validity period of the electronic approval granted to the applicant, which is three months.

44. What is the permitted age for practicing the taxi activity, which will be subject to the approval of the Ministry?

21 years old and not exceeding 60 years, and there may be exceptions according to the approval of the Ministry and after studying the reasons for the exception

45. What is the validity period of the electronic approval obtained from the Ministry of Transport?

Three months.

46. What are the fees of the platform services?

Vehicle Operating Card Services	Fees (Omani Rial)
Issue New VOC	For Companies (30) – For Individuals (15)
Renew VOC	For Companies (30) – For Individuals (15)
Re-issue VOC	For Companies/Individuals (10)
Modify VOC	For Companies/Individuals (10)
Withdraw VOC	For Companies/Individuals (10)
Remove Withdrawal	For Companies/Individuals (10)
Cancel VOC	For Companies/Individuals (10)
Remove Suspension	For Companies/Individuals (10)
Transfer VOC Ownership	For Companies/Individuals (10)

Permits	Fees (Omani Rial)	
Exceptional Cargo Transport Permit	Per axial load (10)	
Foreign Permits to Stay for More than 7	For each additional day after seven days	
Days	(10)	
Foreign Permit To Transport Goods	(10) As a minimum	
Between Two Cities		

License	Fees (Omani Rial)	
Taxi License	Per person (25)	

Transport Mean Services	Fees (Omani Rial)	
Registration of Trailers	For Companies (30) – For Individuals	
	(15)	
Registration of rental vehicles	For Companies (30)	
Issue of Transport Document	For companies and individuals (1)	
Smart Application License	For Companies (300)	

47. What are the violations and administrative penalties for not having a valid Vehicle Operating Card?

- If there is a delay in the renewal of the Vehicle Operating Card after (30) days from the date of expiration, a fine of (5 OMR) is issued on each land transport mean for every month or part thereof.
- To operate a transport mean vehicle without having a Vehicle Operating Card issued by the Ministry, a fine of (30 OMR) is issued on each land transport mean and the penalty is doubled in case the violation is repeated.



The National Digital Platform for Transport Services in Oman